



Graphic design by Mercurio GP Srl



UnipolSai Assicurazioni Annual Report 2023

The official document containing the 2023 Financial Statements, accompanied by the Management Report, prepared according to the technical requirements of Regulation (EU) 815/2019 (European Single Electronic Reporting Format - ESEF) is available, in accordance with the law, on the Company's website (<u>www.unipolsai.com</u>).

This document in PDF format provides the text of the 2023 Financial Statements, accompanied by the Management Report, for ease of reading.

Translation from the Italian original solely for the convenience of international readers.



A STEP TOWARDS THE FUTURE ON EVERY NEW WAY

The 2023 Financial Statements illustrate and summarise the second year of the "Opening New Ways" Strategic Plan, the path that Unipol has under taken to innovatively and effectively develop its action in different ecosystems, consolidating insurance leadership and further strengthening its bancassurance business.

The Group, despite an overall scenario of enormous geopolitical and macroeconomic difficulty and in a national context characterised by several catastrophic events, has achieved its Plan objectives as a result of its positioning in terms of innovation with which it accompanies the lives of all its stakeholders.

The arrow we have chosen as the visual for our Strategic Plan and creatively expressed in these financial statements, represents our constant commitment to walk towards the future, to always live up to our own mission, because every step we take is also a step ahead for those who every day trust us with their life plans.



CONTENTS

Company bodies	9
Introduction	10
Macroeconomic background and market performance	10
Main regulatory developments	13
1. Management Report	19
Information on significant events	20
Insurance business highlights	28
Share performance	29
Shareholding structure	29
Operating performance	30
Non-Life insurance business	35
Life business and Pension Funds	42
Sales and settlement organisation	45
Reinsurance	48
Operations to combat fraud and claims management	49
Asset and financial management	51
Investments and cash and cash equivalents	51
Risk management policies (Art. 2428 of the Civil Code)	56
Treasury shares and shares of the holding company	57
Performance of Group companies	58
Transactions with Group companies and transactions with related parties	60
Transactions with Group companies (Art. 2497-bis of the Civil Code)	60
Transactions with related parties	62
Disclosure about Solvency II prudential supervision	69
Other Information	72
Human resource management and development	72
Research and development activities	74
Adoption of the cooperative compliance programme	74
IT services	74
Communications	75
Statement pursuant to Art. 2.6.2, paragraph 9 of the Regulation governing markets organised and managed by Borsa Italiana SpA	76
Report on corporate governance and ownership structures for 2023	76
Significant events after the reporting period	77
Business outlook	79

2. Financial Statements for the year 2023	81
Statement of financial position	84
Income statement	96
3. Notes to the Financial Statements	107
Foreword	108
Part A: Measurement criteria	110
Part B: Information on the Statement of Financial Position and Income Statement	122
Part C: Other Information	177
Statement summarising the key figures of the financial statements of Unipol Gruppo at 31 December 2022 and 31 December 2021	177
Consolidated Financial Statements	178
Information on public funds received	178
Fees for audit and non-audit services	179
Proposals to approve the financial statements, allocate the profit and the relative effects on shareholders' equity	180
4. Tables appended to the Notes to the Financial Statements	183
5. Additional tables appended to the Notes to the	
Financial Statements	259
Financial Statements Reclassified income statement	259 262
Reclassified income statement Statement of changes in shareholders' equity occurred during	262
Reclassified income statement Statement of changes in shareholders' equity occurred during the years ended 31 December 2023 and 31 December 2022 Analysis of the shareholders' equity pursuant to Art. 2427,	262 263
Reclassified income statement Statement of changes in shareholders' equity occurred during the years ended 31 December 2023 and 31 December 2022 Analysis of the shareholders' equity pursuant to Art. 2427, number 7 bis of the Civil Code	262 263 264
Reclassified income statement Statement of changes in shareholders' equity occurred during the years ended 31 December 2023 and 31 December 2022 Analysis of the shareholders' equity pursuant to Art. 2427, number 7 bis of the Civil Code Statement of cash flows at 31 December 2023	262 263 264 265
Reclassified income statement Statement of changes in shareholders' equity occurred during the years ended 31 December 2023 and 31 December 2022 Analysis of the shareholders' equity pursuant to Art. 2427, number 7 bis of the Civil Code Statement of cash flows at 31 December 2023 Statement summarising write-backs Statement of changes in property, plant and equipment and	262 263 264 265 266
Reclassified income statement Statement of changes in shareholders' equity occurred during the years ended 31 December 2023 and 31 December 2022 Analysis of the shareholders' equity pursuant to Art. 2427, number 7 bis of the Civil Code Statement of cash flows at 31 December 2023 Statement summarising write-backs Statement of changes in property, plant and equipment and intangible assets	262 263 264 265 266 267
Reclassified income statement Statement of changes in shareholders' equity occurred during the years ended 31 December 2023 and 31 December 2022 Analysis of the shareholders' equity pursuant to Art. 2427, number 7 bis of the Civil Code Statement of cash flows at 31 December 2023 Statement summarising write-backs Statement of changes in property, plant and equipment and intangible assets Subordinated Bonds	262 263 264 265 266 267 268

8. Independent Auditor's Report 309

Company bodies

BOARD OF DIRECTORS	CHAIRMAN	Carlo Cimbri				
	VICE CHAIRMAN	Fabio Cerchiai				
	CHIEF EXECUTIVE OFFICER	Matteo Laterza				
	DIRECTORS	Bernabò Bocca	Jean Francois Mossino			
		Stefano Caselli	Milo Pacchioni			
		Mara Anna Rita Caverni	Paolo Pietro Silvio Peveraro			
		Giusella Dolores Finocchiaro	Daniela Preite			
		Rossella Locatelli	Elisabetta Righini			
		Maria Paola Merloni	Antonio Rizzi			
	SECRETARY OF THE BOARD OF DIRECTORS	Alessandro Nerdi				
BOARD OF STATUTORY AUDITORS	CHAIRMAN	Cesare Conti				
	STATUTORY AUDITORS	Silvia Bocci				
		Angelo Mario Giudici				
	ALTERNATE AUDITORS	Sara Fornasiero				
		Luciana Ravicini				
		Roberto Tieghi				
MANAGER IN CHARGE OF FINANCIAL REPORTING		Luca Zaccherini				
INDEPENDENT AUDITORS		EY S.p.A.				

Introduction

Macroeconomic background and market performance

Macroeconomic background

In 2023, global GDP growth continued, estimated at +2.7%, despite slowing compared to +3.1% in 2022. The slower pace of global economic growth depends, firstly, on the restrictive monetary policies implemented by the main international central banks and, secondly, on economic growth rates in China which are still below the pre-pandemic average and in turn penalised the evolution of global trade.

In the United States, GDP increased by 2.5% in 2023 (+1.9% in 2022). GDP growth was mainly supported by the good performance of private consumption and public spending, which offset the reduction in private investments, in turn penalised by high interest rates. The trend in consumption was supported by the positive labour market results, with an unemployment rate remaining at very low values in 2023 (3.6% on average). Growth was also accompanied by a gradual reduction in the inflation rate, which on average stood at 4.2% compared to 8.0% in 2022.

In China, GDP rose by 5.2% (+3% in 2022) thanks to the recovery in domestic demand assisted by the end of the restrictive "Zero-Covid" policies of 2022. However, growth remains below the pre-pandemic average due to tensions in the real estate market and lower exports, not fully offset by the expansion in domestic demand. In this context, the average unemployment rate in 2023 was 5.2%, while the average inflation rate was 0.2%, with deflation on average in the last quarter. In 2023, China resumed growing more rapidly than emerging countries. The estimated growth in 2023 for the block of Emerging Countries as a whole is 4.2%.

In Japan, it is estimated that GDP will close 2023 with growth of 2% (+0.9% in 2022). Despite the slowdown in the third quarter (-0.7% compared to the previous quarter), Japanese growth was supported by the improvement in foreign trade, which offset a low growth in domestic demand. The labour market continued to record a low unemployment rate, averaging 2.6% per year, while the inflation rate rose to 3.3% compared to 2.5% in 2022.

In the Euro Area, GDP rose by 0.5% in 2023 (+3.4% in 2022). Growth was essentially stagnant throughout 2023 due to the effects of the ECB's restrictive monetary policy. In addition, the reduced demand for goods from China penalised economies more dependent on exports such as Germany, whose slowdown in turn negatively affected economic growth throughout the Euro Area. Despite the slowdown in economic growth, the unemployment rate fell slightly and on average was 6.5% in 2023 compared to 6.7% in 2022, while the inflation rate fell on average to 5.5% compared to 8.4% in 2022, with the December figure down further to 2.9%.

In 2023, Italian GDP increased by 0.7% (+3.9% in 2022). In particular, in the second quarter the GDP trend was negative (-0.3% compared to the first quarter) due to the decline in both final consumption and investments. The recovery in final domestic consumption led to a return to growth in the third quarter (+0.1% on the second quarter), while in the fourth quarter growth mainly benefited (+0.2% on the third quarter) from the improved net foreign component. The average annual inflation rate was 6% (8.7% in 2022). The labour market remains resilient with respect to the slowdown in growth, with the annual average unemployment rate down to 7.6% (+8.1% in 2022).

Financial markets

In 2023, the Fed raised the Fed funds rate by 100 basis points, also continuing the process of downsizing the portfolio of securities purchased during the various quantitative easing programmes.

Similarly, the ECB also maintained a restrictive monetary policy, increasing the two main monetary policy rates (refi and deposit rate) by 200 basis points. At the end of 2023, the deposit rate stood at 4% from 2% at the end of 2022 while the refi rate stood at 4.5% at the end of 2023, from 2.5% at the end of 2022. The ECB also continued its process of reducing the amount of securities purchased for monetary policy purposes.

Declining inflation rates and expectations of a less restrictive monetary policy by the Fed as well as the ECB led to a reduction in interest rates, particularly on long maturities.

The 3-month Euribor rate closed 2023 with an increase to 3.91%, up by around 177 basis points compared to figures at the end of 2022, while the 10-year Swap rate decreased during the same period by roughly 70 basis points, closing 2023 at 2.49%.

In Germany, the 10-year Bund closed 2023 at 2.03%, down by around 50 basis points on the values at the end of 2022, whilst in Italy the 10-year BTP closed 2023 at 3.68%, down 96 basis points. The 10-year spread between Italian and German rates was therefore 166 basis points at the end of 2023, down 46 basis points from its value at the end of 2022.

2023 ended favourably for international stock markets. In Europe, the Eurostoxx 50 index, which refers to the Euro Area indexes, showed an increase of 19.2% in 2023 compared to the end of 2022. The FTSE Mib index, referring to Italian listed companies, recorded an increase of 28% in the same period. The DAX index, referring to German listed companies, finally closed 2023 up 20.3% compared to December 2022.

In the United States, the S&P 500 index instead closed 2023 ahead by 24.2% compared to the values at the end of 2022. International stock markets also saw a sharp rise in 2023: the Nikkei stock index, referring to listed companies in Japan, closed 2023 with growth of 28.2% compared to December 2022, while the Morgan Stanley Emerging Markets index, referring to emerging markets, recorded a more limited increase in 2023 of 7.0%.

The narrowing of interest rate spreads between the United States and the Euro Area favoured the depreciation of 3% of the US dollar against the Euro, with the euro/dollar exchange rate closing 2023 at USD 1.10 to the Euro against USD 1.07 at the end of 2022.

Insurance Sector

At the end of the third quarter of 2023, final figures show premiums in the Italian and non-EU direct business insurance market as close to \notin 93.9bn, down 1% compared to the third quarter of 2022. In particular, total Non-Life premiums written increased by 6.6% compared to the same period of 2022 and therefore a year-end growth of approximately 7% is expected, for premium values in excess of \notin 38bn.

From the latest ANIA surveys for the third quarter of 2023 in the MV sector, the total premiums of the classes MV TPL, Marine Vessels TPL and Land Vehicle Hulls grew by 5.2% compared to the same period of the previous year, driven by the positive trend in premiums written for the MV TPL and Marine Vessels TPL component (+3.4%) and the Land Vehicle Hulls component (+11.1%). The increase in MV TPL premiums benefited from tariff increases, translating into an increase in the average premium, which stood at \in 357 in December 2023 compared to \in 336 in December 2022, in line with ISTAT surveys on list values (up by 4.3%). With regard to the Non-Life Non-MV business, at the end of September 2023 segment premiums reached \notin 14.9bn, up by 7.4% (Health +12.7%, Property +8.0% and General TPL +8.2%) compared to the same period of 2022.

With regard to distribution channels, the first nine months of 2023 showed a reduction in the share of the agency channel, confirming the trend already emerging early in the year, with premiums up by about 4.7% compared to the third quarter of 2022 and a total weight of approximately 83.3%. Direct channel premiums were also up (+4.0%), as were the broker and banking channels at 4.3% and 3.9%, respectively). In the Non-MV segment, the most significant increase in premiums was achieved by the broker channel (+13.5%), while the agency channel recorded an increase in premiums of 6.6%.

With regard to Italian and Non-EU direct Life business premiums, for 2023 Ania estimates total premiums of roughly \notin 91bn, down by around 4.0% compared to the end of 2022, due to the decline in Class III premiums (-31%) and partly offset by the Class I trend (+9%). Vice versa, premiums in Class VI are expected to increase (+21%), while Class V (-28%) and Class IV (-4.3%) are expected to see a decline.

The estimated breakdown of premiums across Life distribution channels at the end of 2023 should remain strongly biased towards the banking channel, with an estimated share of total premiums of 60.4%, while the share of the financial advisors channel and the Direct and broker channels declined to around 12.1% and 11.8%, respectively, in favour of the agents channel, which is expected to account for roughly 15.8% of premiums.

Pension funds

In 2023, on the basis of Assogestioni data, net deposits of assets under management (mutual funds, individual asset management, collective and individual pension plans) amounted to $-\notin 47.8$ bn, of which $-\notin 16$ bn referring to collective management (open and closed funds) and $-\notin 31.7$ bn in net deposits for portfolio management.

The management of pension assets, with net deposits of roughly \leq 4bn at 30 September 2023, was up sharply compared to the \leq 1.7bn of net deposits recorded in the same period of the previous year. Asset management referring to pension funds (pension funds and individual pension plans) therefore amounted to \leq 105.2bn at 30 September 2023, equal to 4.7% of total assets under management.

In 2023, existing positions with supplementary pension schemes, reported by Covip, increased by 410 thousand units compared to the end of 2022. The 4% increase recorded at the end of the year confirms the upward trend observed in recent periods. In December 2023, there were therefore 10.7m existing positions, of which 7.9m held by employees (73.6%).

In line with the sector trend, in December 2023 occupational funds recorded growth of 5.5% compared to December 2022, with 211k more positions, for a total of 4m positions at the end of the year, and contributions up by 7.7%. The main growth driver was linked to the contribution of contractual enrolments, particularly in the construction sector fund (for about 88k positions), where workers join through the payment of a modest contribution from the employer, and, in the public sector, the activation of automatic registration for new public employees (for approximately 16k positions). Market pension schemes were also up compared to the end of 2022, with an increase in existing positions of open funds (+5.9%) and "new" Personal Pension Funds (PiPs) (+2.2%) and an increase in contributions of 7.4% and 2.3%, respectively. The latest data available for pre-existing pension funds, updated as at September 2023, showed an increase in the number of positions of 1.2% compared to December 2022, corresponding to roughly 8k.

In December 2023, the resources allocated to supplementary pension benefits were up by 8.2% compared to December 2022, i.e. equal to approximately \in 223bn compared to \in 206bn recorded in December 2022, due to stock price increases linked to the performance of the financial markets and the overall increase in contributions. The recovery in share prices had a positive impact on the returns of all types of pension schemes with higher values for portfolios with more equity exposure. The net return over a 10-year horizon was 2.4% for occupational funds, 2.5% for open funds, 2.7% for "new" unit-linked PiPs and 1.8% as regards the segregated fund component of "new" PiPs. All returns with a 10-year horizon were in line with or slightly higher than the revaluation threshold of post-employment benefits, equal to approximately 2.4%.

Real Estate market

In 2023, the residential real estate market continued to show solid demand. Nevertheless, according to the Real Estate Market Observatory of the Revenue Agency, in 2023 house sales fell by a total of 9.2% compared to 2022, due to the reshaping of state incentives for renovations and repeal of the option to sell tax credits related to works that began after 31 March 2023, in addition to the restriction of offer conditions on mortgages.

In 2023, on average for the 13 major cities, house prices recorded growth of 1.5%, although the property devaluation phase in real terms continued (net of inflation, prices were down by around 4%). The decline in sales and the reduced availability of household spending is holding back price growth. Amongst the large cities, Bari (-1.5%), Venice (-1.4%) and Catania (-0.4%) still showed a drop in prices, while the strongest growth continued to be recorded in Milan (+3.4%). On the other hand, demand for leases remained high, with an average increase in rents of 3.3%, and spread across all cities (between +1.2% in Naples and +6.9% in Bologna). In terms of returns, in 2023 the residential market had an average cap rate of 5.26%, up from 5.16% in 2022, and a total return of 6.7%.

In 2023, sales in the non-residential sector also recorded a decrease, but to a lesser extent than the residential sector (-4.2%). In fact, in the face of a more marked deterioration in the conditions of access to credit for businesses than for households, the sharp increase in public investments in the NRRP continues to support private non-residential investment. The decline was greater in the production sector (-10.5%), followed by offices (-3.5%), which were affected by the sharp drop in corporate investments, and stores (-2.2%), which in the first half of the year benefited from the period of expansion of tourist services.

The decline in sales of non-residential properties had more marked effects on store and office price trends than those observed for homes. Indeed, on average in the 13 major cities store prices increased by 1.0% and office prices by 0.2%. Moreover, the growth in rents was still modest, but for offices (+0.9%) it was higher than that of prices, leading to a rise in yields (with cap rates at 5.2% and a total return of 5.4%), while for stores it was lower than prices (+0.8%) leading to a fall in yields (cap rates at 7.3% and total returns at 8.3%).

Main regulatory developments

In 2023, the reference regulatory framework for the sectors in which the Company carries on business saw numerous innovations.

Relevant regulations for the insurance sector

Provisions of particular importance to the insurance sector are contained in Law no. 213/2023 (Budget Law), which envisages the establishment of a Life insurance Guarantee Fund (the "Fund"). The Fund represents an association between insurance companies and intermediaries with the task of intervening to protect those entitled to insurance benefits (up to ≤ 100 k each) against member companies subject to compulsory liquidation. When fully operational, the Fund will have a financial endowment of at least 0.4% of the total Life business technical provisions (approximately ≤ 3 bn). This level of financial endowment will have to be reached gradually, by the end of 2035. The percentage contributions to the Fund by the insurance companies will be calculated in proportion to the Life technical provisions and the contributions may take the form of irrevocable payment commitments, for an amount not exceeding 50% of the Fund's financial endowment (raised to 60% when fully operational). Establishment of the Fund represents a strong guarantee for policyholders and should limit the involvement of taxpayers to extreme cases through transfers of public resources in situations of Life insurance company insolvency. The contribution to be paid by the insurance companies will be due from 2024.

Another important change in the Budget Law consists in the introduction of the obligation for all companies, except agricultural companies, to take out an insurance policy against damage to property, plant and equipment (land and buildings, plant and machinery, industrial and commercial equipment) caused by catastrophic events, such as earthquakes, floods, landslides, inundations and overflows. A form of public-private partnership is also introduced in that SACE S.p.A. is authorised to grant coverage under market conditions of up to 50% of indemnities due from the companies in the event of catastrophic events envisaged in the contract. Against an increase in the frequency and severity of catastrophic events recorded in recent years, the new insurance obligation, which will have to be fulfilled by the end of 2024, represents a concrete initiative to increase the resilience of companies to catastrophic events and to fill the current protection gap, in particular affecting small businesses: only 15% of these companies (10-49 employees) have catastrophe insurance coverage.

At EU level, on 16 January 2023 Regulation (EU) 2022/2554 on digital operational resilience for the financial sector (DORA) entered into force, which introduces harmonised requirements for companies operating in the financial sector (including insurance companies) in terms of the management of ICT (Information and Communication Technologies) risk, ICT system resilience testing and management, classification and reporting of ICT incidents. DORA enhances the ICT risk management requirements already established by certain sector regulations and extends them to a broad range of entities, including larger insurance intermediaries, institutions for occupational retirement provision and alternative investment fund managers. One of DORA's main innovations concerns the introduction of supervisory and sanctioning powers also with respect to critical third-party providers of ICT services, obliged to comply with the provisions of DORA and have a permanent presence in the European Union. DORA will apply from 17 January 2025.

Among the new initiatives, note that on 24 May 2023 the European Commission presented a legislative package relating to retail investor protection, known as the Retail Investment Strategy (RIS), with the aim of encouraging retail investors' participation in the capital market, through new rules to mitigate conflicts of interest, combat misleading marketing communications, and increase transparency and Value for Money of the investment products offered to retail customers. The legislative package consists of a proposed Omnibus Directive containing amendments to MIFID II, IDD, Solvency II, AIFMD and the UCITS Directive, and a proposed regulation amending the PRIIPs Regulation. The main provisions contain stricter rules on inducements, including the introduction of a ban on paying/receiving inducements for sales of investment products (including IBIPs) in the absence of advisory services. It is also envisaged that, in the future, Member States and the European Commission will introduce stricter rules on inducements, including a total ban which, if actually adopted, could change the market structure of financial and insurance brokerage. Furthermore, to increase the Value for Money for customers, the RIS requires that ESMA and EIOPA publish benchmarks on the costs of investment products, preventing companies and distributors from marketing investment products that show significant deviations from these benchmarks.

With regard to secondary legislation, on 12 July 2023 IVASS published a consultation paper on **Draft requirements and criteria of suitability of corporate officers and key function managers**, in order to adapt the IVASS Regulation to the contents of Ministry of Economic Development Decree 88/2022. Following the consultation process, on 5 March 2024 IVASS adopted the definitive version of this measure (n. 142/2024). The main changes concern the establishment of a minimum quota of independent directors for insurance companies and ultimate Italian parent companies (listed and unlisted), set at 25% of members of the administrative body. In addition, corporate officers and key function managers will be required to complete standardised questionnaires that allow the competent body to conduct more specific and detailed suitability assessments than those compliant with previous regulations. In addition, IVASS may require corporate officers to be interviewed in order to assess their actual suitability and compliance with the limits on the total number of offices. The new measure aims to strengthen the quality of the corporate governance system of insurance companies, achieving alignment with the analogous banking regulations.

It should be noted that on 25 September 2023, IVASS issued **Measure 138/2023** amending IVASS Regulation no. 52 of 30 August 2022 containing the implementation methods regarding the right to value trading securities based on the book value in the financial statements of the previous year rather than the realisable value (if lower than the purchase cost). This option, introduced by Decree Law no. 73 of 21 June 2022, was also extended to the entire 2023 financial year by MEF decree of 14 September 2023. Specifically, for the insurance sector, the allocation of an undistributable profit reserve is required in an amount corresponding to the difference between the values recorded and the market values recorded at the end of the reference period, net of the related tax charge. In particular, Measure 138/2023 modified Art. 5 of IVASS Regulation 52/2022, which governs undistributable reserve functioning procedures and also requires adequate reporting on them in the notes to the financial statements. Note that UnipolSai did not avail itself of the option envisaged in the aforementioned Regulation with reference to the 2023 financial statements.

In this respect, also note that on 12 March 2024 the Supervisory Authority issued **Measure 143/2024** containing "Amendments and additions to IVASS Regulation no. 52/2022 for the implementation of provisions on the temporary suspension of capital losses for short-term securities introduced by Decree Law no. 73 of 21 June 2022". In essence, this document reintroduces the right to determine the amount of the Undistributable Reserve to be established, also taking into account the effect on existing commitments to policyholders for the financial year and up to five subsequent years, thus deducting the portion attributable to the policyholders.

Lastly, on 6 October 2023 IVASS published a Draft letter to the market on insurance product oversight and governance (POG) for consultation, clarifying IVASS regulatory expectations in terms of POG and Value for Money (V4M) with particular reference, in a first phase, to the assessment of value for the customer arising from the product testing phase for insurance-based investment products (IBIPs). IVASS adopts and provides a more detailed breakdown of the EIOPA guidelines on V4M assessment, taking into account evidence acquired through inspections and investigations. IVASS expects a strengthening of the POG policies by insurance companies, an increase in the granular identification of the reference market and allocation of a greater weight to product profitability for the customer in the product evaluation and testing phase. At the date of this report, the consultation periods have concluded and publication of the final measures by IVASS is now pending.

The following document was submitted for consultation in the first few months of 2024:

Consultation paper no. 1/2024 containing proposals for amendments and additions to IVASS Regulation no. 52 of 2022 for the implementation of provisions on the temporary suspension of capital losses for short-term securities introduced by Decree Law no. 73 of 21 June 2022.

Tax regulations

In 2023, the following regulatory measures were issued:

- <u>Decree Law no. 198 of 29 December 2022</u> (Milleproroghe 2023) containing "Urgent provisions on legal deadlines", converted with amendments to <u>Law no. 14 of 24 February 2023</u>. On conversion, the deadline for completing investments in property, plant, equipment and intangible assets and in property, plant and equipment 4.0 "reserved" by 31 December 2022 was extended to 30 November 2023. The deadline for notifying the Tax Authorities of the exercise of alternative options to the tax deduction (invoice discount and factoring) on the expense incurred in 2022 for certain building works carried out on individual property units or on communal parts of buildings was also extended.
- <u>Law Decree no. 11 of 16 February 2023</u>, converted to <u>Law no. 38 of 11 April 2023</u>, containing urgent measures on factoring of receivables arising from tax relief on building works, which introduces limitations to factoring and discounting of the 110% bonus, or new additional subsidised works, and joint liability for factors. This provision also affects the Company as the entity acquiring receivables.
- <u>Decree Law no. 34 of 30 March 2023</u> ("Bill Decree"), converted into <u>Law no. 56 of 26 May 2023</u>, containing "Urgent provisions to support households and businesses for the purchase of electricity and natural gas, as well as on meeting health and tax obligations". The recognition of tax credits for electricity and natural gas was also confirmed for the second quarter of 2023, albeit with reduced rates, which may be used on their own or sold in full to other parties, including financial intermediaries and insurance companies. Extensions are also established as well as some updates, including in the criminal tax arena, to the Tax Peace regulations pursuant to Law no. 197/2022.
- Decree Law no. 48 of 4 May 2023 (Labour Decree), converted by Law no. 85 of 3 July 2023, which in particular
 envisages an increase in the substitute tax rate on Life business mathematical provisions for 2022 to 0.60% and
 for subsequent years to 0.50%. Only for 2023, it was also established that the tax exemption of fringe benefits for
 employees with dependent children would be increased to €3k.
- <u>Law Decree no. 61 of 1 June 2023</u> (Floods Decree) converted into <u>Law no. 100 of 31 July 2023</u>, containing "Urgent action to deal with the emergency caused by the flood events that occurred starting from 1 May 2023", which envisages the suspension of certain deadlines, tax and non-tax, for taxpayers who at 1 May 2023 were resident or had their registered office or operational headquarters in the areas affected and specifically identified.
- Law no. 111 of 9 August 2023 containing the "Delegation to the Government for tax reform" to be implemented through the issue of legislative decrees. The provisions of most interest include:
 - the implementation of the first IRPEF reform module, which establishes a reduction of the rates by brackets from 4 to 3 for 2024 only and the repeal of the ACE starting from 2024 (Italian Legislative Decree no. 216 of 30 December 2023);
 - the new cooperative compliance system, with strengthening of the bonus effects related to adoption (Italian Legislative Decree no. 221 of 30 December 2023).

- <u>Decree Law no. 145 of 18 October 2023</u> (Advances Decree), converted into Law no. 191 of 15 December 2023, containing "Urgent measures on economic and tax matters, in favour of local authorities, to protect employment and for non-postponable needs" which establishes a new method for determining the fringe benefit for loans to employees, a further extension of terms for the repayment of the unduly offset research and development tax credit and the strengthening of investments in Individual Savings Plans (PIR).
- <u>Decree Law no. 212 of 29 December 2023</u> (Save Expenses Decree) containing urgent measures relating to the tax concessions referred to in Articles 119, 119-ter and 121 of Law Decree no. 34 of 19 May 2020, converted with amendments to Law no. 77 of 17 July 2020 which, in the event of failure to complete building works, introduces a safeguard clause for the 110% Bonus tax credits acquired on the basis of work progress reports.
- Law no. 213 of 30 December 2023 containing "State budget for 2024 and long-term budget for the three-year period" (Budget Law 2024). The provisions of interest, in force from 2024, include:
 - an increase in the threshold of non-taxable fringe benefits for employees;
 - a prohibition against offsetting tax credits on form F24, in the presence of overdue positions relating to revenue taxes or enforceable assessments, for total amounts exceeding €100k;
 - the introduction of withholding tax on commissions paid to insurance agents;
 - the deferral of deductible surpluses deriving from impairment on receivables of credit and financial institutions and insurance companies.

Other regulations

On 31 July 2023, the European Commission adopted Delegated Regulation (EU) 2023/2772, which introduces the first set of European sustainability standards (European Sustainability Reporting Standard - ESRS), in implementation of Directive (EU) 2022/2464 (CSRD), which requires large companies and listed companies to publish information on the risks and opportunities deriving from social and environmental factors, as well as the impact of their activities on people and the environment ("double materiality"). The ESRSs will constitute mandatory standards for corporate sustainability reporting, with the aim of ensuring greater availability and comparability of this information, and will apply to financial years beginning on or after 1 January 2024.

Lastly, note that on 22 December 2023 Regulation (EU) 2023/2854 on harmonised rules on fair access to and use of data (Data Act) was published in the Official Journal of the European Union. The Data Act governs access to and the sharing, portability and use of all data, personal and non-personal, introducing the right of users (businesses or consumers) that generate data through IoT (Internet of Things) products or related services that they own, rent or lease, to access promptly and free of charge the data generated by the use of such related products or services. Furthermore, users are afforded the right to authorise the data controller (e.g. IoT device manufacturer) to provide data access to third-party service providers: for example, the owner of a vehicle may wish to share the data generated through the use of the car with an insurance company. The objective of the Data Act is to improve data availability for companies, boost competition and create the conditions for the development of a data-driven economy, while protecting the industrial secrets and intellectual property rights of companies.

In 2023, no significant changes occurred in the series of national accounting standards issued by the OIC (Italian Accounting Standards Setter).



MANAGEMENT REPORT

1 Management Report

Information on significant events

Optimisation of the Group structure as part of the "Opening New Ways" 2022-2024 Strategic Plan

UniSalute 2.0

As provided for in the 2022-2024 Strategic Plan, at the beginning of 2023, after a pilot phase, the **"UniSalute 2.0**" project was definitively launched. With the launch of this project, the Group decided to transform UniSalute into the only product factory for the Health class. During 2023, the possibility of acquiring new UnipolSai brand business was progressively restricted, and the existing portfolio was progressively replaced with new UniSalute products. The project was also extended to the banking channel: after the pilot phase carried out on the Banco di Sardegna branches (BPER Group), starting from 9 January 2023 the offer of ACUORE health policies under the UniSalute brand was also made available at all branches of BPER Banca and Banca Popolare di Sondrio. In this way, UniSalute takes over from Arca Assicurazioni with the aim of becoming the only carrier of the Group in the healthcare sector across all sales channels.

Acquisition of the Santagostino Medical Centres

On 16 December 2022, UnipolSai signed the contract to acquire the entire share capital of Società e Salute SpA, a company operating in the private healthcare sector under the brand name "**Centro Medico Santagostino**", from the L-GAM investment fund. The company holds a 100% interest in Santagostino Servizi e Prodotti, specialised in the sale of sanitary items such as eyewear and hearing aids. The acquisition was finalised on 3 April 2023 for a consideration of \in 105,422k, of which \in 5,000k deposited in an escrow account in the name of UnipolSai with a lien in favour of the sellers. This amount constitutes a guarantee in favour of UnipolSai for the indemnities laid out in the purchase agreement in relation to the obligations and warranties of the sellers.

In December 2023, the subsidiary opened a new 3-floor health centre in Rome's Garbatella district, with 6 clinics and 36 specialties, to offer quality clinical and specialist services ranging from gynaecology to dermatology, from ophthalmology to otolaryngology, physiatry, nutrition and diagnostic imaging. At the end of 2023, Santagostino health centres are present locally with 38 locations in Milan, Sesto San Giovanni, Buccinasco, Rho, Monza, Nembro, Bologna, Brescia and Rome, and are part of the development roadmap outlined with the Beyond Insurance Enrichment Strategic Guideline of the Opening New Ways Strategic Plan.

Dyadea: two new medical centres

The network of Dyadea healthcare facilities was enriched during June 2023 with two new Medical Centres: the first at the Interporto Bologna hub and the second in Monza (MB). The positioning of the Unipol Group in the private healthcare sector is therefore expanded, in line with the Beyond Insurance Enrichment guideline of the "Opening New Ways" 2022-2024 Strategic Plan.

Plan for the merger by incorporation of Centri Medici Dyadea into Società e Salute

On 21 September 2023, the Boards of Directors of Dyadea Srl and Società e Salute SpA approved the merger by incorporation into Società e Salute SpA of Centri Medici Dyadea Srl. The merger is part of a broader industrial and strategic project for the reorganisation of the Unipol Group to simplify the Group's corporate structure so that all healthcare facilities can be brought together under a single corporate vehicle in order to standardise processes and business procedures and, also, create economies of scale and industrial synergies. The merger plan was approved by the Shareholders' Meetings of the two companies on 10 October 2023.

Integration of SIFA into UnipolRental

At its meeting on 23 March 2023, the Board of Directors of UnipolSai Assicurazioni SpA approved an industrial project in the long-term rental business with BPER Banca SpA (the "Framework Agreement") which, inter alia, calls for the integration via merger by incorporation of SIFÀ - Società Italiana Flotte Aziendali SpA (a company belonging to the BPER Group) into Unipol*Rental* SpA. This project, developed as part of the "Beyond Insurance Enrichment" strategic guideline, more specifically the "Mobility" ecosystem of the "Opening New Ways" 2022-2024 Strategic Plan, aimed to create an operator of national significance in the long-term rental sector. Following the approval of the merger deed by the respective Shareholders' Meetings and its subsequent filing with the register of companies, the merger became effective for legal, accounting and tax purposes on 1 July 2023. For the merger, the share capital of the incorporating company was increased from $\leq 25,000,000$ to $\leq 31,244,899$, with the assignment of the newly issued shares to BPER Banca, formerly the 100% parent company of SIFÀ. With the completion of the merger, BPER acquired a stake in Unipol*Rental* corresponding to 19.987% of the share capital and UnipolSai, formerly the sole shareholder of UnipolRental, holds the residual shareholding equal to 80.013% of the share capital.

It should also be noted that, on the Unipol*Rental* shares held by BPER, UnipolSai and BPER have mutually granted an option, by virtue of which: (i) BPER will have the right to sell to UnipolSai its entire investment in Unipol*Rental*, exercising the related right within 60 days of the approval of the financial statements of Unipol*Rental* at 31 December 2025; (ii) UnipolSai will have the right to purchase the entire investment held by BPER, being able to exercise the relevant option within 60 days following the expiry of the deadline granted in favour of BPER for the exercise of the relevant put option. The exercise price of the options will be determined on the basis of a multiple of Unipol*Rental*'s profit for the year at 31 December 2025, normalised if necessary to neutralise any impact on the profit for the year arising from the indemnity scheme.

Lastly, it should be noted that, in relation to the Framework Agreement, guarantees have been provided for the benefit of Unipol*Rental* to indemnify the company resulting from the merger in connection with any inaccuracy or untruthfulness of the representations and warranties set forth in the executed Framework Agreement.

Disposal of the equity investment in Incontra Assicurazioni

On 7 July 2023, the contract relating to the sale to Unicredit SpA of the equity investment held by UnipolSai in Incontra Assicurazioni SpA, equal to 51% of the share capital, was executed. The transaction, scheduled as part of the 2022-2024 Strategic Plan, whose projections had taken into account the planned disposal, was completed on 30 November 2023, with the disposal by UnipolSai of all of the shares held for an equivalent value of \in 58,532,700, realising a capital gain of \notin 46.7m. There are no price adjustment mechanisms. At the same time, UnipolSai acquired shares of UnipolAssistance Scrl from Incontra Assicurazioni for a nominal amount of \notin 774, corresponding to 0.15% of the share capital, for an equivalent value of \notin 3,963.87.

Merger by incorporation of UnipolRe into UnipolSai

The Boards of Directors of UnipolRe DAC and UnipolSai Assicurazioni SpA, which met on 20 March and 23 March 2023, respectively, approved the plan for the merger by incorporation of UnipolRe DAC - a reinsurance company wholly owned by the Company through UnipolSai Nederland B.V. - into UnipolSai Assicurazioni, in order to (i) simplify the organisational structure of the Unipol Group; (ii) strengthen governance by Unipol Group structures; (iii) optimise the allocation of investments; (iv) pursue cost synergies; and (v) optimise fungibility and capital absorption.

On 2 August 2023, UnipolSai Nederland B.V. in liquidatie - after receiving authorisation from the District Court of Amsterdam - transferred to the sole shareholder UnipolSai Assicurazioni by way of distribution in kind, as part of the voluntary liquidation process started on 27 October 2022, the investment held in UnipolRe designated activity company, amounting to 375,635k shares representing 100% of the share capital of UnipolRe.

On 9 August 2023, the merger project was registered with the competent Register of Companies, as well as with the Irish Companies Registration Office, subject to the authorisation by IVASS, received on 8 August 2023 after obtaining the relative opinion in favour of the Central Bank of Ireland, pursuant to and for the purposes of Art. 201 of Italian Legislative Decree no. 209 of 7 September 2005 and Art. 23 of IVASS Regulation no. 14/2008. Since this is a simplified merger, the cross-border merger was approved - pursuant to Arts. 2502 and 2505, paragraph 2, of the Civil Code and Art. 17 of the By-Laws - by the UnipolSai Board of Directors on 28 September 2023, and the approval resolution set forth in a public deed was registered with the Bologna Register of Companies on 29 September 2023.

The deed of merger, signed on 14 December 2023, was entered in the Register of Companies held by the Bologna Chamber of Commerce on 20 December 2023.

The Merger, pursuant to Art. 2505 of the Civil Code, did not result in any share swap or ensuing share capital increase of the incorporating company as the entire share capital of the incorporated company was already directly held by UnipolSai.

The Merger became effective for legal, accounting and tax purposes as of 31 December 2023. As a result of the merger, UnipolSai acquired the assets and liabilities of UnipolRe as at 31 December 2023, measured at current values, as a balancing entry to the cancellation of the equity investment held, appropriately written down to the value of the net assets acquired.

In order to better understand the changes in the statement of financial position items, the following table summarises the effects of the transaction for UnipolSai separately from the other changes that took place during the year:

Details of changes in statement of financial position items in 2023

Amounts in €k

Ап	nounts in €k					
				Changes		
				due to	Other	
AS	SETS		2022	merger	changes	2023
Α.	Subscribed capital, unpaid	1				
В.	Intangible assets					
	1. Acquisition expenses to be amortised	2	81,562		2,644	84,205
	2. Other assets	3	656,218		9,943	666,161
	Total	4	737,779		12,587	750,366
С.	Investments					
	I - Land and buildings	5	1,139,447		1,402	1,140,849
	II - Investments in group companies and other investees					
	1. Shares and holdings	6	3,779,981	(313,679)	309,363	3,775,665
	2. Bonds	7	32,327		38,057	70,384
	3. Loans	8	345,136		497,692	842,828
	Total investments in group companies and other investees	9	4,157,443	(313,679)	845,112	4,688,876
	III - Other financial investments					
	1. Shares and holdings	10	1,788,410		(494,307)	1,294,103
	2. Mutual investment fund units	11	5,107,662		(133,705)	4,973,956
	3. Bonds and other fixed-yield securities	12	29,821,462	839,783	(1,195,879)	29,465,367
	4. Loans	13	21,916	-55//-5	(442)	21,474
	5. Other	14	58,955		(26,151)	32,804
	Total other financial investments		36,798,405	839,783	(1,850,484)	35,787,704
	IV - Deposits with ceding companies	15	195,166	117,697	65,304	378,167
	Total	16		643,802	(938,667)	
D.	Investments benefiting life business policyholders that bear the risk	17	42,290,461	043,802	(930,007)	41,995,596
	and investments arising from pension funds management					
	I - Investments relating to benefit linked to investment funds					
	and market indices	18	1,139,935		134,396	
	II - Investments arising from pension fund management	19	4,644,464		1,442,632	6,087,096
	Total	20	5,784,398		1,577,028	7,361,426
D.	bis Technical Provisions - reinsurers' share					
	 Non-life business technical provisions 	21	498,539	(183)	438,225	936,581
	II - Life business technical provisions (excl. technical provisions under					
	point III)	22	14,314		349	14,663
	${\sf III}$ - Life business technical provisions where the investment risk is borne					
	by policyholders and provisions arising from pension					
	fund management	23		(+0-1)		
-	Total	24	512,853	(183)	438,574	951,245
<u> </u>	Receivables					
	I - Receivables relating to direct insurance business	25	1,729,430		59,375	1,788,804
	II - Receivables relating to reinsurance business	26	40,593	56,005	115,416	212,014
	III - Other receivables	27	2,506,598	(248)	864,156	3,370,506
	Total	28	4,276,621	55,757	1,038,947	5,371,324
<u> </u>	Other assets					
	 Property, plant and equipment and inventories 	29	70,753		4,930	75,683
	II - Cash and cash equivalents	30	461,343	17,096	58,924	537,363
	···· · · · · · · · · · · · · · · · · ·					070 000
. <u> </u>	IV - Other assets	31	946,559	18,333	(85,911)	878,982
		31 32	946,559 1 ,478,655	18,333 35,429	(85,911) (22,056)	8/8,982 1 ,492,027
G.	IV - Other assets					

Details of changes in statement of financial position items in 2023

Amounts in €	Ek
--------------	----

				Changes		
				due to	Other	
LIA	ABILITIES		2022	merger	changes	2023
Α.	Shareholders' equity					
	 Subscribed capital or equivalent reserve 	35	2,031,456			2,031,456
	II - Share premium reserve	36	407,256			407,256
	III - Legal reserve	37	406,291			406,291
	IV - Other equity reserves	38	3,179,741		(308,008)	2,871,734
	V - Retained profit (loss)	39				
	VI - Profit (loss) for the year	40	144,731		479,753	624,484
	VII - Negative reserve for treasury shares	41	(2,488)		259	(2,229)
	Total	42	6,166,988		172,004	6,338,992
В.	Subordinated liabilities	43	1,830,000		(80,000)	1,750,000
C.	Technical provisions					
	I - Non-Life business					
	1. Premium provision	44	3,099,848	21,947	72,398	3,194,193
	2. Claims provision	45	9,864,013	710,860	802,208	11,377,081
	3. Sundry technical provisions	46	4,169		107	4,276
	4. Equalisation provisions	47	95,646		(45,764)	49,882
	Total non-life technical provisions	48	13,063,676	732,807	828,948	14,625,432
	II - Life business					
	1. Mathematical provisions	49	25,849,265	40	(104,781)	25,744,524
	2. Provision for amounts payable	50	250,133	697	8,830	259,660
	3. Sundry technical provisions	51	104,588		(145)	104,443
	Total life business technical provisions	52	26,203,987	737	(96,096)	26,108,628
	Total	53	39,267,663	733,544	732,853	40,734,059
D.	Technical provisions where the investment risk is borne by policyholders and investments arising from pension fund					
	management					
	I - Provisions relating to contracts connected to investments fund					
	and market indices	54	1,139,935		134,396	1,274,330
	II - Provisions arising from pension fund management	55	4,644,464		1,442,632	6,087,096
	Total	56	5,784,398		1,577,028	7,361,426
E.	Provisions for risks and charges	57	568,160		(89,385)	478,776
F.	Deposits received from reinsurers	58	125,337	(3,374)	7,402	129,365
G.	Payables and other liabilities					
	 Payables arising from direct insurance business 	59	62,836		14,992	77,828
	II - Payables arising from reinsurance business	60	68,975	692	3,399	73,067
	III - Bond loans	61				
	IV - Payables to banks and financial institutions	62				
	V - Sundry payables and loans	63	619,310	1,158	(223,493)	396,975
	VI - Post-employment benefits	64	39,737		(13,130)	26,608
	VII - Other liabilities	65	841,072	19,097	28,826	888,995
	Total	66	1,631,931	20,947	(189,405)	1,463,473
H.	Accruals and deferrals	67	50,315	256	(1,132)	49,439
	TAL LIABILITIES	68	55,424,792	751,373	2,129,365	58,305,530

UnipolSai's support for the populations struck by floods in Emilia Romagna and Tuscany

On 17 May 2023, UnipolSai launched a structured and integrated plan of actions in favour of populations affected by the May floods in the Emilia Romagna region, with the aim of supporting customers and agencies resident in areas affected by the flood.

In a context of difficulty and suffering, UnipolSai committed to facilitating claims management, granting significant extensions and deferrals and providing adequate and timely responses by activating a dedicated toll-free number. In addition to the aforementioned interventions in favour of customers, the Company, with the collaboration of the US entrepreneur Elon Musk, through his company SpaceX, purchased the Starlink terminals which enabled rescue workers, essential and strategic services (e.g. hospitals) and the flood-affected population to have access to the Internet. In June 2023, the purchased terminals were distributed and installed throughout the country so as to ensure continuity of activities.

On 7 November 2023, UnipolSai also launched a structured and integrated plan of actions in favour of populations affected by the November floods in Tuscany, with the aim of supporting customers and agencies resident in areas affected by the flood. In a context of difficulty and suffering, UnipolSai committed to facilitating claims management, granting significant extensions and deferrals and providing adequate and timely responses by activating a dedicated toll-free number.

UnipolSai participates together with the main Italian insurance companies in the Eurovita rescue operation

On 29 June 2023, the Board of Directors of UnipolSai Assicurazioni approved the Company's participation in the rescue operation scheme to protect Eurovita policyholders, together with Allianz, Assicurazioni Generali, Intesa Sanpaolo Vita and Poste Vita (jointly, the **"Companies**").

On 3 August 2023, the Companies established the NewCo Cronos Vita S.p.A. Following the receipt of IVASS authorisation to carry out insurance activities, the NewCo was renamed Cronos Vita Assicurazioni S.p.A. ("**Cronos Vita**").

At 31 December 2023, the share capital of Cronos Vita amounted to \in 60m and was subscribed in equal shares of 22.5% by UnipolSai, Generali Italia, Intesa Sanpaolo Vita and Poste Vita, with Allianz subscribing the remaining 10%. The total payments made by UnipolSai in the form of share capital and share premium in favour of Cronos Vita amounted to \notin 49.5m. At 31 December 2023, UnipolSai's investment in Cronos Vita Assicurazioni consisted of 13,500,000 shares for a carrying amount of \notin 49.5m.

With effect from 30 October 2023, Eurovita SpA transferred a company complex to Cronos Vita comprising the entire portfolio of Eurovita policies, placed under compulsory administrative liquidation on 27 October 2023. Cronos Vita is managing the run-off of this portfolio for the time strictly necessary (i) for the precise identification of the distinct business units making up the company complex to be assigned to the Companies and (ii) the subsequent transfer of these units to them (or, subject to the approval of the banks involved in the transaction, their subsidiaries).

The deadline established for completing the transfer of the business units to the Companies is 24 months from the above-mentioned effective date of the transfer to Cronos Vita of the business unit, without prejudice to any delays caused by objective technical or authorisation issues.

As of 31 October 2023, IVASS Measure of 6 February 2023, which had temporarily suspended the right of Eurovita policyholders to exercise their right to Redemptions, stopped being effective. To ensure the success of the transaction and a balancing of the respective risks and charges between the parties involved, 30 banks, including the banks distributing Eurovita products and certain system banks, have indicated their willingness, subject to the issue of specific guarantees by part of Eurovita and, alternatively, its shareholders, to grant loans to the company to cover part of the early redemptions relating to the policies linked to segregated funds distributed by the banks and included in the company complex.

Repayment of subordinated liabilities

On 24 July 2023, UnipolSai fully repaid the Mediobanca Tier 1 subordinated loan with an original nominal value of \notin 400,000k, through repayment of the fifth and final tranche of \notin 80,000k as indicated in the contractually envisaged repayment plan.

Moody's changed UnipolSai's outlook from negative to stable

On 22 November 2023, the rating agency Moody's Investor Service confirmed the Insurance Financial Strength Rating of UnipolSai Assicurazioni S.p.A. as "Baa2", i.e. one notch above the Italy rating (Baa3/Stable Outlook), improving the outlook from "Negative" to "Stable" after similar action taken on the country rating. In its decision, the Moody's Committee considered the high exposure of the Company's assets and liabilities to the country.

Cancellation of UnipolReC from the Register of financial intermediaries (Art. 106, Consolidated Law on Banking)

At the meeting of 7 February 2023, the Board of Directors of UnipolReC SpA, in acknowledging that, following the sale en bloc without recourse of the entire loan portfolio in favour of AMCO – Asset Management Company SpA, completed pursuant to Art. 58 of the Consolidated Law on Banking on 14 December 2022, the continuation of financial intermediation activities pursuant to Art. 106 of the Consolidated Law on Banking no longer satisfies the interests of the Unipol Group, resolved, among other things, on the proposal to adopt a new corporate purpose with consequent waiver of exercise of the activity reserved to it pursuant to Art. 106 of the Consolidated Law on Banking. This proposal was submitted for approval to the Shareholders' Meeting of UnipolReC, subject to the issue by the Bank of Italy of the authorisation required pursuant to Bank of Italy Circular no. 288 of 3 April 2015. The company was struck off from the Register of financial intermediaries on 11 December 2023.

Advertising and Sponsorships

Partnership renewed between UnipolSai and Ducati Corse

On 23 January 2023, during the official presentation of Ducati for the 2023 season of the MotoGP World Championship, the partnership between UnipolSai and the Borgo Panigale team was renewed, for the seventh consecutive year confirming the common path of two Italian excellences united in the sharing of values, passion and approach to innovation.

UnipolSai advertising campaign is back

In 2023, UnipolSai was back on air with the multimedia advertising campaign "Sempre un passo avanti" (Always One Step Ahead), aimed at highlighting the possibility for customers to "truly choose the future" through UnipolSai, a leader in MV insurance in Italy, with over 10 million customers and around 4 million connected cars. At the same time, the creative concept underlines the authority, reliability and innovative vocation of UnipolSai, thanks to the offer of insurance solutions combined with cutting-edge technological services.

UnipolSai Title Sponsor of the top basketball championship

On 8 June 2023, as part of the Finals 2023 presentation event, UnipolSai announced the renewal of the partnership for the 2023/2024 and 2024/2025 seasons. A renewal that leverages on the remarkable synergy generated in the first three years of the 2020-2023 collaboration with effective results, in terms of visibility, brand equity and engagement, generated by the Title Sponsorship on the various media channels and "on field" in all the championship venues.

UnipolSai and the World Swimming Championships

At the Aquatics World Championships, which ended on 31 July 2023 in Japan, the Italian athletes of the Italian Swimming Federation, of which UnipolSai is the main sponsor, won 14 medals; this is one of the most significant results achieved at a world championship by the Italian national team, although it did not meet the record set in Budapest 2022. Indeed, in this twentieth edition of the world championships, the Italian Swimming Federation is the only delegation that managed to place a swimmer on the podium in every discipline, with eight also qualifying for the 2024 Paris Olympics.

Dominate The Water: swimming and marine protection with UnipolSai

In August 2023, the Dominate the Water swimming event circuit was held, for which UnipolSai is the main partner. This is a two-day open water competition aimed at raising awareness around sea protection, with competition formats for all ages and degrees of preparation. DTW was founded with the desire to safeguard the marine environment by promoting open water swimming, which is still not very popular in Italy, combining sport, sea protection and the promotion of local areas with the development of a real green economy.

Recognitions

UnipolSai ranks first in Brand Finance's insurance brands

UnipolSai is the strongest insurance brand in the Brand Finance 2023 ranking, with a Brand Strength Index score of 86.3 out of 100, which earned it an AAA brand rating. The award is determined by a balanced scorecard of metrics that assess marketing investments, stakeholder equity and company performance. UnipolSai is credited with being "one of the insurance brands most appreciated by Italians for the range of its offer and its responsiveness to its customers in difficult financial times".

Insurance Awards 2023 - Matteo Laterza Insurer of the Year

On 7 February 2023, the Chief Executive Officer of UnipolSai received the Insurer of the Year award at the Milano Finanza 2023 Insurance Awards, the recognition reserved for excellence in the insurance sector.

UnipolTech and BeRebel win prizes at NC Awards 2023

UnipolTech, with UnipolMove and BeRebel, were the protagonists at the NC Awards 2023, winning several prizes, including first place for UnipolTech in the "Travel, Transport and Tourism - Entertainment and Leisure" and "Best Company 2023" categories and first place for BeRebel's holistic advertising campaign in the "Banking and Insurance" category.

For sixteen years, the NC Awards have been a point of reference for the entire panorama of integrated communication in Italy, with a jury consisting of around 30 managers from companies from all sectors and top communication spenders.

Digital Green Index: more sustainable digital channels

In June 2023, UnipolSai has obtained two important awards with the Digital Green Index project, testifying to the Company's commitment to promoting sustainability and innovation in the insurance sector.

The Digital Green Index project has demonstrated how it is possible to create eco-sustainable and certified digital channels, through the application of a "green" methodology of design, planning and implementation that leads to a reduction in energy scoring.

The innovative methodology was used for the first time in the development of the GlassX site for UnipolGlass which, from an energy point of view, produces only 0.75 tonnes of CO2 per year, which corresponds to a reduction of 29% compared to the world average of digital channels. The project won first place in the "Best ESG Project" category at the Italy Insurance Forum Awards 2023. This event is sponsored by Insurance Club, the community of IKN Italy, which evaluates best practices in the insurance world in Italy.

This was followed by third place in the "Social, Sustainable & Responsible" category at The Qorus-Accenture Innovation in Insurance Awards 2023, which evaluates the most innovative projects and initiatives in the global insurance sector, in which 223 companies participated from 43 countries.

UnipolSai recognised by Standard Ethics as one of the best examples of sustainability

In August 2023, UnipolSai was recognised by Standard Ethics as one of the best examples of social and environmental sustainability at international level. The recognition came with confirmation of the "EE+" (or "very strong") SER (Corporate Standard Ethics Rating) and the transition from "stable" to "positive" of its outlook. The Company was recognised for having undergone corporate transformations, structural streamlining, organisational and technological innovations in line with the voluntary ESG (Environmental, Social and Governance) policies of the European Union, the United Nations and the OECD.

UnipolSai awarded in the "Business Sustainability" category of the Think Awards

On 13 September 2023, the Think Awards 2023 were held, an IBM initiative that celebrates the best projects in the categories Environmental Sustainability, Business Sustainability and Social Sustainability for their outstanding innovativeness of technological solutions and importance of the results achieved. UnipolSai won the award in the Business Sustainability category, for having modernised the technological infrastructure and adopted innovative software solutions to support the integrated customer service platform, which plays a central role in the Unipol Group's business model.

Creation of value for shareholders: UnipolSai one of the top companies in the world

UnipolSai is among the top insurance companies in the world and the fourth among European multi-segment companies in terms of Total Shareholder Return (TSR) in the five-year period 2018-2022, according to findings of the study "The 2023 Insurance Value Creators Report" prepared by Boston Consulting Group in November 2023. TSR is a measure widely used in the financial sector to assess the overall return on investment in the shares of a listed company over time. It is a full representation of the economic benefits that can be obtained by shareholders and includes two key components: on one hand, the change in the share price in a given time window (capital gain) and, on the other, the amount of dividends distributed by the company in the same time interval (dividend yield). In the case of UnipolSai, the average annual return calculated in this way was 11% over the 5 years, significantly higher than the global average in the sector (4%). A particularly significant contribution to performance was the sustained ability to distribute dividends during the period analysed.

Insurance business highlights

	Financial Statements	Financial Statements
(Amounts in €m)	2023	2022
Gross premiums	11,250.7	10,592.4
% variation (1)	6.2	7.3
Direct premiums	10,762.5	10,275.6
% variation (1)	4.7	7.1
Payments (claims, expiries, surrenders and annuities)	8,101.8	7,199.8
% variation (1)	12.5	(0.8)
Operating expenses (net of reinsurance)	2,322.7	2,331.6
% variation (1)	(0.4)	5.2
Expense ratio Non-Life business (2)	29.3%	30.6%
Expense ratio Life business (2)	4.2%	4.7%
Loss ratio with OTI ratio (3)	76.7%	63.0%
Combined ratio direct business with OTI ratio (4)	106.0%	93.5%
Net gains on investments and net realised gains		
-excluding class "D" and impairment/reversals	1,581.1	1,341.8
% variation (1)	17.8	(2.6)
-excluding class "D" and including impairment/reversals	1,490.1	657.9
% variation (1)	126.5	(49.5)
Net profit (loss)	624.5	144.7
% variation (1)	331.5	(77.7)
No. of agencies	1,991	2,117
No. of agents	3,643	3,874
No. staff (5)	6,567	7,046

(1) Percentage variation on the previous financial statements

(2) Percentage ratio of operating expenses to premiums earned for the direct Non-Life business

(3) Percentage ratio of operating expenses to premiums written for the direct Life business

(4) Loss ratio for direct business, including OTI ratio, i.e. the ratio between the net balance of other technical items and the change in other technical provisions and earned premiums

(5) Sum of the loss ratio and the ratio of operating expenses to premiums earned for the Non-Life business and premiums written for the Life business, respectively. (6) Full Time Equivalent - FTE: 6,841 (6,788 in 2021)

* The ratios of the previous year were restated, for consistency with the new calculation method applied starting from 2023, which for the Non-Life segment relates operating expenses to premiums earned rather than premiums written in order to avoid distortions as a result of the initiation of monthly premium instalment plans.

	Financial Statements	Financial Statements
_(Amounts in €m)	2023	2022
Investments and cash and cash equivalents	49,894.4	48,536.2
% variation (1)	2.8	(0.8)
Technical provisions	48,095.5	45,052.1
% variation (1)	6.8	1.8
% Technical provisions/Premiums ratio		
- Non-Life	196.6	181.4
-Life	878.2	942.9
- Non-Life + Life	427.5	425.3
Shareholders' equity	6,339.0	6,167.0
% variation (1)	2.8	(6.0)

(1) Percentage variation on the previous financial statements

Share performance

Information on share performance

At the end of December 2023 the official price of the UnipolSai share was \in 2.264, in the last 12 months recording a decrease of 2.2% against an increase in the FTSE Italia All-share index of 26.3%.

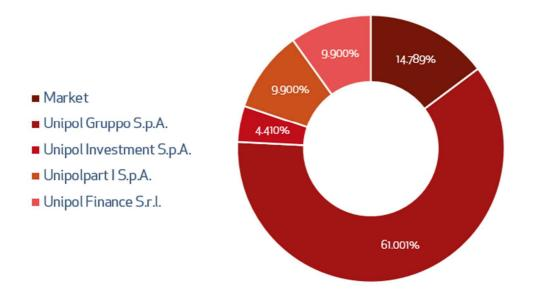
Capitalisation values

Capitalisation at 31 December 2023 amounted to €6,395m (€6,514m at 31/12/2022).

Shareholding structure

The company is controlled by Unipol Gruppo, pursuant to Art. 2359, paragraph 1, number 1) of the Civil Code. The shareholding structure at 31 December 2023 is shown in the chart below:

Main Shareholders of UnipolSai Assicurazioni



The companies Unipol Finance, Unipol Investment and Unipolpart I are subsidiaries of Unipol Gruppo.

Operating performance

In 2023, the macroeconomic scenario continued to be characterised by sustained inflation, albeit gradually slowing thanks to the action of the main Central Banks, which maintained restrictive monetary policies and held back economic development. Geopolitical tensions continued, aggravated towards the end of the year by the outbreak of the Israel-Palestine conflict, which fuelled uncertainties despite a positive financial market context.

At 31 December 2023, **direct insurance premiums**, gross of reinsurance, stood at €10,762.5m, up (+4.7%) compared to €10,275.6m at 31 December 2022.

Non-Life direct premiums, amounting to $\leq 6,951.7$ m, recorded growth of +1.0% compared to $\leq 6,883.1$ m at 31 December 2022.

The **MV** segment was up by 2.2% compared to the previous year, recording premiums of \in 3,701.3m. After several years in which there was a decline in the average MV TPL premium, the Company enacted tariff increases made necessary due to the rising cost of claims caused by the significant recovery in inflation recorded over the last two years, with effects both on vehicle repair costs and regulatory adjustments of the reference values of losses for minor injuries and family member losses. The growth in premiums in this segment was mitigated by the effects of the right granted to customers to split the premium into monthly instalments at no additional charge, which met with a successful reception, leading to a slowdown in premiums written and the relative collections. In addition, the accessory guarantees included in the Land Vehicle Hulls class, which recorded growth of 5.9% compared to 2022, are also continuously developing.

The **Non-MV** segment generated premiums of \leq 3,250.3m and a decline of -0.4% compared to 31 December 2022, impacted by the introduction of the possibility of paying premiums for some products in monthly instalments and the decline in Health premiums as a result of the launch of the UniSalute 2.0 project, which allowed the agency distribution network to directly offer its customers the products offered by UniSalute, a leading company in the reference market. Excluding the above phenomena, it is estimated that the segment would have recorded growth of more than 3% in 2023.

In 2023, there were exceptional catastrophic events in our country, mainly attributable, in terms of the extent of the damages insured by our Company, to the flood that struck Emilia-Romagna in May and to the hail events on the regions of Northern Italy at the end of July. These events caused a significant deterioration in the direct business **combined ratio**, including the balance of other technical items and calculated entirely on premiums earned, which reached 106.0% at 31 December 2023, compared to 93.5%¹ at 31 December 2022. The loss ratio, including the balance of other technical items, was 76.7% (compared to 63.0% in 2022), while the expense ratio came to 29.3% of premiums written (compared to 30.6%² at 31/12/2022). The incidence of other technical items was stable (1.4% compared to 1.3% in 2022). Against the backdrop of the natural events mentioned above, there were significant recoveries thanks to reinsurance coverage and, therefore, the combined ratio net of reinsurance was 101.0%.

In the Life business, the Company achieved direct premiums of \leq 3,810.9m, an increase 12.3% compared to \leq 3,392.5m recorded in 2022 in a market context that is still difficult due to the generalised increase in interest rate returns, and therefore the attractiveness of competing investments. The sales network focused on traditional and multi-segment products, with a view to optimising the net flows of segregated funds. The Company also benefited from the acquisition of new closed pension fund mandates for a value of \leq 812.8m.

¹ The value of the combined ratio of the previous year was restated, for consistency with the new calculation method applied starting from 2023, which incorporates a Non-Life expense ratio determined in relation to premiums earned rather than premiums written in order to avoid distortions as a result of the initiation of monthly premium instalment plans.

² The value of the expense ratio for the previous year was restated, for consistency with the new calculation method applied starting from 2023, which for the Non-Life segment relates operating expenses to premiums earned rather than premiums written in order to avoid distortions as a result of the initiation of monthly premium instalment plans.

The **management of financial investments** benefited from the increase in the profitability of new investments, focusing on investment grade securities, with a simultaneous improvement in terms of diversification and the overall risk-return profile.

The gross profitability of the insurance financial investments portfolio achieved a return of 4.5% on invested assets, of which 0.8% from security sales. In 2022, the profitability of financial investments was 2.1%, affected by significant write-downs of securities classified in the current portfolio.

During 2023, real estate asset renovations continued, with work on both the **real estate assets** for use by third parties and assets for business use, including the completion of works on the new multi-storey office building in Piazza Gae Aulenti in Milan. The property, which is elliptical in shape and around 125 metres high, includes 23 storeys above ground and was designed and built to receive the best certification in terms of energy and water saving and ecological quality of the spaces (Leed Platinum certification).

UnipolSai achieved a net profit of $\leq 624.5m$ in 2023, compared to $\leq 144.7m$ recorded in the previous year, which was affected by significant value adjustments to securities classified in the current assets portfolio triggered by higher interest rates.

The aspects with the greatest impact on the operating performance were as follows:

A. At the end of 2023, premiums were €11,250.7m, of which €10,762.5m in direct business, with breakdown as follows:

Premiums	Non-Life	Life	Total 2023	Total 2022	% Var.	Var.on 2022	
Direct business	6,951.7	3,810.9	10,762.5	10,275.6	4.7	487.0	
Indirect business	488.0	0.2	488.2	316.9	54.1	171.3	
	7,439.7	3,811.0	11,250.7	10,592.4	6.2	658.3	
Premiums ceded	280.6	8.2	288.8	307.2	(6.0)	(18.5)	
Premiums retained	7,159.1	3,802.8	10,961.9	10,285.2	6.6	676.7	
% breakdown	65.3	34.7	100.0				

Amounts in €m

The net retention of acquired premiums was 97.4%, substantially in line with the previous year (97.1%). The result from technical insurance management, which also includes operating expenses and allocation of the share of gains on investments, was overall positive for ϵ 633.3m (ϵ 307.1m in 2022) with the breakdown showing ϵ 205.3m for the Life business and ϵ 428.0m for the Non-Life business.

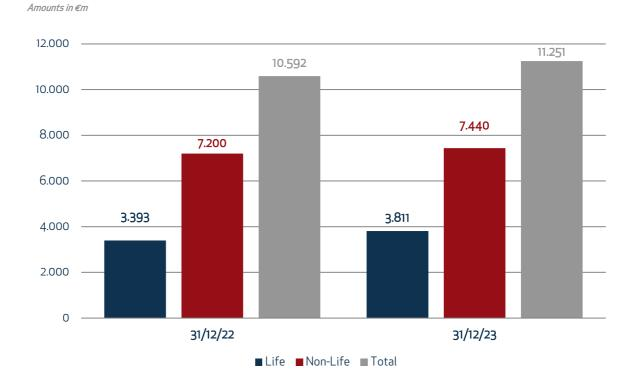
- B. Total operating expenses (including acquisition and collection commissions and other acquisition and administrative expenses) were €2,322.7m (-0.4% compared to 2022), with an incidence on (Life and Non-Life) premiums of 20.6% (22.0% in 2022). Net of reinsurers' commissions, total operating expenses were equal to €2,241.3m (-0.3% compared to 2022).
- C. Investments and cash and cash equivalents (net of impairment) reached €49,894.4m, (€48,536.2m in 2022), of which €7,361.4m (€5,784.4m in 2022) relating to investments in Class D.
- D. Gains on investments and financial income, net of losses on investments and financial charges, excluding those benefiting policyholders that bear the risk and investments arising from pension fund management Class D, amounted to €1,293.0m, up €8.0m on 31 December 2022.

Net gains on investments and financial income, including net realised capital gains and impairment and reversals of impairment losses, amounted to \leq 1,490.1m, increasing by \leq 832.1m (\leq 657.9m in 2022, 126.5%) compared with 31 December 2022.

- E. Technical provisions for the Life and Non-Life businesses reached a total amount, at the end of 2023, of €48,095.5m (+6.8%); net of the reinsurer's share, they amounted to €47,144.2m (+5.8%). The technical provisions-premiums ratio was 196.6% in the Non-Life business (181.4% in 2022) and 878.2% in the Life business (942.9% in 2022).
- F. Profit from ordinary operations amounted to €799.3m, while profit from extraordinary operations was positive, and came to €5.8m, bringing pre-tax profit to €805.1m.
- G. Taxes for the period had a negative effect on the profit for the period of €180.6m.

Therefore, the net profit for the year amounted to €624.5m, compared to €144.7m in the previous year.

The shareholders' equity of the Company, including the profit for the year, was €6,339.0m.



Total premiums

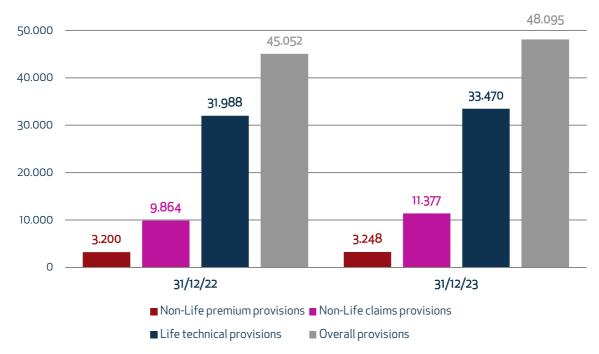
10.000 8.00 6.000 4.000 2.620 0 3.178 4.924 4.924 4.924 3.178 3.178 3.178 3.178 3.178 3.178 3.178 3.172 3.172

Technical provisions

Amounts in €m

Payments

Amounts in €m



NB. Non-Life premium provisions also include supplementary provisions.

Premiums

Premiums acquired at 31 December 2023 amounted to a total of \in 11,250.7m, an increase of 6.2%. The breakdown of premiums by class, the composition ratios and the percent variations on the previous year are shown in the table below, complying with the classification of risks set out in Italian Legislative Decree 209 of 7 September 2005 ("Insurance Code"), Art. 2, paragraph 1 (Life business), and paragraph 3 (Non-Life business).

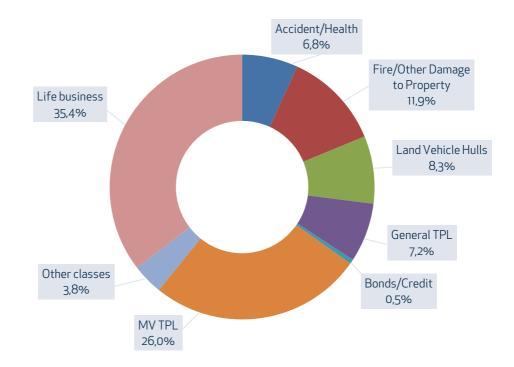
Premiums by class

Amounts in €k

Code	Class	FY 2023	% Comp.	FY 2022	% Comp.	Variation 2023 amount	3/2022 %
Loue	ITALIAN DIRECT BUSINESS	2025	comp.	2022	comp.	anount	/
	Non-Life business						
1	Accident	608,258	5.7	623,472	6.1	(15,215)	(2.4
2	Health	127,471	1.2	196,359	1.9	(68,889)	(35
3	Land Vehicle Hulls	890,309	8.3	841,094	8.2	49,215	5
4	Railway rolling stock	1,002	0.0	676	0.0	326	48
5	Aircraft	1,904	0.0	2,151	0.0	(248)	(11.
6	Sea, lake and river vessels	6,065	0.1	5,927	0.1	137	
7	Goods in transit	18,693	0.2	16,083	0.2	2,610	16
8	Fire	642,664	6.0	610,123	5.9	32,542	1
9	Other damage to property	639,439	5.9	625,822	6.1	13,616	4
10	Land Vehicle TPL	2,801,128	26.0	2,769,661	27.0	31,467	
11	Aircraft TPL	1,989	0.0	2,056	0.0	(67)	(3
12	Sea, lake and river TPL	9,910	0.1	9,795	0.1	116	
13	General TPL	780,020	7.2	746,191	7.3	33,829	
14	Credit	200	0.0	312	0.0	(111)	(35
15	Bonds	56,065	0.5	57,952	0.6	(1,887)	(3
16	Pecuniary losses	74,534	0.7	71,156	0.7	3,378	
17	Legal expenses	80,884	0.8	86,008	0.8	(5,124)	(6
18	Assistance	211,128	2.0	218,217	2.1	(7,089)	(3
	Total Non-Life business	6,951,661	64.6	6,883,054	67.0	68,607	
	Life business						
I	Whole and term life insurance	1,708,703	15.9	1,618,489	15.8	90,214	4
Ш	Unit-linked/index-linked policies	149,106	1.4	261,126	2.5	(112,021)	(42.
IV	Health	14,146	0.1	13,888	0.1	258	
v	Capitalisation insurance	151,265	1.4	199,394	1.9	(48,129)	(24
VI	Pension funds	1,787,647	16.6	1,299,600	12.6	488,048	3,
	Total Life business	3,810,867	35.4	3,392,497	33.0	418,370	1.
	Total Direct business	10,762,528	100.0	10,275,551	100.0	486,977	
	INDIRECT BUSINESS						
	Non-Life business	488,007	100.0	316,860	100.0	171,147	54
	Life business	158	0.0	27	0.0	132	49)
	Total Indirect business	488,165	100.0	316,886	100.0	171,279	5
	TOTAL PREMIUMS	11,250,693		10,592,437		658,256	ć

In 2022, taxes (borne by policyholders) amounting to €1,037,382k were collected on premiums, along with contributions to the National Health Service amounting to €293,357k

Direct premiums



Non-Life insurance business

During 2023, two significant phenomena characterised premium performance:

- the monthly split, a form of free instalment plan introduced for customers on the main UnipolSai products;
- the **UniSalute 2.0 project**, involving the sale by the UnipolSai agency network of **UniSalute** brand Health products, therefore channelling a portion of premiums towards the Group's specialist Company.

Direct premiums at 31 December 2023 amounted to $\leq 6,951.7m$, up by 1.0% compared to 2022, due to MV growth, which closed at +2.2%, while the non-MV segment closed down by 0.4%. The effects of monthly instalment plans had a greater impact on the MV classes. Also considering indirect business, premiums acquired during the year amounted to $\leq 7,439.7m$ ($\leq 7,199.9m$ in 2022).

In the MV segment, growth regarded both MV TPL, where the increase in the average premium offset the reduction in the portfolio, as well as the Land Vehicle Hulls class.

In the non-MV segment, growth in premiums was basically widespread across the main classes, with the exception of Health, the reduction of which resulted in the decline of the entire segment.

With regard to claims reported, 2,310,417 claims were received during the year with reference to all Non-Life classes, an increase of 7.9% compared to those received in 2022 mainly due to hail events that occurred in the month in July, exceptional in terms of both frequency and magnitude.

In 2023, the Claims Area managed 1,405,324 claims reported during the year for the Company (of which roughly 72% have already been settled with payment) in addition to 406,836 claims from previous years outstanding at 1 January or reopened (of which nearly 67% already settled with payment).

"Fault" claims (Non-Card, Debtor Card or Natural Card) totalled 494,312, down by 1.6% (502,475 in 2022).

Claims that present at least a Debtor Card claims handling totalled 298,345 (+4.4%) compared to the same period in the previous year.

Handler Card claims were 367,020 (including 80,847 Natural Card claims, claims between policyholders at the same company), up by 3.3%. The settlement rate in 2023 was 78.1%, down from the same period of last year (78.9%).

The weight of cases to which the Card agreement may be applied (both Handler Card and Debtor Card claims)³ out of total cases (Non-Card + Handler Card + Debtor Card) in 2023 was equal to 85.3% (82.6% in 2022).

The change is largely due to the entry into the CARD regime as of 1 January 2023 of some foreign companies that previously did not participate in the direct compensation scheme. The different management of claims involves a reassignment between Non-Card and Card claims.

The average cost (amount paid plus amount reserved) for claims reported and handled (including claims incurred but not reported) increased by 1.5% in 2023 (+4.5% in 2022). The average cost of the amount paid out rose by 3.5% (+5.2% in 2022).

The table below, regarding Italian direct business and for the main classes concerned, illustrates the claims settlement rate at 31 December 2023 and the comparison with 31 December 2022, obtained by comparing the number of claims paid out to the number of claims reported in the period or set aside at the end of the previous year, net of those cancelled as they were not followed up on.

Class	Curi clai		Prior-year claims		
	2023	2022	2023	2022	
Accident	62.4	62.7	71.0	63.2	
Health	82.0	84.4	68.9	72.4	
Land Vehicle Hulls	75.3	82.2	87.5	88.4	
Fire	49.4	70.6	67.9	70.2	
Other damage to property	67.7	76.3	79.5	82.6	
General TPL	63.2	64.3	42.9	41.3	
Motor TPL under management (NC+HC) *	75.6	75.9	57.4	55.0	
"Non-Card" Motor TPL	64.2	64.7	45.1	42.8	
"Handler Card" Motor TPL	78.1	78.9	68.5	66.6	
"Debtor Card" Motor TPL	73.7	73.4	72.5	73.4	

Percentage amounts

* (NC = No Card - CG= Handler Card)

Overall, charges relating to claims for the current and previous years, net of reinsurance, came to \in 4,947.6m, and rose compared with 2022 (+14.6%).

³ "Debtor Card claims" are those claims managed by other companies for which their policyholders are fully or partially liable, and are settled through a specific clearing house set up at CONSAP.

[&]quot;Handler Card claims" are those managed by companies whose policyholders are not liable, either fully or partially. In these cases, the company receives a lump-sum repayment from the counterparty's insurance company. Lastly, Non-Card claims are those which do not fall within the Card agreement.

With regard to Italian direct business, claims paid from the current and previous years resulted in an outlay (net of coinsurers' share and recoveries, including appraisal costs) of \leq 4,218.4m, an increase of \leq 284.3m compared with 2022 (+7.2%).

Total Non-Life technical provisions reached \in 14,625.4m at the end of the year, an increase of \in 1,561.8m (+12.0% compared with 31/12/2022), amounting to 196.6% of premiums acquired (181.4% at 31/12/2022).

Operating expenses in the Non-Life business, including acquisition and collection commissions and other acquisition costs and administrative expenses, amounted to \notin 2,082.1m compared with \notin 2,090.7m in 2022. The impact on premiums earned - direct business came to 29.3% (30.6%⁴ in 2022).

The technical result showed a positive balance of $\leq 428.0 \text{ m}$ ($\leq 433.9 \text{ m}$ in the previous year). The transfer of the share of net gains on investments came to $\leq 455.5 \text{ m}$, compared with $\leq 120.6 \text{ m}$ in the previous year. Below we provide information on the technical performance of the main classes.

		Claims Paid			Claims Reported				
Amounts	s in 6k	2023	2022	% Variation	2023 Number	2022 Number	% Variation		
Amounts	Italian Direct Business -				Number	Number			
CLASS	Non-Life business								
1	Accident	276,695	263,146	5.1%	83,857	80,724	3.9%		
2	Health	142,061	160,549	(11.5)%	402,964	417,017	(3.4)%		
4	Railway rolling stock	5,533	153	3522.2%	1	2	(50.0)%		
5	Aircraft	6,279	293	2046.6%	26	27	(3.7)%		
6	Sea, lake and river vessels	4,777	6,823	(30.0)%	388	384	1.0%		
7	Goods in transit	4,525	3,634	24.5%	2,078	1,663	25.0%		
8	Fire	534,641	303,543	76.1%	114,299	55,123	107.4%		
9	Other damage to property	363,055	348,489	4.2%	229,378	203,818	12.5%		
11	Aircraft TPL	515	315	63.5%	21	18	16.7%		
12	Sea, lake and river TPL	6,989	8,155	(14.3)%	1,011	1,018	(0.7)%		
13	General TPL	343,488	356,239	(3.6)%	87,377	83,524	4.6%		
14	Credit	235	(4)	5880.3%	1		0.0%		
15	Bonds	2,178	13,674	(84.1)%	486	318	52.8%		
16	Pecuniary losses	30,711	27,577	11.4%	27,882	41,301	(32.5)%		
17	Legal expenses	15,290	12,899	18.5%	8,045	8,052	(0.1)%		
18	Assistance	106,168	96,601	9.9%	441,763	417,958	5.7%		
	TOTAL NON-MV BUSINESS	1,843,140	1,602,084	15.0%	1,399,577	1,310,947	6.8%		
10	Land Vehicle TPL	1,791,936	1,827,083	(1.9)%	494,312	502,475	(1.6)%		
3	Land Vehicle Hulls	583,372	504,964	15.5%	416,528	327,810	27.1%		
	TOTAL MV BUSINESS	2,375,307	2,332,047	1.9%	910,840	830,285	9.7%		
	TOTAL NON-LIFE BUSINESS	4,218,447	3,934,132	7.2%	2,310,417	2,141,232	7.9%		

⁴ The value of the expense ratio for the previous year was restated, for consistency with the new calculation method applied starting from 2023, which for the Non-Life segment relates operating expenses to premiums earned rather than premiums written in order to avoid distortions as a result of the initiation of monthly premium instalment plans.

Accident

Direct premiums $\in 608.3m(-2.4\%)$ Number of claims reported 83,857(+3.9%) Claims paid out $\in 276.7m(+5.1\%)$ Charges relating to claims $\notin 313.5m(+4.0\%)$

The **Accident** class closed the year 2023 with premiums down. This phenomenon is particularly evident in the retail sector, where the difficulties deriving from the macroeconomic context, along with the high rate of inflation, caused a significant contraction in insurance spending capacity.

All of this was reflected, as concerns policyholders, in increasingly greater recourse to monthly premium payments on standardised products, which slows down incoming cash flows, in addition to giving up all insurance coverage not seen as a priority, such as policies covering traffic accidents.

Therefore, there is a negative balance between the number of contracts acquired and those that expired, also considering that the various sales initiatives implemented have only partially managed to support development and retention.

In the collective risk coverage segment, on the other hand, higher collections were recorded, also due to some acquisitions and coverage reforms of significant customers.

The total cost of claims and the number of claims recorded a widespread increase in both standardised products and in collective agreements with greater volume and economic value.

Despite the trends described above, the class confirmed a largely positive technical balance.

Health

Direct premiums $\in 127.5m(-35.1\%)$ Number of claims reported 402,964(-3.4%) Claims paid out $\in 142.1m(-11.5\%)$ Charges relating to claims $\in 115.8m(-24.3\%)$

The reduction in premiums already recorded starting in the first half of the year was due to the consolidation of the UniSalute 2.0 project, which involved the centralisation of the health portfolio with UniSalute, the Group's specialist company. The effect was more evident in relation to the Agricultural Funds characterised by a significant volume of collections and for which the transfer from UnipolSai to UniSalute was planned in 2023, while the other collective agreements will be transferred to UniSalute during 2024.

On the retail portfolio the decrease was confirmed as more gradual.

With regard to claims, the non-proportional decrease in claims was due on the one hand to the management of late claims referring to the first reimbursement policies transferred to UniSalute and on the other to the increase in the frequency of specialist claims, visits, diagnostics and dentistry, characterised by a low average cost. This resulted in a decrease in the total cost, with an ensuing slight improvement in the technical balance of the class.

Land Vehicle Hulls

Direct premiums $\in 890.3m (+5.9\%)$ Number of claims reported 416,528 (+27.1%) Claims paid out $\in 583.4m (+15.5\%)$ Charges relating to claims $\in 724.3m (+29.9\%)$

Premium income in 2023 was significantly influenced by the introduction of the new monthly instalment plan, net of which there would have been a double-digit growth trend. This increase was significantly caused by the higher average premium of some significant guarantees, including Natural Events, Kasko (Comprehensive), Collision and Socio-Political Events.

The number of claims and the associated costs were up in part due to a gradual recovery in the claims frequency, accompanied by an increase in the average cost that is involving certain guarantees but, above all, due to weather, flood and hail events, which have heavily affected the class and resulted in a negative technical balance.

Fire

Direct premiums $\notin 642.7m(+5.3\%)$ Number of claims reported 114,299 (+107.4%) Claims paid out $\notin 534.6m(+76.1\%)$ Charges relating to claims $\notin 1,248.0m(+189.7\%)$

The Fire class recorded a particularly negative result in 2023.

Against the significant growth in premiums, which is confirmed substantially due to portfolio tariff adjustments, there was a considerable increase in claims, both the number of claims reported and the amounts, which mainly concerned losses deriving from atmospheric and flood phenomena occurring during the year: in particular, the floods that struck Romagna in May and Tuscany in November, as well as the exceptionally violent and extensive atmospheric phenomena that in the final ten days of July affected Lombardy, Veneto and the central Adriatic coast.

Other Damage to Property

Direct premiums $\in 639.4m (+2.2\%)$ Number of claims reported 229,378 (+12.5%) Claims paid out $\in 363.1m (+4.2\%)$ Charges relating to claims $\in 527.6m (+48.7\%)$

There was a slight increase in **Other Damage to Property** premiums. The Construction segment maintains a growth trend due to the increase in premiums of policies covering public tenders, especially within the scope of the NRRP. With regard to claims, the increase in both the number of reported claims and the cost is mainly attributable to losses deriving from atmospheric phenomena that particularly affected the Technological Risks and Hail sectors, resulting in the deterioration of the class's result.

Land Vehicle TPL

Direct premiums €2,801.1m (+1.1%) Number of claims reported 494,312 (-1.6%) Claims paid out €1,791.9m (-1.9%) Charges relating to claims €1,939.0m (-7.1%)

The measures to recover the margins of the class, applied from the end of 2022, have allowed for a significant reversal of the downward trend in the average premium that has characterised the business over the last 10 years. The rise in the average premium, which accelerated in the second half of 2023, made it possible to increase premiums which, net of the effect of monthly instalments, would have reached an even higher value.

The growth in premiums concerned both the individual policies segment, due to the increase in the average premium, and the fleet segment, in which the increase in the insured fleet of some major customers had an effect.

The gradual return to post-pandemic normality did not result in an increase in the claims frequency, which even marked a reduction compared to 2022, with an ensuing decrease in the number and cost of claims, despite the higher average cost deriving from inflationary pressures and recent case law guidelines on minor injuries and the quantification of family member losses on claims with fatalities.

The factors described above caused an improvement in the class's technical result.

Other TPL

Direct premiums \in 780.0m (+4.5%) Number of claims reported 87,377 (+4.6%) Claims paid out \in 343.5m (-3.6%) Charges relating to claims \in 194.7m (+46.9%)

The increase in **Other TPL** premiums was widespread across the various sectors, with the exception of Public Entities and those sectors with activities linked to certifications for the 110% Superbonus. The resumption of post-pandemic activities led to an increase in the number of claims and the relative cost, which in any case did not jeopardise the positive result of the class, also considering the careful risk selection policy.

Credit and Bonds

Direct premiums \in 56.3m (-3.4%) Number of claims reported 487 (+53.1%) Claims paid out \in 2.4m (-82.3%) Charges relating to claims - \in 2.0m (+87.1%)

The year 2023 saw a reduction in the premium flow mainly due to the release of numerous policies taken out in previous years, in addition to the careful and selective underwriting policy, which favours assistance to the Company's well-established customers, subject to the maintenance of a satisfactory credit rating.

During the year, the upward trend in the number of new claims already observed in the first half of the year was confirmed, while settlements saw a sharp drop due to the elimination of the specific early 2022 situation relating to the payment of energy sector claims. Recovery/compensation actions continued with respect to policyholders in relation to claims opened in previous years. Reserving remained oriented to criteria of particular prudence and there were some positive developments of disputes established in the past.

In the Credit segment, the Company operates only on request of customers without carrying out any commercial initiatives. Premiums in this class were therefore confirmed to be completely marginal.

Financial losses

Direct premiums \in 74.5m (+4.7%) Number of claims reported 27,882 (-32.5%) Claims paid out \in 30.7m (+11.4%) Charges relating to claims \in 13.7m (-72.1%)

The growth in premiums mainly concerns the coverage of risks linked to companies, in particular in the Tourism sector, while the coverage of MV risks was down slightly, also in this case due to the monthly instalment plans.

The decrease in claims reported was due to MV Glass guarantees, which in 2023 were attributed to the Land Vehicle Hulls class, with a resulting decrease in the relative costs, accentuated by the improvement in the corporate segment, burdened by quite large claims in 2022.

The technical result returned to positive territory as a result of the trends observed above.

Legal expenses

Direct premiums $\in 80.9m(-6.0\%)$ Number of claims 8,045(-0.1%)Claims paid out $\in 15.3m(+18.5\%)$ Charges relating to claims $\in 15.0m(+1.3\%)$

The class closed with premiums down in the MV segment where, in addition to the effect of the contraction due to monthly instalment plans, the increase in the prices of other guarantees led to a reduction in the MV portfolio. With regard to claims, there was stability in the amount reported and a slight increase in cost, which in any case did not compromise the positive results of the class in terms of profit margins.

Assistance

Direct premiums \in 211.1m (-3.2%) Number of claims reported 441,763 (+5.7%) Claims paid out \in 106.2m (+9.9%) Charges relating to claims \in 102.9m (+0.5%)

The decline in premiums issued in 2023 can be attributed to the monthly split of the premium, which mainly concerned the MV business and therefore all guarantees linked to driving; net of this effect, there would have been substantial stability in the volume of premiums.

The return to normality post-pandemic also affected the claims rate of the Assistance guarantee, which is recovering, but with substantially stable costs that allow the class to confirm and improve upon the good levels of profitability achieved.

Goods in Transit

Direct premiums $\in 18.7m (+16.2\%)$ Number of claims reported 2,078 (+25.0%) Claims paid out $\in 4.5m (+24.5\%)$ Charges relating to claims $\in 6.2m (+12.3\%)$

In 2023 growth was confirmed in premiums, due to the positive influence of commercial development actions and synergies with other classes.

The loss ratio was up but basically aligned with the development of the business, keeping the class loss ratio and profitability stable.

Marine Vessels

Direct premiums $\notin 6.1m (+2.3\%)$ Number of claims reported 388 (+1.0%) Claims paid out $\notin 4.8m (-30.0\%)$ Charges relating to claims $\notin 2.6m (-58.0\%)$

The **Marine Vessels** class confirmed the increase in premiums observed during the year. The portfolio mainly consists of leisure vessels and some quotas relating to commercial vessel risks.

The claims rate of the class was substantially stable due to a significant decrease in both claims settled and total charges. The class still presented some critical issues, but the improvement in the result showed the first positive signs linked to the actions taken to recover profitability.

The new Non-Life Products

In the <u>MV TPL and Land Vehicle Hulls</u> segment, starting from February 2023, the new **Unibox Smart Drive** device was marketed, a new telematics solution that for proper operation involves interaction via Bluetooth between the device to be positioned autonomously on the windscreen and a specific App to be installed on the smartphone. In addition to in-vehicle safety services, with the detection of road accidents above a certain level and the subsequent dispatch of help, the App also provides the possibility of monitoring CO₂ levels and the fuel saved during the year by virtue of the driving style adopted. The initiative, included in the Data Driven Omnichannel Insurance guideline of the "Opening New Ways" Plan, enhances the widespread and advanced use of Data and Analytics to consolidate the technical and distribution excellence of the Company, through an extremely innovative insurance product.

In 2023, a number of tariff review measures were adopted for the <u>MV</u> price list, in continuity with the manoeuvre already initiated at the end of 2022, aimed at pursuing technical excellence in the Non-Life MV business and guaranteeing adequate levels of development and margins. As of September 2023, the new **Customer Life Time Value** (CLTV) indicator developed by UnipolSai has been used to assess the prospective value of each customer by analysing both their profit margins and their retention and propensity to purchase other policies in the future: customers with a higher CLTV will be able to take advantage of lower MV TPL rate increases.

With regard to the <u>Non-MV</u> segment, UnipolSai expanded the range of products for the protection of companies. The month of January 2023 saw the launch of **UnipolSai Condominio Più**, the solution capable of responding flexibly to the needs of different condominium contexts thanks to a modular and scalable offer.

In January 2023, the new **Scudo Cyber** product was also unveiled, the first stand-alone cyber product to complete the range of digital covers aimed at small and medium-sized enterprises, professional firms and the third sector and offer the possibility of customising all cover depending on specific customer requirements. It also includes the Quick Recovery service, which makes it possible to use the intervention of the Cyber Incident Response Team to limit or avoid the aggravation of the damage, without any advance payment or deductible.

From April 2023, note the new **UnipolSai Focus Commercio** product, intended for commercial activities and services, which offers dedicated cover for car repairers, service stations and the catering trade; insurance cover is also provided for professional and consulting firms. The main innovation of the product lies in the architecture of the individual sections, divided into a more streamlined and therefore more accessible basic offer, enriched by supplementary and additional guarantees.

As of September 2023, it is also worth mentioning the new **UnipolSai Focus Impresa** product, intended for small and medium-sized enterprises to cover the risks associated with the performance of industrial and craft-trade business activities and for owners of construction companies. The main innovation of the new product lies in the architecture of the individual sections, divided into a more streamlined and more accessible basic offer, enriched by supplementary guarantees and additional conditions that make it possible to build a complete package based on the needs of the insured company. The main innovations include the introduction of the Environmental Damage Section, which makes available the know-how and advice of expert professionals in the environmental sector, such as technical consultants and reclamation and emergency service companies, to the insured party through the "Pool Ambiente" Consortium.

Life business and Pension Funds

Total premiums (direct and indirect business) for 2023 came to €3,811.0m, up considerably compared with the previous year (+12.3%).

The following table shows the breakdown into individual and collective policies and between periodic premiums and single premiums of direct premiums acquired during the year, which totalled \leq 3,810.9m:

	FY	FY	Variation 2023/2022		
Amounts in €m	2023	2022	amount	%	
Direct Business					
Individual	1,490.6	1,569.9	(79.3)	(5.1)	
Group	2,320.2	1,822.6	497.7	27.3	
Total	3,810.9	3,392.5	418.4	12.3	
Periodic premiums	657.4	664.6	(7.3)	(1.1)	
Single premiums	3,153.5	2,727.9	425.6	15.6	
Total	3,810.9	3,392.5	418.4	12.3	
Ministerial Class					
Class	1,708.7	1,618.5	90.2	5.6	
Class III	149.1	261.1	(112.0)	(42.9)	
Class IV	14.1	13.9	0.3	1.9	
Class V	151.3	199.4	(48.1)	(24.1)	
Class VI	1,787.6	1,299.6	488.0	37.6	
Total	3,810.9	3,392.5	418.4	12.3	

The individual policies segment showed a decline of 5.1% compared to 2022, while collective policy premiums showed an increase of 27.3% compared to the same period of the previous year due to acquisition of the new Class VI pension funds (+37.6%). The growth in total premiums mainly concerns single premiums (+15.6%).

In an unfavourable market context, in addition to the excellent Class VI result, there was an increase in Class I premiums (+5.6%) and an increase in Class IV premiums (+1.9%).

The decline in first year premiums compared with the previous year (-18.8%) can be attributed primarily to the drop in premiums from Class I products (-16.7%).

Operating expenses, including acquisition and collection commissions and other acquisition costs and administrative expenses totalled $\leq 159.2m$ (up by 1.0% compared to 31/12/2022), with a 4.2% impact on premiums written - direct business (4.7% in the previous year), basically in line with the previous year.

The amounts paid (direct and indirect business) came to a total of \in 3,177.9m, an increase by 21.3% compared with the previous year, broken down as follows:

Amounts in €m	2023	2022	% Variation on 2022
Class I	1,931.1	1,489.1	29.7
Class III	102.9	67.5	52.4
Class IV	0.2	0.2	n.s.
Class V	546.3	457.5	19.4
Class VI	597.3	605.4	(1.3)
Total	3,177.9	2,619.8	21.3

During 2023, there was an increase in the amounts paid in Class I (+29.7%) and Class III (52.4%); the increase recorded in Class V (+19.4%) was caused in particular by the settlement during the current year of significant capitalisation policies that had expired.

The following table shows the breakdown of the amounts paid according to the reason for payment, compared to the previous year.

Amounts in €m	2023	2022	% Variation on 2022
Capital and annuities accrued	422.5	447.3	(5.5)
Surrenders and advances	2,535.0	1,940.4	30.6
Claims	215.5	226.6	(4.9)
Settlement expenses	5.0	4.8	3.2
Indirect business	(0.1)	0.5	(118.6)
Total	3,177.9	2,619.8	21.3

The market context had an impact on the performance of surrenders, highlighting a significant increase (+30.6%), mainly attributable to traditional products. It should be noted that, before 2022, the incidence of surrenders was generally at minimum levels, both for UnipolSai and for the entire market, thanks to the extended phase of low interest rates and the attractive returns offered by Segregated Funds. In 2023, on the other hand, we witnessed a significant alteration in the financial context, with interest rates and inflation experiencing strong and rapid growth and a resulting gradual increase in surrenders, already observed starting from 2022, especially in traditional products (Classes I and V).

In the analysis by settlement type, on the other hand, there was a decrease in maturing capital (-5.5%) following the expiry of benefits in the portfolio, and a decrease in claims (-4.9%), already recorded in 2022 after a 2021 characterised by events associated with the COVID-19 pandemic.

Technical provisions for the direct and indirect portfolios came to \in 33,470.1m, an increase of 4.6% compared with the previous year.

The technical account result shows a positive balance of $- \notin 205.3$ m, compared to a negative $- \notin 126.8$ m in the previous year, impacted by the lower financial profitability linked to market trends.

Pension Funds

UnipolSai has continued to maintain its considerable position within the supplementary pension schemes market. In the first few months of 2023, following selections in which the Company participated in the second half of 2022, three mandates with guarantee were activated (Pegaso, Fondemain and Fopen) for €443.7m of assets managed at 31 December 2023; also in the first quarter of 2023, a new mandate without guarantee was launched with the Banco di Sardegna Pension Fund (Equities segment, for an amount at year end of €2.2m). During the second quarter of 2023, the UBI Pension Fund with guarantee was merged into the Intesa San Paolo Pension Fund, while the management of the guaranteed segment of the Prevaer Pension Fund began in the third quarter (at 31/12/2023 resources amounted to €83.1m). In addition, in the fourth quarter of 2023, management began of the guaranteed segment of the Fonchim Pension Fund, for an amount of €286m.

The Company managed a total of 28 Occupational Pension Fund mandates at 31 December 2023 (22 of them for accounts "with guaranteed capital and/or minimum return").

Resources under management totalled €5,833.9m (€5,186.7m with guaranteed capital).

The assets of the open pension fund "UnipolSai Previdenza FPA" amounted to €900.4m; the fund has 40,158 members.

The new Life Products

In 2023, a new version of the Class I investment product, UnipolSai Investimento Garantito, was marketed. The restyling of the product includes a Basic version open to all customers and a Fidelity version dedicated to the reinvestment of amounts from settlements of benefits of other insurance contracts.

The new version of the product includes an update of the cost structure on the premium, the overperformance commission and the financial guarantee, recognised only in the event of death or on maturity.

Starting from April, a campaign was launched on the product, aimed at customers who bring in new liquidity, which offers a discount on the management fee.

Starting from halfway through the year, the new individual product UnipolSai Rendita was marketed in the two forms of immediate life annuity and immediate annuity with return of premiums to further supplement the offer.

In July 2023, the single-premium multi-segment product Investimento GestiMix was restyled. The new product maintains the same technical characteristics as the previous one, except the reference segregated fund is replaced with the newly established "PlusValore UnipolSai". Also for this product, together with the multi-segment product Investimento MixSostenibile, sales campaigns began in July that under certain conditions allow the application of a lower commission for the part referring only to the Segregated Fund.

Starting in October 2023, a new version of the Investimento Garantito product was marketed, in which the reference Segregated Fund was changed and the percentage costs were eliminated in the version from reinvestment. When the new version of the product was launched, a sales campaign began which, under certain conditions, allows for the application of a lower management fee.

Also as of October 2023, the Previdenza Futura product (individual pension plan) was updated, with a reduction in percentage loading on payments made starting from 18 October 2023 for enrollees up to the day before reaching the age of 26.

In October, marketing began of a new version of the capitalisation product, Investimento Capital, open to all customers. The main changes introduced concerned reduced loading, the introduction of additional payments, the revision of the management fee and the updating of redemption penalties. When the product was released, a campaign was launched that offered a reduction in the management fee for customers who bring in new liquidity.

Sales and settlement organisation

Structure of the sales organisation

At 31 December 2023, the agency network comprised 1,991 agencies (2,117 at 31/12/2022), of which 1,986 private agencies and 5 corporate agencies, employing 3,643 agents.

The main measures taken to support the business included:

- the implementation of sales campaigns, incentives and tenders aimed at supporting the rise in the average MV TPL premium, the reform aimed at improving the quality of the portfolio in the General Classes and the new Health and Life business, particularly in the Protection (TCM and LTC) and Investment segments;
- the implementation of specific sales campaigns dedicated to the Specialist Network of agencies, consisting of nearly 2,000 salespeople, of which over 1,100 Family Welfare Specialists, 650 Business Specialists and about 200 long-term rental specialists;
- the introduction of the first 750 agency omnichannel representatives, a new specialist responsible for promoting the evolution of the agency omnichannel distribution model, enhancing the opportunities deriving from the operations of customers and prospects on digital channels;
- the consolidation of omnichannel sales methods, developed on products to insure the home, pets and trips: customers or prospects can calculate a quote directly online (on the website and App), and purchase the policy or choose to contact an agency for consulting and the finalisation of the contract. Prospects can also sign the contract through the Contact Centre channel, active since April 2023. For these products and for the MV product, agencies can issue a quote and make it available to the customer in their Reserved Area for subsequent purchase. In 2023, over 42k policies were sold using these methods, which were then assigned to the agencies;

- the intensification of communication activities in favour of the online renewal of expiring policies, which generated the online payment of 263,428 receipts through digital channels in 2023, recording an increase of 43% compared to 2022. The retention rate reached 82.2% for MV policies viewed online and 95.2% for the General Classes;
- the improvement in the customer contactability rate, which at 31 December 2023 reached 75.2% of the total number of active customers in the private and corporate channel and allowed for a slight increase, of approximately 7%, in the number of commercial communications sent to customers compared to the same period of 2022.
- the further evolution of the UnipolSai website and App to manage, increase and improve the services offered to our customer base, which has remained stable, with just over 5m customers registered in the Reserved Area, with relative access to the Customer App;
- the signing of the new UnipolSai 3.0 Agreement with the agency network, which introduces, among its main new features, an innovative system for the distribution of commissions between the channels, MV commissions linked to specific parameters and a new incentive system for Health.

Settlement structure

The Claims Area of UnipolSai Assicurazioni conducts settlement activities for the classes MV, General TPL (including Legal Expenses and Tourism), Accident and Property (Fire, Theft, Technological Risk, Mechanical Breakdowns and Other Damage to Property).

For specific types of claims (e.g. Bonds, Transport, Hail, Assistance), settlement is assigned to centralised structures reporting to the Insurance General Directorate or to external providers (mainly under specific brokered contracts), while in the Health class, settlement is assigned to UniSalute, a Group company that specialises in the Healthcare sector.

The following actions were carried out in 2023 to boost the efficiency of settlement processes:

- **Telematics**: the project launched in partnership with UnipolTech continued, aiming to improve the effectiveness of the boxes and increase the available dataset. With a view to the evolution of the electronic settlement process and the innovative use of the information provided by the black box for MV claims, from the end of June 2023 information in the electronic data present in the Unico platform was also integrated into Liquido, in order to provide the adjuster with more information available directly on the settlement instrument, for each applicable claim. Claim liability predictive models are also constantly improving in order to improve the verification by the adjuster of consistency between statements made and the actual dynamics of the event; as of the end of 2023, these models were further refined with the introduction of geospatial features that further boost prediction accuracy. The optimisation of the Real Time claims management process continued, which envisages the opening of a claim from the moment of a crash detected in black box data, at the same time triggering initial contact with the policyholder and anticipating the information collection stage.
- Atmospheric event detection tool: the "Lorentz" tool for detecting the intensity of atmospheric events was improved. It initially focused on precipitation intensity (up to hail), but has now been enhanced with additional maps that also represent the presence and intensity of wind phenomena and waterway flooding. These data, associated with telematics information, contribute to optimising claims management in terms of speed and accuracy in determining what took place and fault, as well as limiting the average cost.
- **CPM/SPM**: the Medical Report Centre (CPM) is a service offered to the injured customer with non-severe injuries (MV, Accident or General TPL), who is given the option to perform the medical-legal examination directly at the offices of the Company and then to be paid promptly. The process was optimised for the booking of the visits by enhancing the customer's contract service and introducing the use of an electronic agenda. In addition to the CPMs located in the Territorial Settlement offices, covering particularly vast areas or with a high incidence of examinations, the Company relies on Medical Booking Services (Servizi di Prenotazione Medica, SPM), where the service is instead performed directly at the doctor's office of the independent expert, where the adjuster also goes. In order to improve the customer experience by offering innovative services, it is now possible to make direct CPM and SPM bookings from the UnipolSai App. At the end of 2023, geographical coverage was guaranteed by 83 CPMs and 413 SPMs.

- Claims with injuries: a series of actions continued to be taken to optimise the management of claims with injuries
 through the creation of a number of tools and procedures, which strengthened data use to identify injury
 type/severity and optimise the injury management and reserving process (first for MV TPL claims and as of the
 second half of 2023 for General TPL Accident claims as well). The MV Territorial Settlement network was also
 reorganised, with the creation of a pool of adjusters specialised in the management of claims with injuries. The
 reorganisation of the approved representatives medical network continued in 2023, with about 100 new doctors
 under 40 to generate the turnover necessary to also renew procedures for the management of claims with injuries.
- General Classes (GC) Direct Repair: the project for the creation of a network of Company craftsmen is under way, with the creation of UnipolHome, to favour the evolution of the current GC Direct Repair model to a more structured one, with full supervision by the Company. The ultimate goal of this action is to achieve benefits in terms of cost and service on Property settlement. UnipolHome, with a network of trusted repair specialists, will gradually take over the following activities throughout the country:
 - ✓ search and selection of direct repair companies;
 - ✓ management and control of the Repair Specialists Register;
 - ✓ operational management of the assignment of engagements;
 - ✓ provision of the direct repair service through the selected companies.
- MV and Property Customer Journey: the review of the Customer Journeys of customers who suffer an MV or
 Property claim is another of the priorities of the current Strategic Plan. Customer data and digital data collected
 during and after the claim using new technologies will be used to set up personalised interventions that will
 guarantee a multichannel, simple and rapid experience that keeps pace with the times, thus impacting average cost
 containment as well as the Company's reputation.
- Anti-Fraud Engine: activities continued for the improvement of the criteria adopted to identify fraud, guaranteeing an adequate system for combatting fraudulent phenomena through the evolution of the anti-fraud engine and the platform created for the management of relationship charts, which makes it possible to identify the correlation between events and parties and easily perform advanced searches in order to support investigations.
- Reimbursements: lastly, in 2023 the model for the management of reimbursements was revised, changing the part
 for their identification and collection and business model evolution to guarantee a continuous improvement of
 results for the Company.

Operating and settlement expenses

Overall, operating expenses, which include acquisition and collection commissions and other acquisition costs and administrative expenses, amounted to $\notin 2,322.7m$ compared with $\notin 2,331.6m$ in 2022 (respectively $\notin 2,241.3m$ and $\notin 2,248.4m$ net of commissions received from reinsurers), a decrease of 0.4% compared with 31 December 2022. The incidence of acquisition costs on premiums, at 16.3%, was down compared to last year (17.6%). This reduction was mainly attributable to higher Life premiums, while the reduction in absolute values refers to the Non-Life business, which on one hand recorded an increase of $\notin 35.9m$ for indirect business, that was than offset by a decrease in both fixed and variable remuneration attributed to direct business intermediaries.

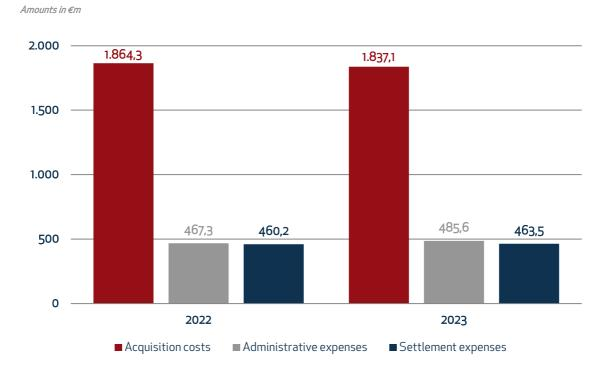
Net operating expenses in the Non-Life business (direct and indirect), including acquisition and administrative expenses, amounted to $\leq 2,082.1$ m compared with $\leq 2,090.7$ m at the end of the same period of 2022. The impact on premiums earned - direct business came to 29.3% (30.6%⁵ in 2022). The increase recorded was mainly attributable to the Non-Life business.

In the Life business, net operating expenses amounted to $\leq 159.2m$ (up by 1.0% compared to 31/12/2022), with an incidence on direct premiums written of 4.2%, a decrease of 4.7% compared to the previous year, mainly due to the increase in the volume of premiums, as mentioned above.

⁵The value of the expense ratio for the previous year was restated, for consistency with the new calculation method applied starting from 2023, which for the Non-Life segment relates operating expenses to premiums earned rather than premiums written in order to avoid distortions as a result of the initiation of monthly premium instalment plans.

Settlement expenses in the Non-Life and Life businesses came to \leq 463.5m, slightly up on the figure recorded in 2022 (\leq 460.2m).

Operating expenses (acquisition costs and administrative expenses) and settlement expenses



Acquisition and collection commissions and other acquisition costs totalled \in 1,837.1m (\in 1,864.3m in 2022) and other administrative expenses came to \in 485.6m (+3.9%), with impacts on premiums of 16.3% and 4.3%, respectively (17.6% and 4.4% in 2022).

Reinsurance

Indirect business

Total premiums of inwards reinsurance acceptances reached a total of \leq 488.2m at 31 December 2023 (\leq 316.9m at 31/12/2022), nearly entirely attributable to the Non-Life business.

In the Non-Life business, the values refer mainly to the treaty entered into starting from 2020 with the subsidiary UniSalute, which calls for the proportional ceding of 50% of Health and Accident business. More generally, indirect business refers to acceptances from Group companies and in particular from the subsidiaries Unisalute for \leq 396.5m and Linear for \leq 23.8m.

Reinsurance ceded

With regard to the risks underwritten in the Non-Life business, the reinsurance strategy proposed the same cover in place in 2022, maximising the effectiveness of the main non-proportional treaties. The following cover was also acquired:

- excess of loss treaties for the protection of MV TPL, General TPL, Fire (by risk and by event), Land Vehicle Hull Atmospheric Events, Theft, Accident and Transport portfolios;
- stop loss treaty for the Hail class;
- proportional treaties for: Technological risk (C.A.R. Contractors' All Risks -, Erection all Risks and Decennale Postuma - Ten-year Building Guarantee), Bonds (the retention of which is then protected by a "risk attaching" excess of loss), Aviation (Accident, Aircraft and TPL, the retention of which is protected by a "loss attaching" excess of loss), Legal Expenses, "D & O" and "Cyber" third-party liability.

To minimise counterparty risk, reinsurance coverage continued to be spread out and placed with the major professional reinsurers that have been given a high credit rating by major rating agencies, in order to provide a comprehensive and competitive service. As regards Legal Expenses and part of Transport risks, these were instead ceded to specialised reinsurers and/or specialist Group companies.

Premiums ceded in the Non-Life business amounted to ≤ 278.9 m at 31 December 2023 compared with ≤ 298.8 m in the previous year. The retention ratio in the Non-Life business came to 96.0% at 31 December 2023, slightly up over the previous year (95.7%).

Also in the Life business, the renewal of covers relating to 2023 occurred fully in line with that already in place, therefore the risks underwritten in the Life business are mainly covered with two proportional treaties, one for individual risks and one for collective risks in excess of the risk premium. Retention is protected with a non-proportional cover in excess of loss by event that regards the Life and/or Accident classes. There are also two proportional covers for Long Term Care guarantees, one proportional cover for Individual Serious Illnesses and one for Weighted Risks.

Premiums ceded in the Life business amounted to \in 8.2m at 31 December 2023, up slightly compared with the same period of the previous year (\in 7.9m).

The retention ratio in the Life business came to 99.8% at 31 December 2023, unchanged compared with 2022 (99.8%).

Operations to combat fraud and claims management

Operations to combat fraud

With regard to combating fraud, Italian Decree Law no. 1 of 24 January 2012, converted with amendments into Italian Law no. 27 of 24 March 2012, led to the issue by IVASS of Regulation no. 44 of 9 August 2012, which states that an annual report must be prepared and sent to the Authorities containing the information necessary to assess the efficiency of processes, systems and people in order to guarantee the adequacy of the company organisation in relation to the objective of preventing and combating fraud in the MV TPL class.

The same Decree Law also requires insurance companies to provide an estimate of the reduced charges relating to claims arising from verification of fraud in their Management Report or in the Notes to the Financial Statements annexed to the annual financial statements and to publish it on their websites or using another appropriate form of disclosure.

Pursuant to and in accordance with Art. 30, paragraph 2 of Italian Decree Law no. 1/2012, the estimate of the reduction of charges for claims arising from this activity for 2023 totals approximately €23m.

This estimate consists of the sum of provisions/forecasts of expense for claims to be investigated for antifraud purposes that were settled without follow-up in 2023, regardless of the year when they are generated.

Register of complaints

From January to December 2023 there were a total (pursuant to the provisions of ISVAP Regulation no. 24 of 19 May 2008 and subsequent amendments) of 15,257 complaints for UnipolSai, 14,817 relating to Non-Life business and 440 relating to Life business, with an impact on policies in the portfolio of 0.043%, up by 23.73% compared with 31 December 2022.

13,522 replies had been sent at 31 December 2023, while 1,735 complaints were in the assessment phase. The average response times were 31 days. 5,146 complaints were accepted, 7,141 were rejected and 1,235 were settled.

Disputes

MV TPL claims with cases in civil proceedings pending at 31 December 2023 amounted to 38,803, down by 15% compared to the same period of 2022.

Also in this area, during 2023, disputes relating to 18,275 claims were settled.

Asset and financial management

Investments and cash and cash equivalents

At 31 December 2023 the amount of investments and cash and cash equivalents, net of depreciation of property, plant and equipment and taking account of impairment, equalled €49,894.4m.

The breakdown of commitments is shown in the table below.

Investment cash and cash equivalent

	FY	%	FY	%	Variation 2023	/2022
Amounts in €k	2023	Comp.	2022	Comp.	amount	%
Land and buildings	1,140,849	2.3	1,139,447	2.3	1,402	0.1
Investments in group companies and other investees						
-Shares and holdings	3,775,665	7.6	3,779,981	7.8	(4,316)	(0.1)
-Bonds	70,384	0.1	32,327	0.1	38,057	117.7
-Loans	842,828	1.7	345,136	0.7	497,692	144.2
Total	4,688,876	9.4	4,157,443	8.6	531,433	12.8
Other financial investments						
-Shares and holdings	1,294,103	2.6	1,788,410	3.7	(494,307)	(27.6)
-Mutual investment fund units	4,973,956	10.0	5,107,662	10.5	(133,705)	(2.6)
-Bonds and other fixed-yield securities	29,465,367	59.1	29,821,462	61.4	(356,095)	(1.2)
-Loans	21,474	0.0	21,916	0.0	(442)	(2.0)
-Mutual investment units						
-Bank deposits (1)	9,364	0.0	19,097	0.0	(9,733)	(51.0)
-Sundry financial investments (2)	23,441	0.0	39,858	0.1	(16,418)	(41.2)
Total	35,787,704	71.7	36,798,405	75.8	(1,010,701)	(2.7)
Deposits with ceding companies	378,167	0.8	195,166	0.4	183,001	<i>93.8</i>
Investments benefiting policyholders that bear the risk and investments arising from pension fund management						
-Investment funds and market indices	1,274,330	2.6	1,139,935	2.3	134,396	11.8
-Pension funds	6,087,096	12.2	4,644,464	9.6	1,442,632	31.1
Total	7,361,426	14.8	5,784,398	11.9	1,577,028	27.3
Cash and cash equivalents	537,363	1.1	461,343	1.0	76,020	16.5
TOTAL INVESTMENTS AND CASH AND CASH EQUIVALENTS	49,894,385	100.0	48,536,202	100.0	1,358,183	2.8

(1) Deposits primarily subject to time restrictions exceeding 15 days.

(2) Include premiums for transactions in derivative products.

71.7% of commitments were comprised of investments in bonds and other fixed-yield securities, shares and units of mutual funds and other financial investments. Investments in Group companies and other investees amounted to 9.4%, while investments in properties came to 2.3%. Investments relating to benefits linked to investment funds, market indices and assets from pension fund management accounted for 14.8%. Bank liquidity amounted to 1.1%.

Real Estate Management

The Company's real estate assets at the end of the year amounted to €1,140.8m, up slightly compared with €1,139.4m at 31 December 2022.

During 2023, sales of approximately 10 real estate assets were carried out, including the sale of a mainly residential and tertiary building located in Trieste at Via Carducci 29/a, for \leq 4.8m. Overall, the consideration from the sale of real estate assets during the year amounted to \leq 8.2m, resulting in net capital gains of \leq 1.2m.

During the year, renovations and developments continued on the Company's real estate assets, involving about seventy properties, mainly for office use and located in Turin, Bologna, Milan and outside Milan, for total investments of €44.7m.

Investments in Group companies and other investees

The total amount of the investments in Group companies and other investees totalled \leq 4,688.9m (\leq 4,157.4m at 31/12/2022), of which \leq 3,775.7m refers to shares and holdings of investees (\leq 3,780.0m at 31/12/2022), \leq 70.4m consists of bonds issued by Group companies (\leq 32.3m at 31/12/2022) and \leq 842.8m in loans to Group companies (\leq 345.1m at 31/12/2022).

Details on the investments held and the relevant changes are contained in attachments 6 and 7 of the Notes to the Financial Statements, respectively.

The breakdown of investments by business segment was as follows:

Amounts in €k	2023	2022
Insurance Companies	1,552,492	1,564,249
Banks	478,549	311,667
Financial companies	410,483	710,250
Real estate companies	638,925	620,482
Consortiums	2,713	2,709
Management companies distributing mutual funds	11,407	11,490
Other companies or entities	681,095	559,134
Total	3,775,665	3,779,981

At 31 December 2023, investments rose from €3,780.0m to €3,775.7m, with a decrease of €4.3m compared to 31 December 2022 (-0.1%).

This change was mainly due to:

- purchase from third parties, subscription of the share capital increase and capitalisation of the equity investment held in Società e Salute for €110.4m;
- increase due to the transfer to the long-term segment of the investment held in Banca Popolare di Sondrio for €166.8m;
- establishment and capitalisation of Cronos Vita as part of the "Eurovita" transaction through payments totalling €49.5m;
- capitalisation of Meridiano Secondo for €15m, Cambiomarcia for €13.1m, UnipolPay for €11.2m, I.Car for €6.9m, DaVinci Healthcare for €6m and BeRebel for €5m, DDOR Novi Sad for €5m, UnipolHome for €4m, Nuove Iniziative Toscane for €1.1m, WelBee for €0.8m and Tenute del Cerro Wines for €0.2m;
- waiver of the receivable deriving from the €8m shareholder loan granted to the subsidiary Cambiomarcia, with allocation to capital contributions and the resulting increase in reserves in the amount of €8.1m;

- disbursement of the price adjustment on the investment in Tantosvago by way of price adjustment, as set forth in the purchase agreement relating to that equity investment for €5.3m;
- transfer of the entire investment in DDOR Re for €5.1m deriving from the incorporation of UnipolRe;
- purchase of shares of the holding company Unipol Gruppo for €2.6m and free assignment of such shares for €2.3m as per the 2020-2021 Compensation Plan based on financial instruments;
- sale of the investment held in Incontra Assicurazioni and recognised in last year's financial statements at a value of €11.8m;
- merger by incorporation of UnipolRe, resulting in a reduction in the investment held in UnipolRe for €318.8m, with the resulting recognition of value adjustments of €15m;
- reduction in the carrying amount of the investment held in Unipol*Rental* following the collection of sums totalling €4.8m on the total sale price;
- net value adjustments for a total of €47.7m, mainly referring to the equity investments held in:
 - Cambiomarcia for €30.9m;
 - o UnipolRe for €15m;
 - Nuove Iniziative Toscane for €1.6m.

For additional information on the changes in the equity investments during the period, reference is made to Part B of the Notes, section 2.2 - Investments in Group companies and other investees.

At 31 December 2023, bonds issued by Group companies and other investees amounted to \notin 70.4m (+ \notin 38.1m compared to the figure at 31/12/2022) and consisted of bonds issued by BPER Banca for \notin 53.9m, bonds issued by Banca Popolare di Sondrio for \notin 15.0m and for the remainder by the investee Syneteristiki for \notin 1.5m.

In particular, with reference to the bonds issued by BPER Banca, UnipolSai holds two types of bonds classified as short-term investments.

The first type is represented by two non-preferred senior bonds, one of which, subscribed by Unipolsai for ≤ 22.0 m, has a 6.125% coupon and maturity on 1 February 2028 (callable in advance on 1/02/2027), the other, subscribed by UnipolSai for a total value of ≤ 22.9 m, has a 5.75% coupon and maturity on 11 September 2029 (callable in advance on 11/09/2028); both securities can be used, in whole or in part, to cover the bank's capital deficit and are in fact subordinated to Senior Preferred bonds and deposits but are senior to subordinated notes.

The second type is a Tier 2 subordinated bond, with a 8.625% coupon and maturity on 20 January 2033 (callable in advance starting from 20/10/2027), subscribed by UnipolSai for a total value of \notin 9m. This is an equity instrument that can be used, in whole or in part, as a priority to cover the Bank's capital deficit and is subordinated to other bonds with the exception of Tier 1debt only.

With reference to the bonds issued by Banca Popolare di Sondrio, UnipolSai holds just one type of bond, also classified under short-term investments. This is a senior preferred bond, with a 5.5% coupon and maturity on 26 September 2028 (callable in advance on 26/09/2027), subscribed by UnipolSai for a total value of €15.0m; the instrument is the most "secure" in the bank's capital structure and is subordinated only to deposits.

Loans to Group companies amounted to €842.8m (€345.1m at 31/12/2022). The item includes:

- a loan to Unipol *Rental* for €800m (€300m at 31/12/2022);
- a loan to Meridiano Secondo for €36.8m (unchanged compared to 31/12/2022);
- a loan to Borsetto for €6.0m (unchanged compared to 31/12/2022).

The net increase in this item, totalling €497.7m, was primarily due to the combined effect of the following transactions:

- disbursements to the subsidiary UnipolRental of an additional €500m in two tranches, the first of €150m on 4 July 2023 and the second of €350m on 11 August 2023;
- disbursement to the subsidiary Cambiomarcia for a total of €8m in March 2023, attributed in full to capital contributions on 7 August 2023, with the resulting cancellation of the existing loan;
- early repayment by the investee Ufficio Centrale Italiano (UCI) of the residual share, equal to €2.3m, of the loan disbursed by UnipolSai, with the resulting full extinction of the loan;
- write-off of the loan to Butterfly, already written down in full (€0.1m at 31/12/2022).

Other financial investments

Financial operations in 2023 were consistent with the Investment Policy guidelines adopted by the Company and with recommendations of the Group Investments Committee and Financial Investments Committee.

The criteria of high liquidity of investments and prudence were the guidelines of the investment policy, maintaining the necessary consistency with the liability profile. The investment policy applied the criteria of optimising the portfolio's risk-return profile.

The table below shows the exposure to structured securities according to the IFRS 13 hierarchy, with the changes that took place during the year.

Structured Securities

Amounts in €m	2023	2022	Change
Level 1	3.5	3.5	0.1
Level 2	252.8	252.3	0.5
Level 3	1.5	1.5	
Total	257.8	257.3	0.5

2023 was characterised by operations focused on bonds and stocks. There was a decrease in the weight of the investment in government securities and bonds of financial and industrial corporate issuers.

"Other financial investments" at the end of 2023 amounted to \in 35,787.7m and mainly comprised bonds and other fixedyield securities. In this regard, see the additional details in section 2.3 of the Notes to the Financial Statements. At the end of 2023 the bond portfolio recorded a negative balance between unrealised capital gains and losses, which amounted to - \in 1,534.7m, of which - \in 1,664.2m for the long-term bond portfolio.

Trading in interest-rate derivatives, in the Non-Life and Life portfolios, was functional to optimising strategies to mitigate the risk of rising interest rates.

Investments benefiting policyholders that bear the risk and investments arising from pension fund management

Note that investments benefiting policyholders that bear the risk are comprised of investments covering Life business insurance contracts and capitalisation contracts, with benefits directly linked to investment funds and market indices. These investments are measured at current value, in strict correlation with the valuation of the related commitments (technical provisions).

At the end of 2023 these investments amounted to \in 1,274.3m, of which \in 0.5m comprised of assets covering Index-Linked policies (shares for \in 0.3m and net financial investments for \in 0.2m) and \in 1,273.8m in assets for Unit-Linked policies (mutual investment fund units for \in 1,024.0m, bonds for \in 185.2m, shares for \in 4.5m, cash and cash equivalents and other assets net of items to be settled for \in 60.0m).

Investments arising from pension fund management refer to investments in relation to subscriptions of units of open funds promoted by UnipolSai and in relation to closed, guaranteed funds managed by the Company. These investments amounted to $\in 6,087.1$ m at 31 December 2023, comprised of shares for $\in 132.5$ m, bonds for $\notin 5,110.7$ m, fund units for $\notin 634.5$ m, cash and cash equivalents for $\notin 155.5$ m and net other items for $\notin 54.0$ m.

Cash and cash equivalents

Bank deposits and cash at 31 December 2023 amounted to €537.4m (€461.3m at 31/12/2022).

Current gains on assets and financial income. Gains and losses on trading

The breakdown of current gains on assets and financial income and gains and losses on trading are shown in the table below, with separate indication of net income relating to investments benefiting policyholders that bear the risk and arising from pension fund management (Class D).

	FY	%	FY	%	Variation 202		
Amounts in €k	2023	Comp.	2022	Comp.	amount	%	
NET GAINS ON INVESTMENTS AND FINANCIAL INCOME							
Land and buildings	1,302	0.1	(4,167)	(0.3)	5,469	131.2	
Shares and holdings	208,328	16.1	200,692	15.6	7,637	<u>3</u> .8	
referred to group companies	118,125		134,588		(16,464)	(12.2)	
Bonds	1,003,549	77.6	1,081,857	84.2	(78,307)	(7.2)	
Mutual investment fund units	149,546	11.6	159,475	12.4	(9,929)	(6.2)	
Loans	18,208	1.4	7,639	0.6	10,569	1 <u>38.3</u>	
Bank deposits			129	0.0	(129)	(100.0)	
Bank and post office deposits	28,162	2.2	2,489	0.2	25,673	1031.4	
Sundry financial investments	(17,932)	(1.4)	(64,813)	(5.0)	46,881	72.3	
Balance of reinsurance deposits	(1,538)	(0.1)	(1,065)	(0.1)	(473)	(44.4)	
Interest on loans	(96,657)	(7.5)	(97,274)	(7.6)	617	0.6	
TOTAL (a)	1,292,969	100.0	1,284,962	100.0	8,007	0.6	
Gains (losses) on sale							
Land and buildings	1,073	0.4	298	0.5	775	259.6	
Shares and holdings	118,781	41.2	10,010	17.6	108,772	1086.7	
Bonds	(20,648)	(7.2)	32,769	57.7	(53,416)	(163.0)	
Mutual investment fund units	21,791	7.6	71,306	125.5	(49,515)	(69.4)	
Sundry financial investments	167,169	58.0	(57,564)	(101.3)	224,733	390.4	
тотац (ь)	288,167	100.0	56,819	100.0	231,348	407.2	
Total (a+b)	1,581,135		1,341,781		239,355	17.8	
Net reversals on investments							
Land and buildings	(36,689)	40.3	(36,446)	5.3	(243)	(0.7)	
Shares and holdings	(62,121)	68.2	(165,535)	24.2	103,415	62.5	
referred to group companies	(47,656)		(90,035)				
Bonds	53,313	(58.5)	(334,898)	49.0	388,211	115.9	
Mutual investment fund units	(37,548)	41.2	(141,890)	20.7	104,342	73.5	
Other financial investments	(8,017)	8.8	(5,088)	0.7	(2,929)	(57.6)	
Total (c)	(91,062)	100.0	(683,857)	100.0	<i>592,795</i>	86.7	
TOTAL (a+b+c)	1,490,074		657,924		832,150	126.5	
Net investment income of Class D							
-Investment funds and market indices	134,623		(159,410)		294,033	184.5	
-Pension funds	260,560		(336,568)		597,128	177.4	
Total Class D	395,183		(495,978)		891,161	179.7	
GRAND TOTAL	1,885,257		161,947		1,723,311	1064.1	

Gains on investments and cash commitments, net of losses on investments and financial charges, amounted to \notin 1,293.0m. Net profit on sales totalled \notin 288.2m. This amount includes net losses realised on sales of long-term investments for a value of \neg \notin 5.6m, of which \notin 1.1m referring to buildings and \neg \notin 25.8m relating to long-term bonds. With reference to investments, a capital gain was recorded on the sale of lncontra for \notin 46.7m and capital loss relating to the investee UnipolSai Nederland, for a total of \notin 26.6m.

For further details on long-term security transactions, please refer to the dedicated section of the Notes.

At 31 December 2023 net income and gains on asset and financial management before end-of-period valuations amounted to a total of \leq 1,581.1m.

Net reversals of impairment losses and impairment losses were negative for $-\notin$ 91.1m and consisted of net adjustments on short-term financial investments for \notin 6.7m, adjustments on real estate for \notin 36.7m for depreciation for the period, and value adjustments on investments in group companies for \notin 47.7m. In particular, the latter refer for \notin 30.9m to the investment held in the subsidiary Cambiomarcia, for \notin 14.9m to the investment held in UnipolRe and for \notin 1.6m to that held in the subsidiary Nuove Iniziative Toscane.

Overall, net ordinary and extraordinary income, including impairment and reversals of impairment losses on investments, amounted to a positive €1,490.1m.

Net gains (losses) on investments benefiting policyholders that bear the risk and arising from pension fund management (Class D) amounted to a positive €395.2m.

Risk management policies (Art. 2428 of the Civil Code)

Financial risk is managed through the regular monitoring of the main indicators of exposure to interest rate risk, credit risk, equity risk, and liquidity risk.

Interest rate risk

The duration of the class C investment portfolio, an indicator of the Company's interest rate risk exposure, was 5.29 years at 31 December 2023. With specific reference to the bond portfolio, the duration was 7.11 years.

Risk Sector	Breakdown	Duration	Increase 10 bps	Increase 50 bps
Government	62.82%	8.91	(157,891,771)	(789,458,856)
Financial	28.58%	4.00	(32,270,667)	(161,353,337)
Corporate	8.60%	4.29	(10,416,976)	(52,084,880)
Bonds	100.00%	7.11	(200,579,415)	(1,002,897,074)

Credit risk

Management of the securities portfolio primarily involves investing in investment grade securities (91.71% of the bond portfolio).

Credit risk is monitored by measuring the portfolio's sensitivity to changes in benchmark credit spreads.

Rating	Breakdown	Increase 1 bps	Increase 10 bps	Increase 50 bps
AAA	0.45%	(196,880)	(1,968,801)	(9,844,003)
AA	7.02%	(2,462,101)	(24,621,015)	(123,105,074)
Α	17.61%	(3,840,207)	(38,402,073)	(192,010,365)
BBB	66.63%	(13,955,093)	(139,550,931)	(697,754,654)
NIG	8.29%	(1,014,159)	(10,141,589)	(50,707,943)
Bonds	100.00%	(21,468,441)	(214,684,408)	(1,073,422,039)

Equity risk

Equity risk is monitored by analysing the equity portfolio's sensitivity to changes in the reference markets represented by sector indices.

Risk Sector	Breakdown	Beta coefficient	Shock -10%
Utilities	0.88%	0.87	(4,561,270)
Funds	62.46%	0.99	(323,137,526)
Energy	0.31%	0.88	(1,589,961)
Rawmaterials	1.31%	1.12	(6,766,407)
Industrial	1.65%	1.00	(8,523,417)
Luxury goods	2.25%	1.15	(11,634,715)
Commodities	0.88%	0.81	(4,557,436)
Health	2.78%	0.80	(14,371,325)
Finance	20.57%	1.22	(106,393,801)
IT	2.51%	1.06	(12,967,561)
Communications	4.30%	0.79	(22,244,752)
RealEstate	0.12%	1.07	(601,731)
Equity	100.00%	1.03	(517,349,903)

Liquidity risk

In the construction of the investment portfolio hedging provisions, priority is given to financial instruments that can be quickly transformed into cash and quantitative limits are specified for the purchases of securities that do not guarantee a rapid sale and/or a sale at fair conditions, because of their type or specific terms.

In that view, the Company constantly monitors cash flow matching between assets and liabilities in order to limit, particularly for segregated funds which no longer receive new business, the need to liquidate investments without adequate advance notice.

Treasury shares and shares of the holding company

At 31 December 2023, UnipolSai Assicurazioni held 947,782 treasury shares in its portfolio, for a total value of \notin 2.2m, posted as a reduction of the shareholders' equity in the item Negative reserve for treasury shares (this value corresponds to the historic purchase cost as envisaged by current accounting standards). The number of treasury shares at 31 December 2022 was 988,160, with a value of \notin 2.5 million. In implementation of the performance share type Compensation plan based on financial instruments, approved by the Shareholders' Meeting for the years 2019-2021 and intended for senior executives, in January 2023, 886,707 treasury shares were assigned to UnipolSai senior executives. In May 2023, a total of 3,671 shares were also assigned to UnipolSai senior executives for their participation in the Unipol Variable Pay (UVP) System of UnipolSai Investimenti SGR. In September 2023, in connection with the 2019-2021 Compensation Plan mentioned above, 850,000 treasury shares were also purchased.

At 31 December 2023, 556,950 shares of the Holding Company Unipol Gruppo were also held by UnipolSai, for a total of \notin 2.9m, recognised under Assets in Other financial investments (549,000 at 31/12/2022 for a total of \notin 2.6m). In this regard, please note that in January 2023 in implementation of performance share type Compensation plans based on financial instruments, approved by the respective Shareholders' Meetings for the years 2019-2021, a total of 490,174 shares of the Holding Company were assigned to UnipolSai senior executives. In May 2023, 1,876 shares of the Holding Company were also assigned to UnipolSai senior executives for their participation in the UVP System of UnipolSai Investimenti SGR. In the course of September 2023, in connection with the 2019-2021 Compensation Plan mentioned above, 500,000 shares of the Holding Company were also purchased.

Performance of Group companies

The financial statements of (direct and indirect) subsidiaries and associates were filed pursuant to Art. 2429 of the Civil Code. The key figures of the main subsidiaries are reported below.

Insurance Companies

Compagnia Assicuratrice Linear, a company specialised in direct sales (online and call centre) of MV products, in 2023 generated a profit of \notin 7.7m, up compared to 31 December 2022 (\notin 5m). Total gross premiums at \notin 216m were up compared to 2022 (\notin 192.6m). The contribution of the product "Poste Guidare Sicuri LN", placed through the Poste Italiane network, was positive, recording premiums of around \notin 10.5m (\notin 7.3m at 31/12/2022). The new product "Berebel Autovetture", in collaboration with Berebel, recorded premiums of around \notin 7m in 2023.

The year 2023 recorded a profit of $\leq 6.3m$ for SIAT ($\leq 4.9m$ at 31/12/2022). Total gross premiums (direct and indirect) were up by 11.3% to $\leq 192.5m$ ($\leq 173.0m$ in 2022). In particular, as regards the <u>Hulls</u> sector, the increase in business was due in part to extra premiums collected as a result of the continuing war between Russia and Ukraine and in part to the renewal of some fleets, including MSC, for a high amount. Newly acquired business was extremely limited; on the whole, the number of fleets in the portfolio was down compared to last year. The increase in premiums in the <u>Goods</u> segment is largely attributable to the continuation of the Russia-Ukraine conflict as well as the contribution of additional premiums relating to the risks of war and strikes for voyages departing from the Black Sea, as well as the underwriting of new business, the development of the digital world and the increase in the market value of raw materials, with the resulting increase in premiums relating to commodities policies. In addition, with the aim of greater portfolio diversification, this sector continues to seek and develop (through medium-small intermediaries) business with customers belonging to small - medium enterprises, which are normally more profitable and, therefore, with good expected profitability.

UniSalute, the insurance company specialised in the healthcare sector, confirms its leadership in the Healthcare segment, increasing direct premiums by 38.7%. Total premiums (including indirect business) amounted to \in 828.7m (\in 614.3m at 31/12/2022), up by 34.9%. 2023 posted a profit of \in 81m, up compared to \in 60.8m at the end of 2022. In 2023 there were new acquisitions including the Local Public Transport Fund, Ferservizi (Ferrovie dello Stato Group), Caspop (Banco Popolare Group Welfare Fund), Asdep (National Association for Healthcare of Public Entity employees), ENAV and ARERA, and reforms on a significant number of health plans already in the portfolio, such as Fondo Sanilog, Fondo Sanedil, Fondo Fasda, Fideuram, Italo and Abbvie, and finally an increase of the insured population in the main sector Funds.

The bancassurance channel of **Arca Vita** achieved direct premiums (including investment products) of $\leq 2,540.2m$ ($\leq 1,812.5m$ at 31/12/2022). Considering the changed market scenarios, characterised by significantly higher rates than in previous years and the considerably increasing trend of redemptions, Arca Vita supported Class I premiums through campaigns that favoured new business for traditional products, without establishing a placement ceiling for multisegment products for 2023. The volume of total investments reached the amount of $\leq 12,177.5m$ ($\leq 10,902.9m$ at 31/12/2022). The profit of Arca Vita was $\leq 39.3m$, up compared to $\leq 29m$ recorded at 31 December 2022.

Arca Assicurazioni achieved a net profit at 31 December 2023 of \notin 66m (\notin 40.8m at 31/12/2022), recording premiums for \notin 272.2m (+10.9%). Specifically, there was an increase in both the Non-MV segment (+10.3%) and the MV segment (+13.5%), while the Protection segment basically remained stable. The breakdown of the portfolio among the distribution channels is almost totally focused on the banking channel which, at 31 December 2023, recorded 99.1% of total premiums (in line with the 2022 figure of 99%). Overall, the banking channel recorded an approximate 11% increase in premiums compared to the previous year, with premiums written totalling approximately \notin 269.7m.

BIM Vita recorded a profit of ≤ 2.7 m at 31 December 2023 (- ≤ 0.2 m at 31/12/2022). Gross premiums written amounted to ≤ 24.6 m (down compared to ≤ 35.1 m at 31/12/2022). The volume of total investments reached the amount of ≤ 571.9 m (≤ 601.9 m at 31/12/2022).

DDOR Novi Sad recorded a total net profit (Non-Life and Life) at 31 December 2023 of \leq 5.3m (profit at 31/12/2022 of \leq 1.1m), despite the negative contribution of the Non-Life business to the technical result due to the significant catastrophic events that occurred during the year. Total premiums were up to \leq 137.3m at 31 December 2023 (of which \leq 117.1m Non-Life) compared to \leq 125.3m at 31 December 2022 (of which \leq 106.5m Non-Life). The market context of the Serbian insurance sector continues to be characterised by intense competition in the Large Customers and MV segments, favoured by relative underdevelopment compared to the most advanced European insurance markets, although gradual progress is currently being made.

Other Companies

With regard to the hotel sector, 2023 showed significant improvement over last year. The revenues of the subsidiary Gruppo UNA increased by 38.5% compared to 31 December 2022 (from $\leq 146.2m$ to $\leq 202.5m$). At 31 December 2023, there were 33 directly managed hotels: during 2023 management was acquired of Hotel Galles in Milan, and 2023 was the first complete annual financial year for Unahotels Trastevere, which opened in September 2022. The year 2023 ended with a profit of $\leq 25.3m$, above the forecasts at the beginning of the year.

With regard to agricultural activities, on 30 May 2023 Tenute del Cerro Wines Srl was established with the aim of marketing a broader range of owned and distributed wines, with sales activities starting on 1 July 2023. Considering the combined data of Tenute del Cerro and Tenute del Cerro Wines, packaged wine sales recorded an increase of approximately 4.5% compared to 31 December 2022, reaching \in 9.9m, while total revenue rose from \in 10.8m to \in 13.2m, also as a result of the excellent performance of agri-tourism businesses. The year ended with a total profit of the two companies of \in 1.5m.

In the health sector, **Casa di Cura Villa Donatello** closed 2023 with revenue of \leq 41.2m, up by around 7.5% compared to 2022 (\leq 38.3m). Revenue trends show a continuation of the positive performance in the core business, for hospitalisation (hospital stays and outpatient surgery) as well as clinic activities (visits and diagnostics). The company closed with a profit of \leq 2.7m (profit of \leq 1.5m in the previous year).

Unipol*Rental*, the Group's long-term rental company, further consolidated the performance of the UnipolSai Mobility Ecosystem, reaching a stock of 136k contracts acquired against 78k at the end of 2022, benefitting from the merger by incorporation of the company SIFÀ (Società Italiana Flotte Aziendali) starting from the second half of the year. The total number of vehicles registered at 31 December 2023 was 38,061, compared to 23,377 in the same period of last year. UnipolRental recorded turnover of €695.7m in 2023 and closed the period with a profit of €26.2m.

Transactions with Group companies and transactions with related parties

Transactions with Group companies (Art. 2497-bis of the Civil Code)

UnipolSai Assicurazioni provides the following most economically significant services to Group companies:

- Governance (services supporting internal control, risk management, compliance and the Actuarial Function Validation);
- Finance;
- Innovation;
- Communications and Media Relations;
- Anti-money laundering and Anti-terrorism;
- 231 support;
- Institutional Relations;
- Assessment of investments;
- Human resources and industrial relations (personnel administration, external selection, development and remuneration systems, welfare initiatives, personnel management, trade union relations, employee disputes, employee welfare, safety);
- Organisation;
- Training;
- Legal and corporate (corporate affairs, group legal register management, anti-fraud, institutional response, legal insurance consulting, privacy consulting and support, general legal and disputes, corporate legal, complaints, management of investments);
- Claims settlement;
- Insurance (distribution network regulations, MV portfolio management, reinsurance, product marketing, MV tariff
 setting, development and maintenance of MV products, general class tariff setting, development and
 maintenance of general class products, technical actuarial coordination, Life bancassurance, first level assistance
 to agencies, local assistance to agencies, final user test and manuals, Non-Life management and knowledge
 management services, CRM, targeting and campaign management);
- IT services;
- Actuarial Function Calculation;
- Administration (accounting, tax, administrative and financial statements services);
- Management control;
- Purchase of goods and services (including real estate) and general services;
- Services for the management of Whistleblowing reports;
- Sustainability;
- Real estate (coordination of urban planning processes, value added services, operational management of property sales and purchases, property leasing services, project management, logistics and real estate services, facility management, asset management, property management).

With the exclusion of Financial Management, which calls for consideration calculated through the application of a commission on volumes managed, in order to determine the charges to Group companies, external costs incurred are taken into account, due for example to products and services acquired from suppliers, and the costs resulting from activities carried out directly, i.e. generated by their own staff, and taking account of:

- performance targets set for the provision of the service to the company;
- strategic investments required to ensure the agreed levels of service.

The following elements are specifically taken into consideration:

- the number and cost of the dedicated staff, including pay, charges and other accessory costs attributable to personnel;
- generic functioning costs generally associated with each workplace (premises, electricity, telephone, personal computers, heating, depreciation of furniture, etc., in addition to IT costs associated with each activity);
- any other specific, directly attributable costs.

The approach described above is generally used also to determine the costs of the services that the Company receives from Group companies.

The main services received by the Company are summarised below.

UniSalute provides the following services to UnipolSai Assicurazioni:

- managing addressing services, providing medical advice and assistance by telephone, making bookings, managing
 and settling claims relating to specific guarantees/products on behalf of the Company;
- policyholder record updating services and administrative services associated with the payment of health policy claims.

SIAT - Società Italiana Assicurazione e Riassicurazioni performs the following services in favour of UnipolSai Assicurazioni:

- technical assistance in the negotiation and stipulation of transport and aviation contracts;
- portfolio services for agreements in the transport sector;
- administrative support in the relationships with insurance counterparties;
- management of development projects in the Transport sector.

Directly or through qualified third-party suppliers, UnipolTech is in charge of the supply and industrial management of "black boxes" in the network of installers, at agencies and, from the multichannel perspective, directly at customer homes as well. It guarantees the delivery of the connectivity service and the transmission of telematic data, its management based on artificial intelligence techniques and the provision of additional services that may be activated on customers' installed devices. UnipolTech also activated the UnipolMove brand electronic toll payment service, as it has been accredited with the European electronic toll service (first company at national and European level for both light and heavy vehicles).

It supports UnipolSai in the development of other mobile payment solutions to offer customers an integrated model of distinctive services, complementary to the insurance business. The first services available on the UnipolSai and UnipolMove Apps offer the opportunity to pay car parking fees, "blue line" parking slips, fines and road tax, as well as for fuel and access to certain Limited Traffic Zones. From 2023, it also joined the MaaS (Mobility as a Service) NRRP calls for proposals and offers integrated payment services for micro-mobility and public transport, complementary to cars, in the cities of Rome and Milan.

There is also a partnership agreement between UnipolSai and UnipolTech with the aim of strengthening their reciprocal positions in the reference markets: in this sense, the agreement calls for advertising on the UnipolSai website and App, and in particular through the agency network as well, the services offered by UnipolTech.

UnipolService provides car repair services for UnipolSai Assicurazioni, while UnipolGlass provides glass-fitting services.

Again in the course of 2023, UnipolRe DAC carried out for UnipolSai Assicurazioni administrative and accounting services for inwards and outwards reinsurance with reference to treaties in run-off.

UnipolSai Investimenti SGR administered on behalf of UnipolSai the units of real estate funds owned by UnipolSai. However, this service is no longer provided as of 1 April 2023, as the activity was insourced to UnipolSai and, therefore, the contract with the asset management company was terminated.

Leithà designs, develops and provides to UnipolSai services, applications, data-intensive components and innovative, high-tech tools based primarily on Artificial Intelligence, Machine Learning, Process Automation and Computer Vision solutions. It also studies and analyses data in support of the development of new insurance solutions (both in actuarial and product application distribution terms), processes and business development. This includes the necessary preparatory and instrumental activities for the implementation of commissioned research projects and the development of operating system software, operating systems, applications and database management concerning and functional to such projects.

UnipolAssistance provides the following services for the Companies of the Consortium:

- organisation, provision and 24/7 management of services provided by the Class 18 assistance insurance coverage, by taking the action requested and managing relations with professionals and independent suppliers to which the material execution of the action is assigned, also including settlement of the related remuneration.
- ✓ Contact centre activities for the customers, specialists and agencies of the Group.

UnipolSai Servizi Previdenziali performs administrative management of open pension funds on behalf of a number of Group companies.

UnipolHome provides direct repair services to UnipolSai for insurance products that include this solution.

Welbee designs, develops and provides welfare plans for UnipolSai employees, made available through a digital platform, which focus primarily on flexible benefits in the welfare and health sectors.

Tantosvago provides Welbee with content services and corporate welfare experiences; in addition, the company designs, develops and provides incentive, loyalty and prize competition programmes for UnipolSai.

The transactions described above were concluded in compliance with applicable regulations, i.e. the cases set out in Art. 2391 of the Civil Code (Directors' interests), the Policy on intragroup transactions and the regulations of transactions with related parties.

Moreover, it is noted that UnipolSai conducts the following normal transactions with Group companies:

- reinsurance and coinsurance;
- leasing of property and other tangible assets;
- agency mandates;
- brokerage of collections and payments;
- secondment of personnel;
- long-term vehicle rental;
- training project management.

These transactions, which do not include atypical or unusual transactions, are settled at normal market conditions.

Tax regime for taxation of group income (so-called "tax consolidation")

The Parent Unipol exercised the Group tax consolidation option governed by Title II, Chapter II, Section II of Italian Presidential Decree 917/86 (the Consolidated Income Tax Act, Articles 117 et seq.) as consolidating entity, jointly with the companies belonging to the Unipol Group meeting the established regulatory requirements over time. The option has a three-year duration and is renewed automatically unless cancelled.

Unipol VAT Group

Unipol Gruppo and the subsidiaries for which there are economic, financial and organisational restrictions established by regulations in force exercised the joint option of establishment of the Unipol VAT Group pursuant to Arts. 70-bis et seq. of Italian Presidential Decree no. 633/1972 and Ministerial Decree of 6 April 2018 Italian Presidential Decree no. 633/1972. Initially valid for the three-year period 2019-2021, the option renews each year until cancelled.

Transactions with related parties

Consob, by issuing the Regulation introducing provisions pertaining to transactions with related parties, with resolution no. 17221 of 12 March 2010, as subsequently amended (the "**Consob Regulation**"), regulates the disclosure obligations and the decision-making rules pertaining to transactions with Related Parties carried out by listed companies, directly or through subsidiaries.

This regulation is a part of the broader framework of regulatory provisions for groups and conflict of interest, introduced with the reform of corporate law, in order to:

- avoid the interference of the main shareholders (i.e. the shareholders or the parties that exercise control or a significant influence on the issuer) and of the management (i.e. the key managers) in the management of the company, to the detriment of minorities;
- limit the risk that the executive bodies, carrying out operations outside ordinary activities and/or market or standard conditions, may damage the company's capital;
- allow the performance of transactions with related parties that pursue objectives of efficient management of the company's resources.

The Procedure for related-party transactions (the "**Procedure**") - prepared pursuant to Art. 4 of the Consob Regulation - defines the rules, methods and principles that ensure the transparency and substantive and procedural fairness of the Transactions with Related Parties executed by UnipolSai, either directly or through its subsidiaries.

The Company is subject to management and coordination by Unipol Gruppo S.p.A. ("**Unipol**" or the "**Parent**"); therefore, in addition to being obligated to comply with the provisions of the Consob Regulation that specifically apply to it as a listed subsidiary, is also the recipient of the rules of conduct dictated by the Parent, also with reference - for matters of specific interest herein - to the similar procedure adopted by Unipol.

The Policy on intragroup transactions adopted pursuant to IVASS Regulation no. 30 of 26 October 2016 remains in place, since applicable.

With regard to the execution of Transactions with Related Parties qualified as of "Major Significance", to supplement the information provided above in the "Information on significant events" section, please recall that the Board of Directors of the Company approved, in compliance with the Procedure:

- on 23 March 2023, an industrial project (the "**Industrial Project**" or the "**Transaction**") in the long-term rental business ("**LTR**") with BPER Banca SpA ("**BPER**" or the "**Bank**"), to be carried out through:
 - the merger by incorporation of SIFA' Società Italiana Flotte Aziendali SpA ("SIFÀ") an entity whollyowned by the Bank - into UnipolRental SpA ("UnipolRental"), with the assignment to BPER of a minority interest of 19.987% of the share capital of the company resulting from the merger (the "Combined Entity"), in exchange for the shares held in SIFÀ (the "Merger"), also with the provision of certain exit mechanisms in favour of UnipolSai and/or BPER in relation to the investment held by the latter in the Combined Entity after the completion of the Merger;
 - business collaboration agreement between the Combined Entity, on one hand, and BPER on the other, effective as of the effective date of the Merger and with a duration of twenty years, for the referral, through the network of bank branches and more generally through the commercial channels of the BPER Group, of LTR products and services linked to the related long-term rental contracts proposed by UnipolRental (the "Referral Agreement");
 - the disbursement, at the effective date of the Merger, of a loan for up to €100m by BPER in favour of the Combined Entity, in order to refinance part of the debt of SIFÀ outstanding at 1 July 2023, the effective date of the Merger (the "Effective Date of the Merger").

In addition, in order to meet the obligation to extinguish the outstanding debt of SIFÀ with respect to BPER at the Effective Date of the Merger, undertaken by UnipolRental as part of the Transaction, in the same context the Board of Directors of the Company approved, in accordance with the Procedure, insofar as it is responsible, two loans (the "Intercompany Loans") in favour of the Combined Entity for up to €150m and €450m from UnipolSai and Unipol Gruppo SpA ("Unipol"), respectively, with a view to the efficient management of their respective financial situations.

The Industrial Project and the Intercompany Loans were reviewed in advance by the Company's Related Party Transactions Committee (the **"RPT Committee**"), which issued its favourable opinion. On 30 March 2023, UnipolSai published, pursuant to Art. 5 of the CONSOB Regulation and Art. 14 of the Procedure, the relevant information document, which was made available to the public at UnipolSai's registered office, on the authorised e-Market Storage mechanism (<u>www.emarketstorage.it</u>) and on UnipolSai's website (<u>www.unipolSai.com-"Goverance/Related-Party Transactions" section</u>).

The Transaction was finalised on 22 June 2023 with the signing of the Merger deed, with legal effect as of 1 July 2023, as a result of which the share capital of UnipolRental is 80.013% held by UnipolSai, while the remainder is held by BPER. On the same date, the Referral Agreement and the above-mentioned loan agreements were also signed, the amounts of which were disbursed in full on 4 July 2023;

- on 10 August 2023:
 - the granting by the Company of an interest-bearing unsecured loan for up to €450m (the "August 2023 Loan") in favour of UnipolRental, of which €350m has been disbursed;
 - the modification from annual to half-yearly of the frequency of calculation and payment of interest on Intercompany Loans disbursed on 4 July 2023 by UnipolSai and Unipol, with the financial aspects substantially unchanged and without prejudice to all other parameters, with a view to being consistent with the August 2023 Loan and making the liquidity management of UnipolRental more efficient (the "Amendment to Intercompany Loans").

The August 2023 Loan and the Amendment to Intercompany Loans were reviewed in advance by the RPT Committee, which issued its favourable opinion. On 11 August 2023, UnipolSai published, pursuant to Art. 5 of the CONSOB Regulation and Art. 14 of the Procedure, the relevant information document, which was made available to the public at UnipolSai's registered office, on the authorised e-Market Storage mechanism (www.emarketstorage.it) and on UnipolSai's website (www.unipolsai.com-"*Goverance/Related-Party Transactions*" section).

Lastly, please note that in 2023, UnipolSai did not approve, or carry out, directly or through subsidiaries, any additional Related Party Transactions qualified as of "Major Significance", or which significantly influenced the financial position or results of the companies, pursuant to Art. 5, paragraph 8 of the CONSOB Regulation.

The following table shows transactions with related parties carried out during 2023. It should be noted that the application scope of the Procedure for related party transactions, adopted pursuant to Consob Regulation no. 17221 of 12 March 2010, as amended, also includes some counterparties that are included, on a voluntary basis, pursuant to Art. 4 thereof.

=						-	-				
	Holding				Other related						
Amounts in €k	company	Subsidiaries	Affiliates	Associates	parties (**)		Total		Incid	ence	
Assets									<u> </u>	<u> </u>	
Bonds					70,384		70,384	0.12	(1)	2.27	(3)
Loans		836,813		6,015			842,828	1.45	(1)	27.19	(3)
Bank deposits					9,364		9,364	0.02	(1)	0.30	(3)
Deposits with ceding companies		251,697					251,697	0.43	(1)	8.12	(3)
Receivables arising from direct insurance/reinsurance business		24,531		Э	49,904	(4)	74,439	0.13	(1)	2.40	(3)
Other receivables	18,594	59,500	2,694	3,694	23,479		107,961	0.19	(1)	3.48	(3)
Bank deposits and post office accounts					528,358		528,358	0.91	(1)	17.05	(3)
Sundry assets	9				10,927		10,936	0.02	(1)	0.35	(3)
Technical provisions – Reinsurers' share		22,019					22,019	0.04	(1)	0.71	(3)
Total	18,603	1,194,560	2,694	9,713	692,415		1,917,985	3.29	(1)	61.88	(3)
Liabilities	10,005	1,134,300	2,034	3,713	032,415		1,317,303		19	01.00	1.57
Payables arising from insurance/reinsurance business		4,641			5,714		10,354	0.02	(1)	0.33	(3)
Sundry payables	52,856	42,626	24		1,768		97,274	0.17	(1)	3.14	(3)
Sundry liabilities	12,322	30,413	5		3,763		46,503	0.08	(1)	1.50	(3)
Technical provisions	10	256,758	5		5,7 5		256,758	0.44	(1)	8.28	(3)
Total	65,178	334,437	29		11,245		410,889	0.70	(1)	13.26	(3)
Income from:	03,170	334,437	-5		1,-+5		410,005	0.70	19		1.57
Land and buildings	289	11,469			3,559		15,317	0.62	(6)	2.45	(2)
Shares, units and dividends	205	96,012	2,876	3,336	15,878		118,125	4.78	(6)	18.92	(2)
Other investments		17,687	_(-) -	2	2,816		20,505	0.83	(6)	3.28	(2)
Other income - Extraordinary income	5,185	70,562	5,792	47	33,369		114,955	4.65	(6)	18.41	(2)
Total	5,496	195,731	8,669	3,384	<u>55,622</u>		268,902	10.89	(6)	43.06	(2)
Charges	5,490	100,700	0,009	5,504	JJ,022		200,902	10.09	19/	43.00	(-/
Investment management expenses		484	46		27,946		28,477	0.05	(6)	4.56	(2)
Other charges - Extraordinary expenses	246	1,080	13		1,004		2,344	0.00	(6)	0.38	(2)
Total	246	1,565	59		28,951		30,821	0.05	(6)	4.94	(2)
Technical charges	240	,,,,,,,,,,,,,,,,,,,,,,,,,,,,,,,,,,,,,,,			20,951		50,021	0.05	19/		(-/
Acquisition costs	525	23,837	1		154,711	(4)	179,073	7.25	(6)	28.68	(2)
Administrative expenses	15,089	24,898	156		5,038	1.7	45,180	1.83	(6)	7.23	(2)
Total	15,614	48,735	157		159,748		224,254	9.08	(6)	35.91	(2)
Non-Life and Life technical account											
Balance of outwards reinsurance *		14,739					14,739	2.33	(7)	2.36	(2)
Balance of inward reinsurance net of retroceded amounts *		7,096						1.12	(7)	1.14	(2)
necon ecoco amounto		7,090					7,096	1.12		1.14	1-1

Information on transactions with related parties at 31 December 2023

(1) The percentage based on total assets/liabilities in the Statement of Financial Position. (2) The percentage on profit (loss) for the period. (3) The percentage on total sources of financing in the statement of cash flows.

(4) Amounts relating to transactions with investee agencies.

(5) The percentage on total memorandum accounts.

(6) The percentage on total gains/losses, respectively.

(7) The percentage on balance of the life and non-life technical result.

(*) Negative amounts are a cost for the company.

(***) This column shows the relation with subsidiaries held directly and other related parties.

Comments on the main items

The item bonds represents bonds issued by Group companies or other related parties held by UnipolSai. The exposure at the reporting date refers to BPER Banca for \leq 53.9m and for the remainder to Banca Popolare di Sondrio for \leq 15m and the company Syneteristiki for \leq 1.5m. During the year this item recorded an increase due to the subscription of the following two bonds: a senior non-preferred Bper Banca bond, with a 5.75% coupon, issued in September 2023 and maturing on 11 September 2029, subscribed for a total value of \leq 22.9m, and a senior preferred Banca Popolare di Sondrio green bond, with an 5.50% coupon, issued in September 2023 and maturing on 26 September 2028, subscribed for a total value of \leq 15m.

At 31 December 2023, there were no loans to the holding company. Outstanding loans to subsidiaries amounted to €836.8m and refer for €800m to four loans granted to UnipolRental and for €36.8m to a loan issued to Meridiano Secondo. The amount of €800m of the outstanding loan to the subsidiary UnipolRental is broken down as follows: €150m disbursed in July 2021, maturing on 9 July 2026, €150m disbursed in April 2022, maturing on 31 March 2027, €150m disbursed in July 2023, maturing on 22 June 2027 and €350m disbursed in August 2023, maturing on 10 August 2027.

Loans to associates amounted to €6.0m, consisting solely of a loan provided to Borsetto.

The item bank deposits related entirely to accounts with BPER Banca.

Deposits with ceding companies amounted to ≤ 251.7 m and were linked entirely to reinsurance treaties in place with the subsidiaries Linear for ≤ 11.9 m and UniSalute for ≤ 239.7 m.

The item receivables arising from insurance and reinsurance business in terms of transactions with subsidiaries referred mainly to the companies: Uniassiteam (\in 8.1m), Irma (\in 8.4m), UniSalute (\in 3.8m) and Unipolsai Motor Partner (\notin 3.2m). In transactions with other related parties, the item referred in full to receivables from corporate agencies.

Other receivables from the holding company referred mainly to the receivable for withholdings from Unipol Gruppo for participation in the tax consolidation regime. With respect to subsidiaries, it included non-insurance receivables, referred to the performance of services, primarily consisting of: ≤ 21.5 m from UnipolAssistance (of which ≤ 11.4 m for advances on services to be provided and ≤ 9 m for services and personnel secondment), ≤ 9 m from UniSalute (of which ≤ 5.0 m as a deposit provided on the basis of a claim management agreement), $\epsilon 7.1$ m from Arca Vita, $\epsilon 2.0$ m from UnipolPay, $\epsilon 2.8$ m from UnipolTech, $\epsilon 1.1$ m from Arca Assicurazioni, $\epsilon 4.1$ m from UnipolRental, $\epsilon 1.3$ m from Linear and $\epsilon 1.2$ m from SIAT – Società Italiana di Assicurazione.

With regard to associates, the item refers in full to receivables for contributions paid to UCI (Ufficio Centrale Italiano) for \in 3.6m. Lastly, other receivables from other related parties included primarily receivables from Finitalia amounting to \in 23.2m for premiums advanced by the latter as part of the service relating to the split payment of policies.

The entire amount (\leq 528m) of bank deposits with other related parties referred to the balance of current accounts held with BPER Banca, whereas the item sundry assets deposited at the same bank included, for \leq 10.9m, sums secured for claims.

Technical provisions - Reinsurers' share referred in its entirety to reinsurance relations with SIAT - Società Italiana di Assicurazione for €22m.

The item payables arising from insurance and reinsurance business in relations with subsidiaries referred mainly to the companies SIAT – Società Italiana di Assicurazione ($\in 2.2m$) and Arca Assicurazioni ($\in 2.1m$). In transactions with other related parties, the item referred in full to payables to corporate agencies.

Sundry payables due to the holding company referred mainly to the payable to Unipol Gruppo deriving from participation in the tax consolidation regime and to a lesser extent to seconded personnel for ≤ 2.5 m. Those due to subsidiaries referred mainly to payables for services received from UnipolTech (≤ 15.6 m), UniSalute (≤ 10 m), UnipolAssistance (≤ 9.8 m), UnipolService (≤ 2.8 m) and Gruppo Una (≤ 1.9 m).

The item sundry liabilities to the holding company mainly refers to the provision for costs for employees seconded by Unipol Gruppo (\in 9m) and, to a lesser extent, to invoices to be received for sponsorships (\in 3.3m). With regard to subsidiaries, the amount mainly includes payables to UniSalute for services received (\in 22.9m), Linear (\in 1.5m), SIAT – Società Italiana di Assicurazione (\in 1.1m) and Leithà (\in 1.1m).

The item technical provisions mainly related to the provision for premiums from indirect business with respect to UniSalute (\in 82.1m) and Linear (\in 3.5m). This item also included claims provisions primarily for \in 158m with respect to UniSalute, \in 3m with respect to Arca Assicurazioni and \in 9.1m with respect to Linear.

Income from land and buildings referred primarily to leases with the subsidiaries UniSalute (\leq 3.3m), Gruppo Una (\leq 3.8m) and Linear (\leq 2m). With respect to other related parties, it referred in particular to lease agreements with BPER Banca (\leq 2.9m).

The item dividend income from subsidiaries refers to:

- €48.2m from UniSalute;
- €27.9m from Arca Vita;
- €5.6m from UnipolSai Finance;
- €3.9m from Linear;
- €3.6m from SIAT;
- €2.9m from I. Car;
- €1.4m from UnipolService;
- €1.3m from Unipolsai Motor Partner;
- €1.1m from Gruppo Una.

With regard to affiliates, the entire amount refers to UnipolSai Investimenti SGR, while with regard to other related parties it refers in particular to BPER for €15.8m.

Gains on other investments from subsidiaries refer primarily to interest income on loans granted to UnipolRental (€16.6m).

Other income - extraordinary income mainly refers to recoveries for services provided and secondment of personnel with regard to transactions with subsidiaries and affiliates. Transactions with other related parties also included commissions for the placement of products recognised by BPER Banca.

Investment management expenses mainly relate to the expense on the securities dossier.

The item acquisition costs to other related parties refers in part to the cost for fees due to Finitalia for the loan granted to the contracting parties for the purchase of policies (totalling ≤ 24.5 m) and for the remainder to commissions paid to investee agencies.

As regards administrative expenses, the amounts refer almost exclusively to costs for the provision of services and in particular to the holding company Unipol Gruppo ($\leq 15m$), primarily with respect to the following subsidiaries: UniSalute ($\leq 6.3m$), SIAT – Società Italiana di Assicurazione ($\leq 1.6m$), UnipolRental ($\leq 1.8m$), Leithà ($\leq 2m$), UnipolPay ($\leq 1.4m$) and real estate costs to Midi ($\leq 4.8m$).

The balance of outwards reinsurance derives from transactions with the subsidiaries UnipolRe (\in 9m) and SIAT – Società Italiana di Assicurazione (\in 5.7m).

The balance of inwards reinsurance relates mainly to relationships with the subsidiaries Unisalute (- \in 3.2m), UnipolRe (- \in 5m) and Arca Assicurazioni (- \in 1.8m).

Please also note that the contributions payable by the Company paid in the course of 2023 to Company employee and executive pension funds amounted to €22.3m.

Remuneration paid to members of the Administration and Control Bodies and Key Managers

Remuneration payable for 2023 to the Directors, Statutory Auditors and Key Managers of UnipolSai, for carrying out their duties amounted to €15.8m, details of which are as follows:

Amounts in €k	2023
Directors	3,769
Statutory Auditors	250
Other Key Managers	(*)

* The amount mainly comprises compensation of employees and it includes the amount paid to Unipol Gruppo as consideration for the secondment of some Key Managers.

The remuneration of the Key Managers relating to benefits granted under the Share-based compensation plans (*Performance Shares*), is duly represented in the Remuneration Report, prepared according to Art. 123-*ter* of the Consolidated Law on Finance and made available, pursuant to current regulations, on the Company website.

In 2023 the companies in the Group paid UnipolSai the sum of €0.6m as remuneration for the activities carried out by the Chief Executive Officer and the Key Managers of UnipolSai.

Disclosure about Solvency II prudential supervision

The test for the capital adequacy of the Company is determined in compliance with the Solvency II regulations, which came into force on 1 January 2016. The main applicable legal and regulatory references are as follows:

- Framework Directive 2009/138/EC ("SII Directive"), adopted in the Italian legal system with Italian Legislative Decree 74 of 12 May 2015, which amended and supplemented Legislative Decree 209/2005 (Private Insurance Code);
- the Delegated Acts, issued with EU Delegated Regulation 35/2015 and subsequent amendments and integrations ("Regulation"), which supplement the SII Directive;
- the Guidelines issued by EIOPA, adopted through the regulations issued by IVASS, including in particular:
 - IVASS Regulation no. 18 of 15 March 2016 contains the application rules and the methods to be adopted to determine the technical provisions;
 - IVASS Regulation no. 25 of 26 July 2016 pertaining to the identification, measurement and classification of the core equity components;
 - IVASS Regulation no. 32 of 9 November 2016 pertaining to Own Risk and Solvency Assessment provisions;
 - IVASS Regulation no. 34 of 7 February 2017 implementing provisions on the measurement of assets and liabilities other than technical provisions in the Solvency II Report;
 - IVASS Regulation no. 35 of 7 February 2017 containing provisions for the adjustment for the ability to absorb the losses of technical provisions and of deferred taxes in the determination of solvency capital requirements calculated with the standard formula.

Solvency capital requirements and relevant coverage ratios

The Company had eligible own funds to cover the capital requirements equal to 3.13 times the Solvency Capital Requirement (SCR) (at 31/12/2022, 2.88), and 6.79 times the Minimum Capital Requirement (MCR) (at 31/12/2022, 6.25). The table below summarises:

- the amount of equity available and admissible to cover the capital requirements, with details of the individual levels;
- the amount of the SCR and MCR;
- the capital requirement coverage ratios.

Amounts in €m	Total	- Tier 1 unrestricted	Tier 1 - restricted	Tier 2	Tier 3
Available own funds to meet the Solvency Capital Requirement	9,273.6	7,572.9	1,208.9	491.8	
Available own funds to meet the Minimum Capital Requirement	9,273.6	7,572.9	1,208.9	491.8	
Eligible own funds to meet the Solvency Capital Requirement	9,273.6	7,572.9	1,208.9	491.8	
Eligible own funds to meet the Minimum Capital Requirement	9,048.5	7,572.9	1,208.9	266.7	
Solvency Capital Requirement	2,963.4				
Minimum Capital Requirement	1,333.5				
Ratio of Eligible own funds to Solvency Capital Requirement	3.13				
Ratio of Eligible own funds to Minimum Capital Requirement	6.79	-			

The solvency situation of the Company is subject to a specific disclosure to the market and to the Supervisory Authority by the deadline set forth by legislation in force.

The individual solvency capital requirements are calculated using the Partial Internal Model, approved by the Supervisory Authority for regulatory purposes. For the purposes of determining equity, the volatility adjustment prescribed by Art. 36-septies of the Private Insurance Code is applied.

Partial Internal Model

In February 2017, UnipolSai Assicurazioni SpA received authorisation from the Supervisory Authority to use the Partial Internal Model for calculating the individual solvency capital requirement with effect from valuations at 31 December 2016.

The Partial Internal Model is used to assess the following risk factors, as well as in the aggregation process:

- Non-Life and Health Underwriting Risks;
- Life Underwriting risks;
- Market risk;
- Credit risk.

There is a plan for the extension of the Partial Internal Model in order to include all measurable risk modules and reach a Full Internal Model type configuration.

It should be noted that, starting from 31 December 2023, the assessments of UnipolSai take into account the application of the "New Non-Life Internal Model" and the "Model Changes" relating to "Spread risk" and "Surrender risk", applicable as of 31 December 2023.

The methodology adopted for the assessment of Non-Life and Health underwriting risks (represented by the submodules: premium risk, reserve risk, catastrophe risk and lapse risk) calls for the use of internal models for the premium and reserve sub-modules as well as, in the context of catastrophe risks, for earthquake risk and the integration of a probability distribution function calibrated on the basis of the results of the Standard Formula for other risks. The aggregation of risks is calibrated by also taking into account information available on the Italian insurance market. **Life underwriting risk** (mortality/longevity risk, lapse risk and expense risk) is measured using the Partial Internal Model based on the Least Square Monte Carlo approach, consistent with the principles indicated in Solvency II regulations, which allow calculation of the Probability Distribution Forecast in relation to Life risk factors. Catastrophe risk, in addition to the Life underwriting risks relating to Unit-Linked and Pension Fund products, are assessed using the Standard Formula.

The **market risk** of the securities portfolio, for which the investment risk is not borne by the policyholders, is measured using the Partial Internal Model that adopts a Monte Carlo VaR approach. As part of the Internal Market Model, Life liabilities are replicated through cash flows with a maturity equivalent to Life provisions run-off for the guaranteed component and polynomial functions (the Least Square Monte Carlo approach) to represent the Future Discretionary Benefits component. Market risk of the securities portfolio for which investment risk is borne by policyholders and concentration risk are assessed using the Market Wide Standard Formula.

Credit risk is measured using the Partial Internal Model that adopts a CreditRisk+ approach. This model makes it possible to measure the risk of default relating to bank counterparties, concerning exposures deriving from available liquidity and financial risk mitigation through derivative contracts, as well as insurance and reinsurance exposures and bonds on which spread risk is calculated. Furthermore, the model allows the risk of default deriving from exposures to intermediaries and policyholders to be measured.

The **risk aggregation process** defined calls for a bottom-up approach and may be broken down into two phases:

- aggregation of the risk sub-modules which make up Market risks, Non-Life and Health Underwriting risks, Life Underwriting risks and Credit risks so as to obtain the Probability Distribution Forecast ("PDF") of each risk module;
- aggregation of the risk modules of Market risks, Non-Life and Health Underwriting risks, Life Underwriting risks and Credit risks in order to calculate the Basic SCR.

The aggregation of the sub-modules involves three distinct approaches:

- joint sampling of risk factors;
- aggregation by means of the Var-Covar method (with a posteriori determination of the PDF);
- aggregation of multiple marginal distributions through coupling functions.

Other Information

Human resource management and development

The Company's workforce at 31 December 2023 consisted of 6,567 employees. In 2023, 994 employees stopped working for the Company, of whom 6 for intra-group transfers and 988 due to actual termination, as a result of resignations, incentivised departures, retirement, participation in the "Solidarity Fund" and other reasons for termination. There were 521 entries, of whom 327 new hires, more specifically 240 on permanent contracts (hired from the market or hiring of former temporary workers), 87 on fixed-term contracts, still on the workforce at 31 December 2023, and 194 new entries due to mobility processes within the insurance Group.

If calculated as full time equivalent (FTE), that is, considering the number of hours actually worked, the number of employees would be 6,378.

Personnel costs for remuneration, social security expenses and post-employment benefits amounted to €566.2m.

As part of the 2022-2024 Strategic Plan implementation activities, in October 2022 UnipolSai and the other Italian subsidiary insurance companies signed trade union agreements on voluntary early retirement arrangements for employees who reach retirement requirements by 2027.

Pursuant to these agreements, terminations of employment were spread over the period between 31 December 2022 and 31 December 2023, with a prevailing concentration in three windows according to the time frame in which the relevant pension entitlement accrues.

A total of 889 employees (131 at 31/12/2022, 321 at 30/4/2023, 433 at 30/6/2023, 2 at 30/10/2023, 1 at 30/11/2023 and 1 at 31/12/2023) terminated their employment contracts by mutual agreement. The trade union agreement envisaged the early termination of 880 employees (in addition to a higher number of participants up to a maximum 10% more than the number indicated), and therefore the objectives of the Plan were achieved with regard to this action considered strategic in terms of generational renewal and cost reduction.

In addition, in December 2022, a trade union agreement was signed on pre-retirement arrangements for executive personnel who will meet pension requirements due to either the number of years of contributions or old age by 31 December 2027. This agreement refers to the provisions of the system governed by Art. 4, paragraphs 1 to 7-ter, of Law no. 92 of 28 June 2012 ("Fornero" law), as amended by Art. 34, paragraph 54, of Law no. 221 of 17 December 2012 and Art. 1, paragraph 160, of Law no. 205 of 27 December 2017.

Senior executives who intend to participate in the plan, subject to mutually agreed termination of the employment relationship, will be paid the "isopensione", i.e. an allowance equal to the pension accrued at the time of termination, until the disbursement of the pension benefit. Payments of the relative contribution also continue until the first pension requirement is met. With reference to the trade union agreement mentioned above, at 31 December 2023, 9 UnipolSai executives had subscribed to the plan.

In terms of policies and projects, in relation to the Group Supplementary Corporate Agreement of 13 May 2016 amended on 8 June 2021 and expired on 31 December 2021 - please note that on 28 February 2024, a possible bridge agreement was signed with the Trade Unions, subject to the approval of workers in the insurance sector by means of a referendum and by the Board of Directors on 21 March 2024. The aim of this agreement was to improve company welfare benefits (supplementary pension and welfare credit, the latter valid for 2024), while also recognising an improvement in the Variable Company Bonus, in correlation with the use of holidays and mandatory training, and a oneoff amount for the years 2022 and 2023.

Training

The **Academy** adopts a development and training strategy based on three main dimensions: **Business**, to support reorganisations and projects, **Culture**, to promote digital transformation and **People**, to support key talents and skills, addressing issues such as development of the managerial model, generational turnover and the enhancement of potential. This strategy is integrated with a vertical approach focused on the specific skills and abilities of the various company professionals.

In parallel, training courses dedicated to the **key insurance business occupations** are provided to strengthen and enhance current skills and capabilities with the emerging skills of the future, with methods alternating between theory and case studies, on the job training and project work.

Overall, the training offer included the delivery of more than 1,000 courses, involving network employees and collaborators.

Among the initiatives for employees, the professional development programme continued for a group of Officers and Middle Managers, with the aim of strengthening skills and ensuring managerial continuity within the Group. This is a rolling programme that is divided into two distinct paths, one for Mid-Term successors and the other for Potential to be developed in the medium-long term.

In line with the "Tech & People Evolution" strand of the 2022-2024 Strategic Plan, a procedure was launched to disseminate digital culture by engaging and involving employees as digital transformation accelerators and strengthening an approach based on new skills and digital methods.

After initial assessment, the programme included other initiatives such as newsletters personalised by profile, one-toone interviews and focus groups and a training course dedicated to Digital Champions as promoters of digital change. Training activities continued throughout the year on technical, technological, commercial and managerial aspects as well as on mandatory and regulatory courses. In particular, basic and refresher training courses on safety continue and it is worth noting the resumption of courses and practical tests for jobs with medium-high risks. With a view to the evolution of operating models, specialised IT courses are offered that support the goal of digital transformation, such as "Business Continuity Management System", "IFRS17 and IFRS9", "Actuarial Technique and Risk Management", "Machine Learning" and "Sustainable Real Estate Framework".

Lastly, the online course "EticaMente!" continued to be offered, which makes it possible to reflect on situations that could arise in the company in which it is essential to act ethically.

In line with employee training, **Sales Network** training activities were based on training projects that included managerial development with specialised courses such as **IMA5**, or with programmes aimed at "**generational turnover in the Agency**" and training for the new position of "**Omnichannel Contact Person**".

In addition to training projects, the hybrid courses aimed at the network include "**Focus Impresa**" for the distribution of the new product aimed at Small and Medium-sized Enterprises. The training involved asynchronous activities aimed at the networks and synchronous activities for colleagues in the Sales Department.

Amongst the online courses aimed at the network, the "**Code of Ethics and Charter of Values: updates**" is particularly significant, which makes it possible to engage in various situations in which it is essential to act in an ethical manner.

Protection of Privacy

Regulation (EU) 2016/679 on the protection of personal data (the "GDPR") requires continuous training on personal data protection and suitable safeguards capable of demonstrating its compliance with the GDPR provisions.

With regard to training, in 2023, with the support of the Group Data Protection Officer - who carries out the activities under his or her responsibility for the Parent and its subsidiaries with registered office in Italy - the Company continued to provide training to employees through both e-learning courses and face-to-face meetings/lessons carried out remotely.

With regard to oversight mechanisms, the DPO, in collaboration with the Control Functions, continuously verifies the effectiveness and efficiency of these mechanisms, as well as of processes and the organisational system, to ensure that personal data management complies with current legislation and is transparent to the parties concerned. Control and adaptation activities were carried out through:

- monitoring of the record of processing activities required under Art. 30 of the GDPR;
- updating of service agreements between Group companies and between them and external suppliers;
- updating of company communication documents to outline guidelines and procedures for the proper management of personal data and to ensure the regulatory compliance of processing;
- assessment on the compliance of processes and procedures with regulatory provisions;

- monitoring of the implementation of the actions identified in the assessments;
- monitoring of the reference regulatory framework, including through the analysis of regulations and/or guidelines
 of the European and national authorities subject to public consultation to propose, when necessary, requests for
 changes, amendments, supplements or clarifications with respect to topics linked to the processing of personal
 data;
- impact assessments on data protection, in keeping with the privacy by design and by default principles;
- preparation of information notes and comments regarding new relevant regulations, assessing their impact on company processes and procedures and identifying the necessary adaptation measures and the activation of the ensuing interventions.

Research and development activities

In response to a market scenario undergoing constant technological evolution, the Company makes investments to develop and accelerate innovation and meet the new needs of customers.

Intellectual capital represents a key asset in building Group strategies and is continuously enhanced through investments in innovation.

The main feature of the Group's approach is the integration of data and analytics throughout the entire insurance value chain and in support of Beyond Insurance initiatives, to support the growing importance of the services "adjacent" to the insurance business.

The areas of application range from pricing and underwriting to the assessment of needs and loyalty, from customer experience to new assistance models, from real-time settlement and reduction of the costs of claims to fraud prevention.

To offer innovative payment solutions in the areas of mobility, health, home and financial education, UnipolPay was established, an electronic money institution (IMEL) duly authorised to provide payment and electronic money services. In the insurance sector, artificial intelligence and machine learning solutions are being researched to obtain granular information on risks and customers and further automate decision-making processes.

Adoption of the cooperative compliance programme

On 22 December 2023, UnipolSai Assicurazioni S.p.A. submitted an application for adoption of the cooperative compliance programme pursuant to Art. 7, paragraph 2, Italian Legislative Decree no. 128 of 5 August 2015, on its own account and on behalf of Unipol Gruppo S.p.A. as the entity exercising management and control. Subsequently, on 19 January 2024, support documentation for the application was sent to the Italian Revenue Agency pursuant to point 4.5, Measure no. 54237 of 14 April 2016.

As part of the activities to verify the requirements for eligibility to access the cooperative compliance programme, on 25 January 2024 the Italian Revenue Agency issued two separate requests for information, pursuant to point 5.3 of the aforementioned Measure, effectively opening the initial assessment phase of the programme (Company Level Assessment), to verify compliance of the governance of the Tax Control Framework and the tax risks map with the principles and requirements of the programme. Subsequently, following the response to these requests for information, the Italian Revenue Agency will launch the Activity Level Assessment phase which is expected to terminate by the end of 2024 with acceptance of UnipolSai Assicurazioni S.p.A. and Unipol Gruppo S.p.A. into the cooperative compliance programme.

IT services

During 2023, activities were structured according to the three lines of action set forth in the ICT Strategic Plan.

I. Insurance Core Business Digitalisation and Process Automation:

- the development activities of the new "NEW CORE Single Product" platform continued and as of November 2023, the first release of the new system on the Vehicle, Home and Family protection areas was released into production on an initial group of pilot agencies, while activities continue in order to complete the platform and create the remaining areas that will be released over the coming year;
- the creation of the new **"Individual Life FE"** was completed, which simplifies after-sales activities in the agency, and the roll-out began across the network;
- as part of the **Multi-channel and Hybrid Sales** channel, a new sales channel was activated through the Contact Centre, the Customer Experience was optimised for the placement of Pet, Travel and Home products and new functions were integrated for the sale and management of the UnipolMove electronic toll payment service;
- on the AI (Artificial Intelligence) front, the new CHIARA chatbot was released on the APP and Web to support the Home product, created using new "Generative AI" technologies, and a new framework began being introduced for the development and monitoring of AI projects.
- 2. Evolution of technological platforms:
 - the new agency infrastructure (Next Gen Agency) was rolled out, which is based on the intensive use of internet connections and devices owned by agencies to support Network digitalisation and mobility;
 - **technological upgrading activities** were completed, which led to the replacement of IBM mainframes with new Z16 hosts and another 50 software products with new, more modern solutions that made it possible to improve the technologies used as well as reduce operating costs;
 - the process of extending the use of the Cloud set forth in the Strategic Plan continued, and **framework** agreements were signed with Google and AWS.
- 3. Integration and development of new ecosystems and Cybersecurity:
 - the **new UNIPORT Platform** for Bancassurance was designed and built, to support the sale of insurance products in the branch and on digital channels (Web and APP), integrated with banking systems and processes. The first digital product, UniSalute Sorriso, was also released on the BPER APP;
 - in the **Cybersecurity** area, migration to the new Microsoft "extended detection and response" platform was completed, introducing new security detection and management functions supported by AI algorithms.

Communications

In 2023, activities related to the Digital Image sphere were characterised by strong integration and cross action between the web and social areas, to increasingly harmonise them and to create reciprocal synergies in the Group's communications. The institutional content of the *unipol.it* and *unipolsai.com* websites has been continuously updated and the supervision of the shared information on these channels is increasingly based on a wider brand awareness.

A technological and functional upgrade and re-platforming project was also launched on both websites, together with significant updates on specific areas, in particular the Sustainability section and the Advertising & Brand section, with the publication of the new multimedia advertising campaign "Always one step ahead".

As concerns the Corporate Sponsorship Program, projects continued that seek to enhance the company's image by associating it with high-level partners and events, participating in events that have seen Unipol and UnipolSai alongside personalities of the sports, cultural and social spheres, with a view to long-term continuity.

On the sports front, digital projects were of particular importance, with original quality productions, relating to Ducati Corse with UnipolSai's sponsorship of the Team participating in the MotoGP world championship, and the Serie A Basketball League with the championship and play-offs sponsored by UnipolSai.

The originality and variety of the integrated communication actions carried out have guaranteed a strong impact in terms of both visibility and constant dialogue with society, with branded content (posts, videos) - created specifically for the most important projects - that has reached a broad and diversified target throughout the country through institutional websites and corporate social channels YouTube, Facebook, Instagram and X-Twitter, generating a reach of over 36m and over 44m impressions.

Non-recurring significant transactions and atypical and/or unusual transactions

For information on non-recurring significant transactions, please refer to the "Information on significant events" section relating to the merger which involved UnipolSai and UnipolRe.

Prompt disclosure on this transaction was provided to the market through specific press releases.

In 2023 there were no significant non-recurring events and transactions or atypical and/or unusual transactions, aside from any reported among the main events of the period, that, because of their significance, importance, nature of the counterparties involved in the transaction, transfer pricing procedures, or occurrence close to the end of the year, could give rise to doubts relating to: the accuracy and completeness of the information in the present documentation, a conflict of interest, the safeguarding of the company's assets or the protection of non-controlling shareholders.

Statement pursuant to Art. 2.6.2, paragraph 9 of the Regulation governing markets organised and managed by Borsa Italiana SpA

Pursuant to the requirements set forth in Art. 2.6.2, paragraph 8 of the Regulation governing markets organised and managed by Borsa Italiana SpA with reference to subsidiaries subject to the management and coordination of another company, it is hereby stated that the conditions set forth in Art. 16 of Consob Regulation no. 20249/2017 exist for UnipolSai.

Report on corporate governance and ownership structures for 2023

The information required by Art. 123-bis, Italian Legislative Decree 58 of 24 February 1998 as amended is included in the Annual Report on Corporate Governance, approved by the Board of Directors and published together with the management report.

The Annual Report on Corporate Governance is available in the "Governance/Corporate Governance System/Annual Report" Section on the Company's website (www.unipolsai.it).

Communication of non-financial information

With respect to the obligations laid out by Italian Legislative Decree 254 of 30 December 2016, on the communication of non-financial and diversity information by certain large undertakings and groups, please note that UnipolSai is not subject to this obligation as one of the cases of exemption and equivalence laid out in Art. 6, paragraph 2 applies to it, given that it is a subsidiary company included within the Consolidated Non-Financial Statement prepared by Unipol Gruppo.

Significant events after the reporting period

Group corporate rationalisation project

On 16 February 2024, the Board of Directors of UnipolSai Assicurazioni approved a project for the corporate rationalisation of the Unipol Group (the "**Transaction**"), to be carried out through the merger by incorporation (the "**Merger**") of UnipolSai, as well as Unipol Finance S.r.l., UnipolPart I S.p.A. and Unipol Investment S.p.A., companies wholly owned by Unipol Gruppo that hold investments in UnipolSai (the "**Intermediate Holding Companies**") into the holding company Unipol Gruppo.

The Merger swap ratio, determined by the administrative bodies of Unipol Gruppo and UnipolSai, is 3 Unipol Gruppo shares for every 10 UnipolSai shares.

As part of the Transaction, Unipol Gruppo also announced a voluntary public purchase offer (the "**Offer**") concerning all of the ordinary shares of UnipolSai not held directly or indirectly by Unipol Gruppo. The Offer concerns a maximum of 417,386,600 UnipolSai shares, representing 14.750% of the share capital. Unipol Gruppo will pay each participant in the Offer consideration of ≤ 2.700 (*cum dividend*, i.e. including the coupons relating to any dividends distributed by UnipolSai) for each share for which the Offer is accepted.

The Transaction will involve the streamlining of the corporate structure of the Unipol Group, while also simplifying the group's unitary management and governance decision-making processes, allowing UnipolSai shareholders that choose not to accept the Offer to:

- (i) continue to be shareholders of one of the leading Italian insurance companies, listed on regulated markets, which will also act as parent of the Unipol Group, in line with the best national and international practices;
- (ii) hold a share characterised by a significantly higher level of liquidity than that of the UnipolSai share;
- (iii) increase its interest in the capital of the Unipol Group's bancassurance business partners (BPER and Banca Popolare di Sondrio), with benefits in terms of expected profitability and diversification in relation to both sources of revenue and risk factors.

UnipolSai and Unipol Gruppo also signed a framework agreement (the **"Framework Agreement**") intended to (i) establish the main terms and conditions of the Transaction, (ii) govern the preparatory and/or functional activities for its implementation, as well as (iii) establish the relative timing, the interim management of the Group companies and the Transaction conditions and methods of execution.

Subject to finalisation of the Merger, all UnipolSai shares will be cancelled and exchanged for Unipol Gruppo shares by Unipol Gruppo, with the exception of shares held directly and indirectly through the Intermediate Holding Companies, and treasury shares held by UnipolSai, which will be cancelled with no share swap. In order to assign the swap shares, Unipol Gruppo may approve an increase in its share capital by a maximum of €299,742,415.54, by issuing up to 125,258,009 new ordinary shares with normal dividend rights. Furthermore, if, on conclusion of the Offer, Unipol Gruppo directly and indirectly holds the entire share capital of UnipolSai, it will not be necessary to issue Unipol Gruppo shares and the Merger will take place with no share swap.

The Merger will be subject to the approval of the extraordinary shareholders' meetings of, respectively, UnipolSai, Unipol Gruppo and the Intermediate Holding Companies, and its completion will be subject, *inter alia*, without prejudice to the waiver of the parties where permitted, to obtaining the necessary regulatory authorisations and the non-occurrence of particularly significant events such as to significantly affect the assumptions underlying the Merger.

The Extraordinary Shareholders' Meeting of Unipol Gruppo convened to approve the Merger will also be called upon to express an opinion on the amendment to the By-Laws of Unipol Gruppo made necessary, among other things, by the change in the corporate purpose. The holders of ordinary Unipol Gruppo shares who did not participate in the approval of the Merger Plan and, therefore, in the amendment of the corporate purpose, will have the right of withdrawal pursuant to Art. 2437, paragraph 1, letter a) of the Italian Civil Code (the "**Right of Withdrawal**").

The effectiveness of the Right of Withdrawal is subject to the finalisation of the Merger which, in turn, is subject, *inter alia*, to the circumstance that the total outlay of Unipol Gruppo against any exercise of the Right of Withdrawal does not exceed €100m, without prejudice to the waiver of Unipol Gruppo and UnipolSai.

Any approval of the Merger resolution will not give rise to any right of withdrawal in favour of UnipolSai shareholders, as none of the conditions in Art. 2437 of the Civil Code or in other legal provisions are satisfied.

Without prejudice to the above, the Merger is expected to be completed by the end of 2024.

The Merger qualifies as a "related party transaction" pursuant to the Regulation on Transactions with Related Parties adopted by CONSOB with resolution no. 17221 of 12 March 2010, as amended (the "**RPT Regulation**") and the procedures for carrying out transactions with related parties adopted by UnipolSai, by virtue of the relationship of control between Unipol Gruppo and UnipolSai, and - specifically - as a transaction with related parties "of major significance".

Therefore, the Framework Agreement was approved by the UnipolSai Board of Directors after obtaining the favourable opinion of the Related Party Transactions Committee regarding the interest of UnipolSai in the Transaction as well as the cost effectiveness and substantial fairness of the relative conditions.

Merger by incorporation of Centri Medici Dyadea into Società e Salute SpA

On 14 December 2023, the deed for the merger by incorporation of Centri Medici Dyadea Srl into Società e Salute was signed. Considering that the share capital of the companies participating in the merger is entirely held by the same sole shareholder UnipolSai, pursuant to Art. 2505 of the Civil Code, the Merger took place in simplified form, did not entail an increase in the share capital of the incorporating company and took place through the cancellation of the equity investment constituting the share capital of the merged company. The Merger became effective for legal, accounting and tax purposes as of 1 January 2024. The carrying amount of Società e Salute was increased by an amount equal to the carrying amount of Centri Medici Dyadea. Following the merger of Centri Medici Dyadea, Società e Salute acquired 100% of the share capital of Gratia et Salus for a total of ξ 3,707k.

Trade union agreement relating to the Supplementary Corporate Agreement

On 28 February 2024, a possible bridge agreement was signed with the Trade Unions, subject to the approval of workers in the insurance sector by means of a referendum and by the Board of Directors on 21 March 2024. The aim of this agreement was to improve company welfare benefits (supplementary pension and welfare credit, the latter valid for 2024), while also recognising an improvement in the Variable Company Bonus, in correlation with the use of holidays and mandatory training, and a one-off amount for the years 2022 and 2023.

UnipolSai and Ducati Corse together in the MotoGP challenge

The new great challenge of Ducati Corse in the MotoGP World Championship will again see UnipolSai across the side panels of the Borgo Panigale team as Official Sponsor through a renewed partnership already for the 2024 and 2025 seasons. The agreement with Ducati sees the UnipolSai brand present on the riders' suits, on their caps, on the team uniforms and on the tail of the two red sport bikes of Borgo Panigale, as well as on various other Ducati Corse materials provided in the paddock for each of the 22 scheduled races, starting with the inaugural Qatar GP on the weekend of 8-10 March 2024. The renewed partnership between UnipolSai and the Borgo Panigale company therefore confirms the common path of two excellent Italian brands, united by shared values, passion and aptitude for innovation.

Recognitions

On 8 February 2024, during the award ceremony of the MF Insurance Awards 2024, 4 "Compagnia di Valore" awards were won by UnipolSai for the "Best technical result": "Best Technical Result in the Assistance Class", "Best Technical Result in the Land Vehicle Hulls Class", "Best Technical Result in the Legal Expenses Class" and "Best Technical Result in the General TPL Class". *UnipolSai* also won the Insurance Elite award ("Best ecosystem strategy") for the new business acquisition campaign for healthcare (Centro Medico Santagostino) and mobility (long-term rental) in symbiosis with the protection offer, in addition to the MF Innovazione award for the Omnichannel Evolution of the distribution model.

Business outlook

International macroeconomic forecasts for the year 2024 are characterised by expectations of a gradual recovery, moreover already underway towards the end of 2023, of the inflationary tensions that followed the rally in raw materials and the critical logistics issues triggered by the pandemic crises and the war between Russia and Ukraine. The financial markets therefore expect a reduction in interest rates by the main Central Banks during 2024.

However, uncertainties surrounding the global economy persist, with very low growth estimates in the Eurozone, and high concerns about growing geopolitical tensions exacerbated by the ongoing conflict in Palestine and the threat of its expansion to the Red Sea area, with repercussions on transport costs and delays in the supply chain. In Italy, despite the drives deriving from the NRRP, GDP growth is still expected to be weak after the modest increase of 0.9% recorded in 2023.

With regard to the Non-Life insurance business, the effects of ongoing climate change, which generated a peak in claims in 2023, are leading to changes in products, at both tariff and regulatory level, in addition to a revision of reinsurance treaties. As concerns MV TPL, although in a still highly competitive market context, ongoing actions are aimed at achieving positive margins by favouring portfolio selection and cost containment, also thanks to the know-how acquired in the area of telematics and the constant increase in MV claims channelled to the UnipolService and UnipolGlass networks, allowing for excellent results in terms of limiting average repair costs.

In the Life segment, traditional Class I products will continue to be offered across all production networks in 2024 as well, to promote the profitability of segregated funds, alongside multi-segment and protection products, while maintaining leadership in the Pension Funds sector.

As set forth in our 2022-2024 Strategic Plan, after two years in which all ecosystems in which the Group is active recorded strong growth, both internally and externally, in 2024 activities will be focused on the integration and consolidation of the various businesses. In this sense, the Dyadea health centres merged as of 1 January 2024 with the Santagostino Medical Centres. Together, they have 45 facilities in different Italian cities and strengthen the offer of the Welfare ecosystem, which is one of the Group's main strategic assets.

Overall, the information currently available makes it possible to confirm, in the absence of currently unforeseeable events, also linked to the deterioration of the reference context, that its consolidated income trends for the year under way are in line with the objectives laid out in the 2022-2024 Strategic Plan.

Bologna, 21 March 2024

The Board of Directors



FINANCIAL STATEMENTS FOR THE YEAR 2023

/

Financial statements

Statement of Financial Position Year 2023 Amounts in €

Annex I

Company UnipolSai Assicurazioni S.p.A.

Share capital

Subscribed € 2,031,456,338 Paid-up € 2,031,456,338

Registered Office at BOLOGNA - Via Stalingrado 45

Statement of financial position ASSETS

	AMOUNTS FOR THE YEAR							
A. SUBSCRIBED CAPITAL, UNPAID							1	
of which called			2					
B. INTANGIBLE ASSETS								
1. Acquisition commissions to be amortised	-							
a) Life business	3	68,372,532						
b) Non-Life business	4	15,832,916	5	84,205,448				
2. Other acquisition costs			6					
3. Start-up and expansion costs			7					
4. Goodwill			8	249,148,474				
5. Other long-term costs			9	417,012,343			10 750,366,265	
C. INVESTMENTS								
I - Land and buildings	-							
1. Property for corporate business			11	523,595,866				
2. Property for use by third parties			12	605,751,321				
3. Other property			13	9,222,837				
4. Other property rights			14	2,279,472				
5. Fixed assets in progress and payments on account			15		16	1,140,849,496		
II - Investments in group companies and other investees			.5					
1. Shares and holdings in:								
a) holding companies	17	2,861,411						
b) subsidiaries	18	3,128,695,495						
c) affiliates	19	63,341,551						
d) associates	20	80,632,300						
e) other	21	500,133,951	22	3,775,664,708				
2. Bonds issued by								
a) holding companies	23							
b) subsidiaries	24							
c) affiliates	25							
d) associates	26							
e) other	27	70,383,747	28	70,383,747				
3. Loans to:								
a) holding companies	29							
b) subsidiaries	30	836,812,577						
c) affiliates	31							
d) associates	32	6,015,319						
e) other	33		34	842,827,896	35	4,688,876,351		
			to be c	arried forward			750,366,265	

		AMOUNTS FOR THE PREVIOUS YEAR						
					181			
		182						
183	65,502,799							
184	16,058,757	185 81,5	61,556					
		186						
		187						
		188 288,85	53,095					
			54,448		190 737,779,099			
		191 486,65	59,485					
			412,191					
			95,978					
		194 2,2	279,472					
		195		196 1,139,447,126				
197	2,561,414							
198 3	,349,589,098							
199	63,341,551							
200	31,154,159							
201	333,334,516	202 3,779,98	80,738					
203								
204								
205								
206	32,326,501		326,501					
207	32,320,301	208 32,3	20,301		<u> </u>			
209								
209	336,812,577							
210	55-1511							
211	8,323,518							
213		214 345,13	36,095	4,157,443,334				
		to be carried forward			737,779,099			

Statement of financial position

ASSETS

		AMOUNTS FOR THE YEAR							
			amoun	t carried forward				750,366,265	
C. INVESTMENTS (continued)								19-19-19	
III - Other financial investments									
1. Shares and holdings	_								
a) Listed shares	36	1,046,956,697							
b) Unlisted shares	37	247,146,007							
c) Holdings	38	_ ///: 10/00/	39	1,294,102,704					
2. Mutual investment fund units			40	4,973,956,436					
3. Bonds and other fixed-yield securities	_		40	1137 313 3 - 113 -					
a) listed	41	28,936,704,434							
b) unlisted	42	528,662,512							
c) convertible bonds	43	5============	44	29,465,366,946					
4. Loans	- +5		44						
a) collateralised loans	45								
b) loans on policies	45	10,361,280							
c) other loans	40	11,112,299	48	21,473,579					
5. Mutual investment units	4/	,	40	2117131313					
6. Bank deposits			50	9,363,562					
7. Sundry financial investments			50	23,440,574	52	35,787,703,801			
IV - Deposits with ceding companies			10	25,775,577	53	378,166,530	54	41,995,596,178	
D. INVESTMENTS BENEFITING LIFE BUSINESS POLICYHOLDERS THAT BEAR THE RISK AND INVESTMENTS ARISING FROM PENSION FUND MANAGEMENT									
I - Investments linked to investment funds and market indices					55	1,274,330,394			
II - Investments arising from pension fund management					56	6,087,095,769	57	7,361,426,163	
D. bis TECHNICAL PROVISIONS - REINSURERS' SHARE									
I - NON-LIFE BUSINESS									
1. Premium provision			58	89,598,707					
2. Claims provision			59	846,982,528					
3. Provision for profit sharing and reversals			60						
4. Other technical provisions			61		62	936,581,235			
II - LIFE BUSINESS			0.		02	334347 33			
1. Mathematical provisions			63	12,327,365					
2. Premium provision from supplementary insurance	_		64						
3. Provision for amounts payable			65	2,336,111					
4. Provision for profit sharing and reversals			66	_,,					
5. Other technical provisions			67						
 Technical provisions where the investment risk is borne by policyholders and provisions arising from pension fund management 			68		69	14,663,476	70	951,244,711	
				arried forward				51,058,633,317	

	AMOUNTS FOR THE PREVIOUS YEAR									
737,779,099			amount carried forward							
				1,539,480,289	216					
				248,929,898	217					
		87	219 1,788,410,18		218					
			220 5,107,661,602							
				29,288,975,408	221					
				532,484,754	222					
		62	224 29,821,462,162	2,000	223					
					225					
				11,597,742	226					
		56	228 21,915,856	10,318,114	227					
			229							
			230 19,096,833							
	36,798,404,865		₂₃₁ 39,858,226							
₂₃₄ 42,290,461,254	195,165,929	2								
	1120.024.011									
	1,139,934,611 4,644,463,886	2								
₂₃₇ 5,784,398,497	4,044,403,000	2								
		01	95 051 69							
			238 85,951,68 239 412,587,602							
		02								
	498,539,283	2	240							
		24	241							
		27	243 12,269,32							
			244							
		48	245 2,044,848							
			246							
			247							
250 512,853,458	14,314,175	24	248							
49,325,492,308			to be carried forward							

Statement of financial position

ASSETS

		AMOUNTS FOR THE YEAR						
		amount carried forward		51,058,633,317				
E. RECEIVABLES								
I - Receivables relating to direct insurance business from:								
1. Policyholders								
a) for premiums for the year	71 642,135,573	3						
b) for premiums for previous years	72 2,935,938							
2. Insurance intermediaries		74 959,784,950						
3. Insurance company current accounts		75 18,494,918						
 Policyholders and third parties for amounts to be collected 		76 165,452,840						
II - Receivables relating to reinsurance business, from:								
1. Insurance and reinsurance companies		78 212,007,923						
2. Reinsurance intermediaries		79 6,072	80 212,013,995					
III - Other receivables			81 3,370,505,974	82 5,371,324,188				
F. OTHER ASSETS								
I - Property, plant and equipment and inventories:								
 Office furniture and machines and internal means of transport 		83 49,857,603						
2. Movable assets entered in public registers		84						
3. Plant and equipment		85 21,445,545						
4. Inventories and sundry goods		86 4,379,840						
II - Cash and cash equivalents								
1. Bank deposits and post office accounts		88 537,341,935						
2. Cheques and cash in hand		89 20,663						
IV - Other assets								
1. Transitory reinsurance accounts		92						
2. Sundry assets		93 878,981,746	878,981,746	95 1,492,027,332				
G. ACCRUALS AND DEFERRALS								
1. Interest			96 347,565,404					
2. Rental income			97 3,509,417					
3. Other accruals and deferrals			98 32,470,693					
TOTAL ASSETS				100 58,305,530,351				

AMOUNTS FOR THE PREVIOUS YEAR										
	amount carried forward		49,325,492,308							
251 573,265,572										
252 2,916,298	253 576,181,870									
	254 999,063,718									
	255 21,524,811									
	256 132,659,274	257 1,729,429,673								
	258 40,587,103									
	259 6,226	260 40,593,329								
		261 2,506,597,759	262 4,276,620,761							
	263 48,782,733									
	264									
	265 17,590,632									
	266 4,379,840	267 70,753,205								
	268 461,324,669									
	269 17,965									
	272									
	273 946,559,341	274 946,559,341	275 1,478,655,180							
		276 308,664,830								
		277 3,696,422								
		278 31,662,953	279 344,024,205							
			280 55,424,792,454							

ſ

Statement of financial position

LIABILITIES AND SHAREHOLDERS' EQUITY

		AMOUN	NTS FOR THE YEAR		
A. SHAREHOLDERS'EQUITY					
I - Subscribed capital or equivalent provision		101	2,031,456,338		
II - Share premium reserve		102	407,255,806		
III - Revaluation reserves		103	96,559,196		
IV - Legal reserve		104	406,291,268		
V - Statutory reserve		105			
VI - Reserve for shares of the holding company		400	2,861,411		
VII - Other reserves		107	2,772,313,170		
VIII - Retained profit (loss)		108			
IX - Profit (loss) for the year		109	624,483,966		
X - Negative reserve for treasury shares		401	(2,228,964)	110	6,338,992,191
B. SUBORDINATED LIABILITIES		401	(=====;3 = 1)		
C. TECHNICAL PROVISIONS				111	1,750,000,000
I - NON-LIFE BUSINESS					
1. Premium provision	112 3,194,193,047	,			
2. Claims provision	113 11,377,080,823				
3. Provision for profit sharing and reversals	114 3,524,329				
4. Other technical provisions	115 751,501				
5. Equalisation provisions	116 49,881,901		14,625,431,601		
II - LIFE BUSINESS	10 15/	117			
1. Mathematical provisions	118 25,744,524,091				
2. Premium provision from supplementary insurance	119 646,315				
3. Provision for amounts payable	120 259,660,218				
4. Provision for profit sharing and reversals	121 5,200,051				
5. Other technical provisions	122 98,597,038		26,108,627,713	124	40,734,059,314
D. TECHNICAL PROVISIONS WHERE THE INVESTMENT RISK IS BORNE BY POLICYHOLDERS AND ARISING FROM PENSION FUND MANAGEMENT		120	20,00,027,71	124	
 Provisions relating to contracts connected to investment funds and market indices 		125	1,274,330,393		
II - Provisions arising from pension fund management		125	6,087,095,769	127	7,361,426,162
	to be carried forward	120	0,00,10,00,00	12/	56,184,477,667

AMOUNTS FOR THE PREVIOUS YEAR								
	281	2,031,456,338						
	282	407,255,806						
	283	96,559,196						
	284	406,291,268						
	285							
	500	2,561,414						
	287	3,080,620,830						
	288							
	289	144,730,885						
	501	(2,487,847)	290	6,166,987,890				
			291	1,830,000,000				
292 3,099,848,329								
294 3,706,388								
295 462,524								
₂₉₆ 95,645,896	297	13,063,676,143						
298 25,849,264,973								
299 674,995								
300 250,133,242								
₃₀₁ 5,908,653								
₃₀₂ 98,004,725	303	26,203,986,588	304	39,267,662,731				
	305	1,139,934,611						
	306	4,644,463,885	307	5,784,398,496				
to be carried forward				53,049,049,117				

ſ

Statement of financial position

LIABILITIES AND SHAREHOLDERS' EQUITY

		AMOUNTS FOR THE YEAR				
	amount carried forward				56,184,477,66	
E. PROVISIONS FOR RISKS AND CHARGES					5-1 11 11 11	
1. Post-employment benefits and similar obligations		128	1,553,390			
2. Provisions for taxes		129	13,468,914			
3. Other provisions		130	463,753,209	131	478,775,51	
F. DEPOSITS RECEIVED FROM REINSURERS					129,364,9	
G. PAYABLES AND OTHER LIABILITIES				132	129,304,9	
 Payables arising from direct insurance business, to: 						
1. Insurance intermediaries	133 34,976,40	06				
2. Insurance company current accounts	134 12,083,5					
3. Policyholders for guarantee deposits and premiums	135 30,655,9					
4. Guarantee funds in favour of the policyholders	136 112,0		77,827,962			
II -Payables arising from reinsurance business, to:		5 .5/	1111 113			
1. Insurance and reinsurance companies	138 69,580,49	98				
2. Reinsurance intermediaries	139 3,486,1		73,066,690			
III - Bond loans		141				
IV - Payables to banks and financial institutions		142				
V - Collateralised payables		143				
VI - Sundry loans and other financial payables		144	2,289,768			
VII - Post-employment benefits		145	26,607,868			
VIII - Other payables		. 15				
1. Policyholders' tax due	146 149,590,34	19				
2. Sundry tax payables	147 32,181,0					
3. Social security charges payable	148 31,938,3	34				
4. Sundry payables	149 180,975,8		394,685,560			
IX - Other liabilities						
1. Transitory reinsurance accounts	151					
2. Commissions for premiums under collection	152 121,145,74	10				
3. Sundry liabilities	153 767,849,1	32 154	888,994,922	155	1,463,472,7	
H. ACCRUALS AND DEFERRALS						
1. Interest		156	48,644,396			
2. Rental income		157	30,829			
3. Other accruals and deferrals		158	764,225	159	49,439,4	
TOTAL LIABILITIES AND SHAREHOLDERS' EQUITY				160	58,305,530,3	

AMO	AMOUNTS FOR THE PREVIOUS YEAR						
amount carried forward				53,049,049,117			
	308	1,409,349					
	309	27,908,508					
	310	538,842,578	311	568,160,435			
			312	125,336,728			
313 25,964,291							
314 8,682,442							
315 27,829,370							
316 360,179	317	62,836,282					
318 68,635,568							
319 339,839	320	68,975,407					
	321						
	322						
	323						
	324	5,631,810					
	325	39,737,427					
326 152,820,466							
327 29,588,570							
328 34,713,002		C C-0 - 00					
329 396,556,450	330	613,678,488					
331 332 88,686,883							
_		841,071,873		1,631,931,287			
333 752,384,990	334	041,071,073	335	1,031,931,207			
	336	50,011,820					
	337	14,787					
	338	288,280	339	50,314,887			
			340	55,424,792,454			

The undersigned declare that these financial statements are truthful and comply with the records.

Legal representatives of the Company (*)

The Chairman

Carlo Cimbri

 $\binom{\gamma_{n}}{\gamma_{n}}$

(*) For foreign companies, a signature of the general representative for Italy is required.

(**) Specify the office of the party signing

Financial statements

Income statement Year 2023 Amounts in €

Annex II

Company UnipolSai Assicurazioni S.p.A.

Share capital Subscribed € 2,031,456,338

Paid-up € 2,031,456,338

Registered Office at BOLOGNA - Via Stalingrado 45

Income statement

		AMOUNTS FOR THE YEAR					
	I. NON-LIFE BUSINESS TECHNICAL ACCOUNT						
1.	EARNED PREMIUMS, NET OF REINSURANCE						
	a) Gross premiums written			1	7,439,667,488		
	b) (-) Premiums ceded to reinsurers			2	280,586,279		
	c) Change in the gross amount of the premium provision			3	72,463,711		
	d) Change in reinsurers' share of the premium provision			4	1,659,718	5	7,088,277,216
2.	(+) INVESTMENT INCOME TRANSFERRED FROM THE NON-TECHNICAL ACCOUNT (ITEM III.6)					6	455,510,534
3.	OTHER TECHNICAL INCOME, NET OF REINSURANCE					7	17,001,626
4.	CHARGES RELATING TO CLAIMS, NET OF AMOUNTS RECOVERED AND REINSURANCE						
	a) Amounts paid						
	aa) Gross amount	8	4,923,849,520				
	bb) (-) reinsurers' share	9	163,479,513	10	4,760,370,007		
	b) Change in recoveries net of the reinsurers' share						
	aa) Gross amount	11	204,830,448				
	bb) (-) reinsurers' share	12	22,566,268	13	182,264,180		
	c) Change in claims provision						
	aa) Gross amount	14	804,279,749				
	bb) (-) reinsurers' share	15	434,834,882	16	369,444,867	17	4,947,550,694
5.	CHANGE IN OTHER TECHNICAL PROVISIONS, NET OF REINSURANCE					18	288,977
6.	REVERSALS AND PROFIT SHARING, NET OF REINSURANCE					19	2,909,787
7.	OPERATING EXPENSES:						
	a) Acquisition commissions			20	1,310,814,917		
	b) Other acquisition costs			21	269,566,978		
	 c) Change in commissions and other acquisition costs to be amortised 			22	(225,842)		
	d) Collection commissions			23	164,621,675		
	e) Other administrative expenses			24	417,782,408		
	f) (-) Commissions and profit sharing from reinsurers			25	80,896,060	26	2,082,115,760
8.	OTHER TECHNICAL CHARGES, NET OF REINSURANCE					27	145,673,531
9.	CHANGE IN EQUALISATION PROVISIONS					28	(45,763,995)
10.	NON-LIFE BUSINESS TECHNICAL RESULT (Item III.1)					29	428,014,622

	AMOL	JNTS F	FOR THE PREVIOUS	YEAR	
		111	7,199,913,824		
		112	299,379,816		
		113	84,574,826		
		114	(3,727,627)	115	6,812,231,555
					100 600 165
				116	120,602,465
				117	15,866,353
118 4,580,0	101 220				
	561,943	120	4,474,429,396		
	501,945	120	4,474,429,390		
	650,518				
		123	141,029,820		
124 (4,60	04,310)				
	587,398	126	(17,291,708)	127	4,316,107,868
				128	(64,450)
				129	2,184,848
		130	1,306,148,396		
		131	305,862,534		
			044.000		
		132	811,002		
		133	161,461,972		
		134	400,946,402		2 000 714 556
		135	82,893,746	136	2,090,714,556
				137	99,421,900 6,457,310
				138	433,878,341
				139	455,070,341

Income Statement

		AMOUNTS FOR THE YEAR					
	II. LIFE BUSINESS TECHNICAL ACCOUNT						
1.	PREMIUMS FOR THE YEAR, NET OF REINSURANCE:						
	a) Gross premiums written			30	3,811,025,426		
	b) (-) Premiums ceded to reinsurers			31	8,191,832	32	3,802,833,594
2.	GAINS ON INVESTMENTS:						
	a) Gains arising from shares and holdings			33	71,642,978		
	(of which: from group companies and other investees			34	34,218,323)	
	b) Gains on other investments:						
	aa) from land and buildings	35	154,275				
	bb) from other investments	36	922,277,120	37	922,431,395		
	of which: from group companies and other investees			38	13,582,844)	
	c) Reversals of value adjustments on investments			39	83,500,223		
	d) Gains on realisation of investments			40	93,411,256		
	of which: from group companies and other investees			41		42	1,170,985,852
3.	UNREALISED GAINS RELATING TO INVESTMENTS BENEFITING POLICYHOLDERS THAT						
	BEAR THE RISK AND INVESTMENTS ARISING FROM PENSION FUND MANAGEMENT					43	515,515,559
4.	OTHER TECHNICAL INCOME, NET OF REINSURANCE					44	53,675,879
5.	CHARGES RELATING TO CLAIMS, NET OF REINSURANCE						
	a) Amounts paid						
	aa) Gross amount	45	3,177,901,006				
	bb) (-) Reinsurers' share	46	3,009,670	47	3,174,891,336		
	b) Change in provision for amounts payable						
	aa) Gross amount	48	8,833,459				
	bb) (-) Reinsurers' share	49	291,263	50	8,542,196	51	3,183,433,532
6.	CHANGE IN MATHEMATICAL PROVISIONS AND OTHER TECHNICAL PROVISIONS, NET OF REINSURANCE						
	a) Mathematical provisions						
	aa) Gross amount	52	(167,006,995)				
	bb) (-) Reinsurers' share	53	58,038	54	(167,065,033)		
	b) Premium provision from supplementary insurance:						
	aa) Gross amount	55	(28,680)				
	bb) (-) Reinsurers' share	56		57	(28,680)		
	c) Other technical provisions						
	aa) Gross amount	58	592,313				
	bb) (-) Reinsurers' share	59		60	592,313		
	d) Technical provisions where the investment risk is borne						
	by the policyholders and arising from pension fund management						
	aa) Gross amount	61	1,638,642,194				
	bb) (-) Reinsurers' share	62		63	1,638,642,194	64	1,472,140,794

	AMOU	UNTS F	OR THE PREVIOUS	YEAR	
		140	3,392,523,553		
		141	7,855,853	142	3,384,667,700
		143	76,178,450		
(of which: from group companies and other investees		144	42,100,888)	
145	146,837				
146	979,125,470	147	979,272,307		
(of which: from group companies and other investees		148	12,865,184)	
		149	27,441,092		
		150	163,035,487		
(of which: from group companies and other investees		151	165,120	152	1,245,927,336
				150	181,270,146
				153 154	46,149,920
				154	40,149,920
155	2,619,752,976				
156	4,493,836	157	2,615,259,140		
		.5/			
158	(19,895,404)				
159	149,526	160	(20,044,930)	161	2,595,214,210
162	328,170,075				
163	408,080	164	327,761,995		
	1- 00 1				
165	(3,867)				
166		167	(3,867)	+	
	1 40 4 60 2				
168	1,484,682		1,484,682		
169		170	1,404,082		
וקו	392,294,772				
172		173	392,294,772	174	721,537,582

Income Statement

		AMOUNTS FOR THE YEAR					
7.	REVERSALS AND PROFIT SHARING, NET OF REINSURANCE					65	332,639
8.	OPERATING EXPENSES:						
	a) Acquisition commissions			66	51,689,124		
	b) Other acquisition costs			67	38,200,554		
	 c) Change in commissions and other acquisition costs to be amortised 			68	2,869,732		
	d) Collection commissions			69	4,840,073		
	e) Other administrative expenses			70	67,862,773		
	f) (-) Commissions and profit sharing from reinsurers			71	498,269	72	159,224,523
9.	ASSET AND FINANCIAL CHARGES:						
	a) Investment management expenses and interest expense			73	103,229,023		
	b) Value adjustments to investments			74	65,708,419		
	c) Losses on realisation of investments			75	80,187,302	76	249,124,744
10.	UNREALISED ASSET AND FINANCIAL CHARGES RELATING TO INVESTMENTS BENEFITTING POLICYHOLDERS THAT BEAR THE RISK AND INVESTMENTS ARISING FROM PENSION FUND MANAGEMENT					77	120,332,504
11.	OTHER TECHNICAL CHARGES, NET OF REINSURANCE					78	59,021,494
12.	(-) SHARE OF PROFITS ON INVESTMENTS TRANSFERRED TO NON-TECHNICAL ACCOUNT (item III.4)					79	94,094,125
13.	LIFE BUSINESS TECHNICAL RESULT (item III.2)					80	205,306,529
	III. NON-TECHNICAL ACCOUNT						
1.	NON-LIFE BUSINESS TECHNICAL RESULT (item l.10)					81	428,014,622
2.	LIFE BUSINESS TECHNICAL RESULT (item II.13)					82	205,306,529
3.	GAINS ON NON-LIFE BUSINESS INVESTMENTS:						
	a) Gains arising from shares and holdings			83	145,349,846		
	(of which: from group companies and other investees			84	83,906,487)	
	b) Gains on other investments:						
	aa) from land and buildings	85	39,425,703				
	bb) from other investments	86	396,280,702	87	435,706,405		
	(of which: from group companies and other investees			88	38,479,501)	
	c) Reversals of value adjustments on investments			89	53,043,582		
	d) Gains on realisation of investments			90	357,657,587		
	(of which: from group companies and other investees			91		92	991,757,420

AMO	UNTS	FOR THE PREVIOUS	YEAR	
			175	732,036
	176	53,473,176		
	177	35,499,948		
	178	2,478,761		
	179	5,096,739		
	180	66,378,744		
	181	319,528	182	157,650,318
	183	174,757,823		
	184	307,812,879		
	185	294,859,747	186	777,430,449
			187	677,247,948
			188	55,022,859
			_	
			189	(126,820,300)
			190	(120,020,300)
			191	433,878,341
			192	(126,820,300)
	193	131,696,963		
(of which: from group companies and other investees	194	92,487,581)	
195 37,260,560				
196 423,159,914	197	460,420,474		
(of which: from group companies and other investees	198	23,315,799)	
	199	33,599,767		
	200	261,870,232		
(of which: from group companies and other investees	201		202	887,587,436

Income Statement

		AMOUNTS FOR THE YEAR					
4.	(+) SHARE OF PROFITS ON INVESTMENTS TRANSFERRED FROM LIFE BUSINESS TECHNICAL ACCOUNT (item II.12)				93	94,094,125	
5.	NON-LIFE BUSINESS ASSET AND FINANCIAL CHARGES:						
	a) Investment management expenses and interest expense		94	116,222,624			
	b) Value adjustments to investments		95	161,896,909			
	c) Losses on realisation of investments		96	77,092,821	97	355,212,354	
6.	(-) SHARE OF PROFITS ON INVESTMENTS TRANSFERRED TO NON-LIFE BUSINESS TECHNICAL ACCOUNT (item I.2)				98	455,510,534	
7.	OTHER INCOME				99	240,028,815	
8.	OTHER CHARGES				100	349,187,837	
9.	PROFIT (LOSS) FROM ORDINARY OPERATIONS				101	799,290,786	
10.	EXTRAORDINARY INCOME				102	67,252,779	
11.	EXTRAORDINARY EXPENSES				103	61,426,364	
12.	PROFIT (LOSS) FROM EXTRAORDINARY OPERATIONS				104	5,826,415	
13.	PRE-TAX PROFIT (LOSS)				105	805,117,201	
14.	INCOME TAX FOR THE YEAR				106	180,633,235	
15.	PROFIT (LOSS) FOR THE YEAR				107	624,483,966	

AMO	UNTS FC	INTS FOR THE PREVIOUS YEAR				
			203			
	204	92,748,812				
	205	437,084,579				
	206	187,272,325	207	717,105,716		
			208	120,602,465		
			209	168,829,830		
			210	315,697,105		
			211	210,070,021		
			212	157,136,388		
			213	221,203,116		
			214	(64,066,728)		
			215	146,003,293		
			216	1,272,409		
			217	144,730,884		

The undersigned declare that these financial statements are truthful and comply with the records.

Legal representatives of the Company (*)

The Chairman

Carlo Cimbri

 $\begin{pmatrix} \gamma_{1}^{T}, \gamma_{1}^{T} \\ \gamma_{1}^{T}, \gamma_{1}^{T} \end{pmatrix}$

(*) For foreign companies, a signature of the general representative for Italy is required.

(**) Specify the office of the party signing



NOTES TO THE FINANCIAL STATEMENTS

コート

Sen Y

. . .

D

Foreword

The Company purpose is management of all insurance, reinsurance and capitalisation classes allowed by law.

The Company can also manage supplementary pension schemes allowed by current law and subsequent amendments and supplements, as well as set up, form and manage open pension funds and carry on activities additional to or functional for managing these funds.

The financial statements have been prepared in observance of current statutory rules and those specific for the insurance sector. More specifically, they have been drawn up in compliance with the provisions set forth under Title VIII of Italian Legislative Decree 209 of 7 September 2005 (Insurance Code), of Italian Legislative Decree 173 of 26 May 1997 and ISVAP Regulation no. 22 of 4 April 2008 (the "Regulation") as amended, and implementing the instructions issued on the subject by the Supervisory Authority. For whatever is not explicitly regulated by the regulations of the sector, please refer to the general rules regarding financial statements in the Civil Code and the accounting standards issued by the Italian Accounting Standards Setter (OIC).

The financial statements comprise the Statement of financial position, the Income statement and these Notes along with their annexes, prepared according to the statements laid out in accordance with the Regulation. They are accompanied by the Statement of cash flows prepared in free form.

It is also accompanied by the Management Report.

The Statement of financial position and the Income statement are drawn up in Euro, without decimals, whilst amounts indicated in the Notes to the financial statements and the other tables are expressed in €k, unless otherwise indicated. The layout of the financial statements offers a comparison with the figures of the previous year.

No significant events occurred after year end that could affect the financial statement results.

In order to supplement the disclosures provided in the aforementioned mandatory statements, the reclassification tables of the statement of financial position and income statement, as well as the statement of changes in shareholders' equity, are annexed.

The measurement criteria were adopted on the basis of going concern assumptions, in application of the principles of accrual, materiality and significance of the accounting data.

The UnipolSai administrative bodies and the manager in charge of financial reporting have provided the statement on the financial statements pursuant to Art. 81-ter, Consob Regulation 11971 of 14 May 1999, as amended.

The financial statements of UnipolSai are audited by the independent auditors EY S.p.A., which has been appointed to audit the financial statements of the Company for the 2021-2029 period.

Accounting effects of the merger by incorporation of UnipolRe into UnipolSai

The Merger was carried out at current values and took place, pursuant to Art. 2505, first and second paragraphs of the Civil Code, without any share swap or share capital increase of the incorporating company, proceeding with the cancellation of all shares of the merged company and the allocation of all shareholders' equity components of that company to UnipolSai.

The Merger became effective for legal, accounting and tax purposes on 31 December 2023 and, therefore, the balance sheet items of the merged company were recognised on the basis of appropriate valuations at the same date. Since this is a cross-border merger without the maintenance of a permanent establishment abroad, the assets and liabilities transferred from Ireland to Italy are measured at normal value for the determination of income taxes (in line with the provisions of Art. 166-bis of the Consolidated Law on Finance). The Post-Merger Balance Sheet of UnipolSai therefore incorporated the amounts of the assets and liabilities of the merged company at current values at 31 December 2023 also valid for tax purposes.

The assets and liabilities of the merged company were assigned to the Non-Life and Life segments of the incorporating company as applicable where directly attributable, supplementing the net assets specifically attributable to the Life business with a portion of the securities portfolio and other minor items up to the amount of the value of the investment held by UnipolSai that was allocated to the Life business.

The overall investment held by UnipolSai in UnipolRe, appropriately written down to the value of the net assets of the merged company, was cancelled without generating any merger surplus or deficit. The reciprocal relationships between the incorporating company and the merged company, which ceased to exist due to the merger, were also eliminated, and lastly the business component returned by UnipolRe to the market, underpinned by reinsurance contracts from UnipolSai, was reclassified as a business sold.

Lastly, please refer to the Management Report under the paragraph "Merger by incorporation of UnipolRe into UnipolSai", where a dedicated table shows the overall effect of the Merger on the individual items of the Statement of financial position.

EU ESEF Regulation - Financial statements in the single electronic reporting format

The "Transparency Directive" (2004/109/EC) requires listed companies to publish their annual financial report in the "single electronic reporting format". To this end, Regulation (EU) 2019/815 of 2018 (the "ESEF Regulation"), as supplemented by national regulations, imposed the obligation of drafting such reporting in XHTML format starting from 2021, also marking up certain information in the consolidated financial statements using XBRL specifications. In particular, the consolidated financial statements contain the mark-up of numerical data contained in the statement of financial position, income statement and comprehensive income statement, statement of changes in shareholders' equity and statement of cash flows, as well as the information elements identified in Annex II of the regulation if these are reported in the explanatory notes.

Part A: Measurement criteria

The accounting policies and the most significant criteria used in drawing up the financial statements are set out below.

Intangible assets

Intangible assets of a long-lasting nature are recorded at purchase or production cost. The accessory charges are also included in the purchase cost while the production cost comprises all costs directly chargeable to the single assets. They are amortised from the time they become available for use, or when they in any case generate economic benefits.

Acquisition commissions to be amortised

The acquisition commissions on Non-Life long-term contracts are capitalised and amortised on a straight-line basis over three years. For the Life business, the commissions are amortised up to their respective loading, based on the duration of the contract, for a period no longer than ten years.

All other charges pertaining to acquisition of the contracts and their management are reflected in the income statement of the year when they are incurred.

Start-up and expansion costs

Expense incurred if the company is set up or for amendments to the By-Laws is recorded in this item. Charges regarding capital increases are amortised in a maximum period of five years, starting from the year when the capital increase takes effect, taking into account their future utility and their presumed useful life.

Goodwill

The goodwill acquired against payment is recorded under assets at cost, since it is included in the amount paid for the acquisition, and it is amortised on the basis of the useful life over a maximum period not longer than 20 years.

Other long-term costs

Long-term costs comprise those incurred for company reorganisation projects and increasing costs on leased real estate.

These costs are amortised in a period ranging from two to ten years in consideration of their functionality and presumed useful life. For projects under development, amortisation is suspended until the year in which they are first used.

Costs for purchases of portfolio regarding the Life business are amortised on a straight-line basis, in consideration of the average residual life of the contracts involved.

Trademarks are amortised in ten years.

Other long-term costs are amortised over their estimated useful lives.

Investments

Land and buildings

Properties are classified as fixed assets.

The costs of improvements and conversions are capitalised if they result in an increase in the useful life of the assets and of their profitability.

Properties used in operations for use by the company or leased to third parties are depreciated with a 3% constant rate. The land, including the portions of land regarding the buildings, is accounted for separately and is not depreciated.

The properties not used for corporate business but instead as residential property are also depreciated, unless the constant maintenance carried out to prolong their use over time and retain their value justifies not depreciating them. Assets that suffer impairment losses are written down.

The market value of the properties is given by an expert's analytical assessment for each real estate portion, unit or complex made by an independent external entity. Both the estimate reports and the external entity meet the requirement set forth in ISVAP Regulation no. 22 of 4 April 2008 and subsequent integrations or amendments (Art. 16 to 20).

Investments in group companies and other investees

These are mainly represented by long-term commitments such as controlling interests, interests in affiliates and in other companies.

The investments concerned are recognised at purchase or subscription cost or at a value below cost if, on the basis of the financial position of the companies invested in, the investments show evidence of impairment.

The shares of parent companies held to serve executive personnel incentive plans based on financial instruments are recognised in the short-term portfolio and valued at the lower of cost and market value.

Other financial investments

All long-term and short-term debt and equity instruments falling within the Company's portfolio are assigned based on the classification criteria established in a special framework resolution passed by the Board of Directors. In particular, the following types of assets are classified amongst long-term investments:

 a) investments in financial instruments (debt and equity instruments) under item C.II (Investments in group companies and other investees) of the Assets accounts of the Statement of Financial Position pursuant to Italian Legislative Decree 173/1997 if considered strategic with particular reference to the medium to long-term development objectives;

for the Life business

- b) the investments in financial instruments under item C.III (Bonds issued by holding companies, subsidiaries, associates, affiliates and other companies) of the Assets accounts of the Statement of Financial Position pursuant to Italian Legislative Decree 173/1997 for the part intended to hedge provisions for types of defined benefit policies as they are characterised by maximum correlation with commitments undertaken;
- c) the investments in bonds and other fixed-yield securities under item C.III.3 (Bonds and other fixed-yield securities) of the Assets accounts of the Statement of Financial Position pursuant to Italian Legislative Decree 173/1997 other than those indicated in point b) if consistent with the time horizon and level of the benefit guaranteed to the policyholders;
- d) the investments in equity instruments and the like under items C.III.1 (Shares and holdings) of the Assets accounts of the Statement of Financial Position pursuant to Italian Legislative Decree 173/1997 and C.III.2 (Mutual investment fund units) of the Assets accounts of the Statement of Financial Position pursuant to Italian Legislative Decree 173/1997 if their aptitude to form a long-term investment proves evident and, in any case, they must be residual in nature with respect to the sum total of the portfolio of a long-lasting nature.

The investments described in point c) and point d) must not in any case exceed the maximum limit of 70% of the total items C.III.1, C.III.2 and C.III.3 of the Assets accounts of the Statement of Financial Position pursuant to Legislative Decree 173/1997 (the limit excludes, both in numerator and denominator, the investments under item C.III of the Assets accounts of the Statement of Financial Position pursuant to Italian Legislative Decree 173/1997 of the afore-mentioned point b)).

It is specified that the investments in financial instruments under item D (Investments benefiting Life business policyholders that bear the risk and investments arising from pension fund management) of the Assets accounts of the Statement of Financial Position pursuant to Italian Legislative Decree 173/1997 must always be assigned to the "investments with short-term use" compartment for consistency with the current value measurement criterion applied to them, even if they have the characteristics for falling under "investments with long-term use".

for the Non-Life business

- e) the investments in bonds and other fixed-yield securities under item C.III.3 (Bonds and other fixed-yield securities) of the Assets accounts of the Statement of Financial Position pursuant to Italian Legislative Decree 173/1997 with long-term investment aims as they are functional for the insurance business;
- f) the investments in equity instruments and the like under items C.III.1 (Shares and holdings) of the Assets accounts of the Statement of Financial Position pursuant to Italian Legislative Decree 173/1997 and C.III.2 (Mutual investment fund units) of the Assets accounts of the Statement of Financial Position pursuant to Italian Legislative Decree 173/1997 if their aptitude to form a long-term investment proves evident and, in any case, they must be residual in nature with respect to the sum total of the portfolio of a long-lasting nature.

The investments described in point e) and point f) must not in any case exceed the maximum limit of 60% of the total items C.III.1, C.III.2 and C.III.3 of the Assets accounts of the Statement of Financial Position pursuant to Italian Legislative Decree 173/1997.

Without prejudice to the above, the measurement criteria of the other financial investments are explained hereunder.

Shares and mutual fund units

Shares classified as current assets and mutual investment fund units are recognised at the lower of average purchase cost and market value, which for listed securities is the average price recorded in the last month of the year and for unlisted securities a prudent estimated realisable value.

The shares and mutual fund units classified as durable goods are kept at the purchase cost, if necessary adjusted by the write-downs due to impairment considered long-term.

Bonds and other fixed-yield securities

The securities held long term among the Company's assets are measured at the average purchase or subscription cost, adjusted or integrated by an amount equal to the accrued portion for the year of the negative or positive difference between the repayment value and the purchase price, with separate recognition of the portion for the year relating to any issue spreads. Write-downs are made only in the event of confirmed impairment. For implied rate securities (zero coupon bonds, etc.) the capital adjustment already accrued during the year is taken into account.

Securities used for current commitments are aligned to the lower between the average cost, increased or adjusted for issue spreads matured and the return accrued on implied rate securities, and that of the market (for listed securities) formed from the arithmetic mean of prices recorded in December and (for unlisted securities) from the estimated realisable value at the end of the year, determined on the current value of securities traded on regulated markets and with similar characteristics.

Write-downs in previous years are not maintained if the reasons giving rise to such write-downs should no longer apply.

<u>Loans</u>

They are recognised at their estimated realisable value.

Financial derivatives

Financial derivatives, as defined by ISVAP Regulation no. 36 of 31 January 2011 and subsequent amendments, are used only for hedging purposes, to reduce the risk profile of the assets/liabilities hedged, i.e. to optimise their risk/return profile.

The derivative contracts in force at the end of the period are measured according to the "principle of valuation consistency". Specifically, the unrealised capital losses or gains are charged to the income statement consistently with the corresponding unrealised capital losses and gains calculated on the assets and liabilities hedged.

According to the provisions of Art. 2427-bis of the Civil Code, the fair value of the derivative is indicated for transactions existing at the close of the year.

This value represents the amount at which an asset can be exchanged (or a liability paid off) in a free transaction between aware and independent parties.

For those financial instruments for which there is an active market, the fair value coincides with the market value, while the fair value for instruments for which there is no active market is determined based on the current value of a similar instrument or by using generally accepted valuation models and techniques.

Premiums collected or paid for options on securities, shares, currencies or interest rates in place at year end are respectively recognised in items G.VI "Sundry loans and other financial payables" and C.III.7 "Sundry financial investments".

On expiry of the option:

- if exercised, the premium is recorded as an adjustment to the purchase or sale price of the underlying asset;
- if abandoned, the premium is recognised under "Gains/losses on realisation of investments".

Gains on securities

The interest income accrued is recognised to the income statement according to the accruals principle, as is the difference accrued between the repayment value and the price of issuing bonds and similar securities. The difference between the repayment value and the carrying amount of the accrued difference is considered for the securities constituting fixed assets.

The dividends are recognised in the year in which their distribution is resolved.

The gains and losses arising from the trading of fixed-yield securities and shares are recognised to the income statement according to the actual date of redemption.

Deposits with ceding companies

The item includes the deposits set up with ceding companies in connection with risks underwritten in reinsurance, and are recorded at nominal value.

Investments benefiting Life business policyholders that bear the risk and investments arising from pension fund management

These are recorded at current value, pursuant to the provisions of Art. 17, paragraph 2 of Italian Legislative Decree 173/97, particularly:

- a) for listed investments, it is the value of the last trading day of the year;
- b) for the investments traded in unregulated markets, it is an estimate of their realisable value on the same date;
- c) for the other assets and liabilities and the cash and cash equivalents, it is usually their nominal value.

Receivables

They are recognised at their estimated realisable value.

In particular:

receivables from policyholders for premiums of the year and of previous years represent the receivables
accrued, but not yet collected at year end. The specially set up bad debt provision takes into account the
possible future loss calculated based on experience and on final data of the year in progress;

- receivables from intermediaries include the receivable from agents, brokers and other intermediaries, in
 addition to the receivables for reimbursements paid to preceding agents. They are directly adjusted by way
 of write-offs for final losses and write-downs for assumed non-collection, done by allocating the amount
 resulting from the analytical verification of the single positions to a special provision;
- receivables from companies are the year-end balances adjusted by a special provision for any write-downs resulting from the checks made on the single positions of doubtful collection;
- receivables from third parties and policyholders for amounts to be collected are made up of recoveries to carry out in connection with the claims for which payment of the indemnity has been made. These receivables are considered collectable based on a prudent valuation;
- receivables relating to reinsurance business with companies include all receivables deemed collectable and are consequently adjusted by a special bad debt provision calculated based on the checks on the single positions;
- other receivables include all receivables that do not fall under the above-mentioned items and, if the relative
 requirements are met, are adjusted by a special provision for depreciation determined on the basis of the
 assumed collectability. As recommended by IVASS application clarification of 23 March 2021, this item
 includes tax credits relating to tax subsidies (such as the *ecobonus* and the *sismabonus*) acquired from third
 parties (direct beneficiaries or previous purchasers) and recoverable by offsetting future payments
 according to methods and timing established in the reference regulation.

Other assets

Furniture, office machinery, plant and movables recorded in public registers

The assets falling under fixed assets are stated in the financial statements at purchase cost or at transfer values and are amortised based on their estimated useful life.

Subordinated liabilities

The loans issued that fall within this category are recognised at their nominal value.

Accruals and deferrals

Accruals and deferrals are calculated on an accrual basis.

Non-Life business technical provisions

Premium provision

The **premium provision** in the Italian direct portfolio broken down into its components is determined by applying Articles 37 and 37-bis of Italian Legislative Decree 209/2005 and in compliance with the provisions and valuation methods provided for by Annex no. 15 to ISVAP Regulation no. 22 of 4 April 2008 (former ISVAP Regulation no. 16 of 4 March 2008 as amended):

a) the provision for unearned premiums is calculated using, for the classes concerned, the analytical method" *pro rata temporis*" provided for by paragraph 5 of the mentioned annex 15, of the above-mentioned Regulation, except for the risks in the Credit class for contracts executed or renewed by 31 December 1991, for which the calculation criteria provided for in Annex 15-bis of the Regulation no. 22 and subsequent integrations and amendments apply;

- b) the provision for unexpired risks, connected with the technical performance and intended to cover the part of risk falling within the period after year end, consists in accordance with the simplified method laid down in paragraph 6 of the aforesaid Regulation of the classes where valuation of the total amount of the reimbursements and relevant costs arising from insurance contracts concluded before the year ended exceeds that of the provision for unearned premiums and of the premium instalments that will become due after that date in connection with the same contracts; for unearned premiums for unearned premiums;
- c) the provisions in addition to the provision for unearned premiums, connected with the special nature and characteristics of some risks (damages caused by hail and other natural disasters: damages caused by earthquake, seaquake, volcanic eruption and associated phenomena; damages caused by nuclear energy and risks included in the Bonds business) are determined based on the provisions given in the mentioned Annex 15 paragraphs 9 to 20.

The **provision for profit sharing and reversals** in the health business is calculated in respect of amounts to pay to the policyholders for contracts containing the profit participation or reversals clause.

The reinsurers' share of the premium provisions is calculated by applying to the premiums ceded the same criteria as those used for calculating the premium for direct insurance business provision.

Other technical provisions

The item includes the ageing provisions of the health class, intended to cover the deterioration of the risk as the age of the policyholders rises, calculated on the basis of the flat-rate method provided for by Art. 44, paragraph 3 of Annex no. 15 of ISVAP Regulation no. 22 of 4 April 2008 as amended, to the extent of 10% of the gross premiums written of the year pertaining to contracts having the characteristics given under paragraph 43/1 of the annex.

Equalisation provisions

The equalisation provisions allocated to equalise fluctuations in the rate of claims of future years or to cover particular risks such as credit risk, risk of natural disasters or damages caused by nuclear energy are calculated according to the provisions in ministerial decree no. 705 of 19 November 1996 as defined in paragraph 50 of annex 15 to ISVAP Regulation no. 22 of 4 April 2008.

Claims provision

The direct claims provision is ascertained analytically by estimating the presumed cost of all the claims outstanding at the end of the year and on the basis of prudent technical valuations carried out with reference to objective elements, in order to ensure that the total amount set aside is enough to meet the claims to be settled and the relative direct expenses and settlement expenses.

In particular, the provisions for claims reported are estimated using the inventory method and the adjusters' estimates are also combined, where application conditions are satisfied, with the results of statistical methods such as the Chain Ladder, the Bornhuetter Ferguson and the ACPC (Average Cost Per Claim) and with valuations based on the average costs for the year (for similar groups covering a sufficiently large number of claims).

These methods were applied after consistency of the underlying data had been verified using the model assumptions.

The Chain Ladder method is applied to the "paid" and "loading" factors. The method is based on historical analysis of the factors that affect the trend in claims. The selection of these factors is based on the figures for the accumulated amounts paid out, which produces an estimate of the final cost per year of occurrence if the claims for that year have not been paid in full.

The Chain Ladder method is suitable for sectors in which the figures are stable and is therefore not suitable in cases in which there are no significantly stable previous periods and in cases of significant changes in the settlement rate. The Bornhuetter Ferguson method uses a combination of a benchmark, or estimates of the ratio of losses to 'a priori' premium and an estimate based on claims incurred (Chain Ladder). The two estimates are combined using a formula that gives greater weight to experience. This technique is used in situations in which the figures are not suitable for making projections (recent years and new classes of risk).

The ACPC method is based on a projection of the number of claims to be paid and the respective average costs. This method is based on three fundamental assumptions: settlement rate, basic average costs and exogenous and endogenous inflation.

These methods extrapolate the final cost according to the year in which the claim is incurred and according to similar groups of risk on the basis of the trends in claims recognised in the past. When there was reason for deeming the trends recognised to be invalid some of the factors were modified and the projection adapted to fit the available information.

Some examples of what affects the trends could be:

- changes in the claims handling procedures involving different approaches to settlement/reserving;
- market trends showing increases higher than inflation (may be linked to the economic situation or to political, legal or social developments);
- random fluctuations including the impact of "major" claims.

Claims incurred but not yet reported are estimated on the basis of the historical trends within the company, with the number and the average costs of the claims being estimated separately.

The reinsurers' share of the claims provision reflects the sums recovered from them to meet the reserves, the amounts being laid down in the individual policies or in the contracts.

Life business technical provisions

The amount recognised is calculated in accordance with Art. 23-bis and with Annex 14 and 14-bis to ISVAP Regulation no. 22 of 4 April 2008, as amended by IVASS Measure no. 53 of 6 December 2016. The technical provisions are broken down as follows:

1. Mathematical Provisions:

The mathematical provision for direct insurance is calculated analytically for each contract on the basis of pure premiums, with no deductions for policy acquisition costs to be amortised, and by reference to the actuarial assumptions (technical interest rates, demographic models of death or disability) used to calculate the premiums on existing contracts, in accordance with paragraphs 11, 12, 13, 14, 15, 16 and 19 of Annex no. 14 of ISVAP Regulation no. 22/2008. The mathematical provision includes the portion of pure premiums related to the premiums accrued during the year. It also includes all the revaluations made under the terms of the policy and is never less than the surrender value.

2. Additional Provisions:

- Additional provision for demographic risk: in this regard, it was decided to add to the provisions to be set up to cover commitments undertaken with the policyholders, in compliance with Paragraph 36, Annex 14 of ISVAP Regulation no. 22/2008 after having verified a variance between the demographic bases used to calculate the principals forming the annuities and table A62 prepared by ANIA.
- Additional provision to cover the possible variance between the expected rates of return on the assets held as a hedge against the technical provisions and commitments by way of levels of financial guarantees and adjustments made to the benefits provided under the policies, in compliance with paragraph 22 of Annex no. 14 to ISVAP Regulation no. 22/2008.

- Additional provision covering the time offset between the period in which the return to be paid contractually was accrued and the time when it is actually paid to the policyholder, in compliance with paragraph 23 of Annex no. 14 to ISVAP Regulation no. 22/2008.
- The additional provision set up to hedge the risk of mortality in insurance contracts in Class III (as laid down in Art. 2, paragraph 1, of Italian Legislative Decree 209 of 7/9/2005), which provide a benefit should the insured party die during the term of the contract, in compliance with paragraph 41 of Annex no. 14 to ISVAP Regulation no. 22/2008.
- The additional provision set up to fund guaranteed benefits on maturity or when certain events occur (as laid down in Art. 2, paragraph 1, of Italian Legislative Decree 209 of 7/9/2005), in compliance with paragraph 41 of Annex no. 14 to ISVAP Regulation no. 22/2008.

3. Provision for amounts payable:

The provision for amounts payable is determined according to the criteria laid down in Art. 23-bis, paragraph 5, of ISVAP Regulation no. 22/2008 and it includes the total amount needed to cover payment of benefits that have fallen due but not so far been paid, surrendered policies and claims not yet paid.

4. Technical provisions for supplementary insurance:

The Technical provisions of supplementary insurance were calculated on the basis of gross premiums according to the *pro-rata temporis* method, in compliance with the provisions of paragraph 18 of Annex no. 14 to ISVAP Regulation no. 22/2008.

5. Provision for profit sharing and reversals:

The Provision for profit sharing and reversals includes the amounts to be attributed to the policyholders or to the beneficiaries of the contracts by way of technical profit sharing and premium reversal, provided that such amounts were not attributed to the policyholders, in accordance with paragraph 6 of Article 23-bis of ISVAP Regulation no. 22/2008.

6. Other Technical Provisions:

Other technical provisions entirely consist of amounts set aside for future operating expenses and are calculated on the basis of the provisions of paragraphs 17 and 20 of Annex no. 14 of ISVAP Regulation no. 22/2008.

For all the other methodological aspects regarding calculation of the technical provisions, including the additional provisions, please refer to the Actuarial function.

Technical provisions where the investment risk is borne by policyholders and provisions arising from pension fund management

According to the provisions of paragraph 39 of Annex no. 14 to ISVAP Regulation no. 22/2008, for Unit-Linked policies and class VI contracts pursuant to Art. 2, paragraph 1, of Italian Legislative Decree 209/2005, the mathematical provisions were calculated on the basis of the number and value of the shares of the respective investment lines in effect on the measurement date, i.e. at the market value of the corresponding covering assets.

For Index Linked insurance (per Art. 41, paragraph 2, of Italian Legislative Decree 209/2005), the mathematical provision was calculated by duly taking into account the provisions of paragraph 40 of Annex no. 14 to ISVAP Regulation no. 22/2008.

Provisions for risks and charges

These include the allocations deemed most suitable for liabilities temporary in nature, of certain or probable existence whose amount or contingency date cannot be determined at year end.

They do not include the provisions used to correct values of asset items. In particular:

- the income tax provisions include the tax expenses allocated for items that will be taxed in subsequent years;
- the other provisions include the foreseeable expenses of various types and those deriving from the dispute in progress, analytically measured for the single positions.

Income tax for the year

Starting from the 2015 tax year UnipolSai opted, and subsequently renewed for the following three-year periods, including the current one (2021-2023), for the Group tax regime regulated by Art. 117 et seq. of Italian Presidential Decree no. 917/86, under the tax consolidating company Unipol Gruppo, together with its own subsidiaries that meet the regulatory requirements. An agreement was signed with the consolidating company, regulating the financial and procedural aspects governing the option in question.

Income tax for the year is recognised among costs for the year and calculated in accordance with current tax regulations. It represents:

- the charges/income for current taxes;
- the amounts of deferred tax assets and liabilities arising during the year and usable in future years;
- for the portion due for the year, offsetting of deferred tax assets and liabilities generated in previous years;
- the expense, if any, for substitute tax of the income tax related to special cases.

Deferred tax assets and liabilities are recognised, calculated on the temporary differences that have arisen or been deducted during the year (including the portion of the tax assets and liabilities relating to the subsidiaries for which the tax regime provided for in Art. 115 et seq. of the Consolidated Income Tax Act was chosen), affecting deferred tax assets and the provision for deferred taxes, respectively. Deferred tax assets and liabilities are calculated on the basis of the tax rates set by current tax regulations and applicable to future years in which all or part of the temporary differences that underly them are expected to be reabsorbed.

Deferred tax assets are recognised only if it is reasonably certain that they will be recovered in future years. Deferred tax liabilities are always recognised.

The disclosure pursuant to Art. 2427, paragraph 1, letter 14 of the Civil Code, together with the statement of reconciliation between theoretical and effective tax charges, is provided in section 21-Information on the non-technical account.

Payables and other liabilities

These are recorded at their nominal value and represent the Company's payables to third parties. Specifically, post-employment benefits reflect the liabilities accrued with all the workforce at year end, in conformity with current laws and the collective labour agreements.

Treasury shares

Treasury shares in the portfolio are recognised on the basis of their purchase value as a direct decrease in shareholders' equity, in a special item Negative reserve for treasury shares in the portfolio.

Earned premiums

The total for the year is obtained by adding the premium provision. Gross and ceded written premiums included all amounts accrued during the year for the insurance contracts, regardless of the fact that these amounts have been collected, net of cancellations caused by technical reversals of single securities issued during the year, and by contract changes, with or without premium changes, introduced with replacements or appendices, in conformity with the provisions of ISVAP Regulation no. 22 of 4 April 2008 as amended and integrated.

Profit from investments in the income statement

Shares of profits from investments to the technical account of the Non-Life business and to the non-technical account of the Life business are assigned in compliance with the provisions of ISVAP Regulation no. 22 of 4 April 2008 as amended and integrated, as explained in the relevant sections of the Notes to the Financial Statements.

Inwards reinsurance

The technical components communicated by the ceding companies relating to the year, even if incomplete, are estimated for the residual part in order to determine the correct competence and the pertinent retrocessions. The technical provisions are those communicated by the ceding companies, potentially supplemented to take additional foreseeable losses into account.

Translation of balances in foreign currencies

Items expressed in foreign currencies are treated in accordance with the principles of multicurrency accounting. In compliance with Art. 2426, paragraph 8-bis of the Civil Code, property, plant and equipment, intangible assets and financial assets (held as investments) in foreign currencies are recognised at the spot rate at the time of purchase. Other items expressed in a foreign currency are recognised at the year-end rates. All translation differences are recognised in the Income Statement.

Exchange rates used

The main exchange rates used for the translation into euros are as follows:

Currencies	29/12/2023	30/12/2022
US Dollar	1.1050	1.0666
Pound Sterling	0.8691	0.8869
Swiss Franc	0.9260	0.9847
Canadian Dollar	1.4642	1.4440
YEN	156.3300	140.6600
Swedish Krona	11.0960	11.1218

Criteria adopted in breaking down the elements common to the Non-Life and Life businesses

The Company is authorised to jointly carry on insurance and reinsurance activity in both the Life and Non-Life businesses.

Pursuant to Art. 7 of ISVAP Regulation no. 17 of 11 March 2008 implementing Art. 11, paragraph 3 and 348 of Italian Legislative Decree 209 of 7 September 2005, the overheads are recognised to the appropriate account when they are directly chargeable to it on the basis of the information regarding the cost centre.

The costs and revenue common to the two management accounts that were impossible to assign from the very beginning to a specific account and that were therefore recognised indistinctly were broken down at year end based on the framework resolution passed by the Board of Directors according to the criteria consistent with the organisational structure and by using appropriate parameters. In particular:

Acquisition costs

The common costs of the organisational units that pertain to the company's technical/commercial structure, whether central or local, are divided up based on productivity parameters that primarily include the value of the premiums and the number of contracts in the Non-Life and Life portfolios. As the case may be, a single parameter or a combination of several parameters can be used.

Settlement expenses

Considering that the settlement activities are assigned to separate organisational units between the Non-Life and Life businesses, as a rule settlement expenses common to the two management accounts do not arise.

If in the aftermath of organisational changes common cost centres should arise in the future, the relevant costs must be divided based on suitable quantitative parameters in connection with the activity the organisational units to which they refer carry out.

Administrative expenses

The common administrative expenses (referring to organisational units not directly attributable to a specific management account) are divided between Non-Life and Life businesses on the basis of suitable quantitative parameters in connection with the type of activity carried out by the organisational unit to which they refer (i.e. the number of parties, number of policies in portfolio, the amount of the premiums, etc.). As the case may be, a single parameter or a combination of several parameters can be used.

Gains on investments

Recognition of the gains on assets and financial income reflects the actual income coming from the loans and the liquid funds pertaining to the Life business and the Non-Life business.

In the case of advances made by one business on behalf of the other, shares of income calculated in proportion to the entity and to the duration of the disbursements made, applying market rates, are recognised to the account involved.

Asset and financial charges

These are mostly distinctly recognised (Life and Non-Life) from the very origin.

The common costs, mostly pertaining to the structure expenses, are divided up on the basis of the incidence of the investments between the two businesses.

Other gains and other losses

These are assigned to each management account consistently with the attribution of the event or of the statement of financial position and income statement entries to which they relate.

Gains from recoveries of common costs from third parties are divided with criteria consistent with those used for dividing the costs recovered.

Extraordinary income and expenses

The capital gains and losses deriving from the disposal of properties, tangible assets, profits and losses deriving from the trading of securities classified as "long-term" and extraordinary gains and losses are charged to the management accounts based on their origin, meaning based on how the assets are attributed on the date of their realisation or their measurement.

Income tax

Income tax pertaining to investment property is assigned to each management account based on the allocation of the investments to which they refer.

Income tax (IRES, IRAP and deferred tax assets/liabilities) are assigned based on the contribution of each business to the tax result of the year.

Uncertainty in the use of estimates

The application of certain accounting standards implies significant elements of judgment based on estimates and assumptions which are uncertain at the time they are formulated.

As regards the 2023 financial statements, it is believed that the assumptions made are appropriate and, therefore, that the financial statements have been drafted clearly and give a true and fair view of the statement of financial position, income statement and statement of cash flows. The relevant paragraphs of the notes to the financial statements provide full and adequate details of the reasons underlying the decisions made and the measurements performed. In order to formulate reliable estimates and assumptions, reference has been made to past experience, and to other factors considered reasonable for the case in question, based on all available information.

However, we cannot exclude that changes in these estimates and assumptions may have a significant effect on the statement of financial position and income statement as well as on the potential assets and liabilities reported in the financial statements for disclosure purposes, if different elements emerge with respect to those considered originally.

In particular, the greater use of subjective assessments by company management was necessary in the following cases:

- calculation of the current value of financial assets and liabilities where this could not be directly observed on
 active markets. In this case, the subjective elements lie in the choice of measurement models or input
 parameters that cannot be directly observed on the market;
- definition of parameters used in the analytical assessment of securities investments to verify any impairment. In particular, reference is made to the choice of measurement models and the main assumptions and parameters used;
- assessment of the recoverability of deferred tax assets;
- quantification of provisions for risks and charges where there is uncertainty about the amount required and the contingency periods;
- in the estimation processes leading to determination of the technical provisions.

In such cases an explanation is provided with the aim of providing investors with a better understanding of the main causes of uncertainty, but in no way is meant to suggest that alternative assumptions might be appropriate or more valid. In addition, the financial statements measurements are made on the basis of going concern assumptions, as no risks have been identified that could compromise orderly business operations.

3 Notes to the Financial Statements

Part B: Information on the Statement of Financial Position and Income Statement

The Company jointly carries on the Non-Life and Life insurance businesses and, as required by ISVAP Regulation no. 22 of 4 April 2008 as subsequently amended and integrated, separately draws up a Statement of Financial Position regarding the Non-Life business (Annex 1) and a Statement of Financial Position regarding the Life business (Annex 2), as well as the statement of breakdown of the profit (loss) for the year between the Non-Life business and the Life business (Annex 3).

The financial statements for the year 2023 closed with a profit of €624,484k, €431,683k of which in the Non-Life business and €192,801k in the Life business.

Statement of Financial Position - Assets

The items in the Statement of Financial Position and the changes in corresponding balances with respect to the previous year are given below, with additional information as required by current regulations.

Section 1 - Intangible assets - (item B)

The "intangible assets" item at 31 December 2023 amounted to ϵ 750,366k, increasing by ϵ 12,587k compared to the financial position of the previous year (+1.7%). The various components are commented on below.

1.1 Acquisition commissions to be amortised (item B.1)

Acquisition commissions to be amortised totalled &84,205k, &68,373k of which in the Life business and &15,833k in the Non-Life business. The change is positive by 2,644k compared to the financial position of the previous year.

1.3 Goodwill (item B.4)

Goodwill came to a total of $\leq 249,148k$, $\leq 215,797k$ of which belonging to the Non-Life business and $\leq 33,351k$ to the Life business, and it is amortised in 20 years. The change is negative by $\leq 39,705k$ compared to the financial position of the previous year, due to amortisation for the period.

The item includes:

- the deficit arising from the merger of Unipol, Milano and Premafin into UnipolSai, that took place on 6 January 2014 for a residual value of €217,326k of which €184,059k related to the Non-Life business and €33,266k to the Life business;
- the deficit emerging from the merger by incorporation of UnipolSai Real Estate, Europa Tutela Giudiziaria, Sai Holding, Systema and UnipolSai Servizi Tecnologici into UnipolSai, which took place on 31 December 2015 with accounting effect on 1 January 2015 for a residual amount of €638k allocated entirely to the Non-Life business;
- the goodwill recognised in relation to the acquisition on 31 December 2015 of the Linear Life business unit for a residual amount of €85k attributed entirely to the Life business;
- the deficit emerging from the merger of Liguria and Liguria Vita, which took place on 31 January 2016 with accounting effect on 1 January 2016 for a residual amount of €31,100k allocated entirely to the Non-Life business.

1.4 Other long-term costs (item B.5)

Other long-term costs, amounting to €417,012k (item B5), recorded a net increase of €49,648k compared to the 2022 figure. Of this item, €11,455k referred to the Life business and €405,558k to the Non-Life business.

The changes during the year are listed and summarised in the following table:

Valori in migliaia di euro	31/12/2022	Increases	Amortisation/ depreciation	31/12/2023
Development and integration projects	304,152	113,715	61,150	356,717
Software and Licences	58,769	13,419	15,383	56,805
Improvements to third party assets	4,376	575	1,523	3,429
Other long-term expenses	67	8	14	61
Total	367,364	127,717	78,069	417,012

The most significant component concerns expenses for third-party services relating to IT development and system integration projects, which had a balance at 31 December 2023 of \leq 356,717k, with increases during the period of \leq 113,715k, mainly due to the following IT and digital technology development projects: Single Product for the creation of a new Non-Life system for \leq 22,655k, new models for leveraging and managing company data for \leq 7,493k, IFRS 17 for \leq 4,804k, claims management applications for \leq 3,489k, Hybrid Sale & CX Rev. for \leq 3,176k, and CRMO Evolution Management and Sales Actions Plan for \leq 3,048k.

Other long-term expenses included trademarks for €43k.

Research, development and advertising costs were not recorded as intangible assets. These costs are recognised in profit or loss as in previous years.

All assets classified under this item are considered of long-term use.

The changes in intangible assets during the year are summarised in Annex 4.

Section 2 - Investments (item C)

2.1 Land and buildings (item C.I)

Class C.I asset accounts net of their depreciation broke down as follows at 31 December 2023:

Amounts in €k	Assets	Accum. deprec.	Net assets
Property for own use	758,447	234,851	523,596
Property for use by third parties	799,155	193,403	605,751
Other property	9,223		9,223
Other rights	2,630	350	2,279
Total	1,569,454	428,604	1,140,849

All land and buildings owned are considered of long-term use.

In implementing the reference IVASS regulation (ISVAP Regulation no. 22 of 4 April 2008), the Company calculated the current value of owned land and buildings using appraisal estimates prepared by independent experts appointed by the Board of Directors, through the distinct measurement of each asset by applying methodologies that differ according to the characteristics of the asset: either the equity type supplemented by elements that take into account the profitability of the property, the comparative type, or the transformation type.

Based on the results of these appraisals, also considering the realisation values expected on the properties being disposed of, the Company decided that it was not necessary to recognise write-downs on real estate assets in the course of 2023.

The total current value of property at 31 December 2023 amounted to \in 1,353,128k, increasing by around \in 212,279k compared to the relevant carrying amount.

The main real estate transactions are described in the dedicated section of the Management Report, while changes during the year are listed in Annex 4 to these Notes to the Financial Statements, and are summarised in the following table:

Amounts in €k	
Movements during the period	2023
Gross property at 31/12/2022	1,532,937
New investments/improvements	44.717
Sales and other reductions	8,200
Gross property at 31/12/2023	1,569,454
Accum. depreciation previous year	393,489
Amount of depreciation for the year	36,689
Decreases for disposals	1,574
Accumulated depreciation at 31 December	428,604
Net property at 31/12/2023	1,140,849

The detail of any revaluations made during the year and in previous years is stated in a relevant table annexed to the Notes to the Financial Statements.

Information on finance leases

There are no assets leased to third parties.

2.2 Investments in Group companies and other investees (item C.II)

Investments

The total amount of Italian and foreign investments (item C.II.1) at 31 December 2023 was \in 3,775,665k versus \in 3,779,981k in the previous year, with a net decrease of \in 4,316k. The changes in the period were as follows:

Amounts in €k	_
Movements during the period	2023
Opening balance	3,779,981
Purchases and subscriptions	230,784
Other increases	511,090
Sales	(11,784)
(Impairment) and reversals of impairment losses	(47,637)
Other decreases	(686,770)
Balance at 31/12/2023	3,775,665

Purchases refer to:

- ✓ Società e Salute for €105,422k, of which €5,000k deposited in an escrow account in the name of UnipolSai in favour of the sellers and €328k as the amount of the price settled by way of the repayment of loans received for the subscription of the shares;
- ✓ Unipol Gruppo (€2,576k);
- ✓ UnipolAssistance (€4k, in execution of agreements relating to the sale of Incontra);
- ✓ DaVinci Healthcare (€3k).

Subscriptions, also inclusive of other forms of investee capitalisation, refer to:

- ✓ Cronos Vita (€49,500k);
- ✓ Meridiano Secondo (€15,000k);
- ✓ Cambiomarcia (€13,146k);
- ✓ UnipolPay (€11,200k);
- ✓ I. Car (€6,866k);
- ✓ DaVinci Healthcare (€6,000k);
- ✓ DDOR Novi Sad (€5,017k);
- ✓ BeRebel (€5,000k);
- ✓ Società e Salute (€5,000k);
- ✓ UnipolHome (€4,000k);
- ✓ Nuove Iniziative Toscane (€1,100k);
- ✓ WelBee (€750k);
- ✓ Tenute del Cerro Wines (€200k).

Other increases included:

- ✓ the transfer of the investment in UnipolRe to the holding company UnipolSai by UnipolSai Nederland, for €333,777k, as part of the latter's voluntary liquidation process;
- ✓ the transfer of Banca Popolare di Sondrio (BPSO) shares recorded at the end of the previous year under item C.III.1.a) Other financial investments listed shares to item C.II.1.e) investments in shares of other investees. In fact, in conjunction with the acquisition by Unipol Gruppo of a direct investment of 10.2% in the share capital of BPSO, subject to obtaining the necessary authorisations and approval from the European Central Bank and the competent authorities to acquire a qualified investment in the Bank, considering the purposes of the investment aimed at (i) consolidating the existing industrial partnership in the Life and Non-Life bancassurance sector, (ii) increasing the stability of the BPSO Group's shareholding structure for the successful pursuit of its Strategic Plan objectives and (iii) stimulating the evolution of the Bank according to market best practices UnipolSai has reclassified the entire portfolio of BPSO shares held (43.1m shares, equal to 9.51% of the share capital) previously classified under short-term investments to the long-term segment and qualified it as a profit-sharing investment, pursuant to IVASS Regulation no. 22/2008. The transfer was carried out for a total value of €166,882k, determined in application of the valuation criteria of the original segment at the transfer date;
- the disbursement of the price adjustment on the investment in Tantosvago by way of price adjustment, as set forth in the purchase agreement relating to that equity investment for €5,300k;
- ✓ transfer of the investment in DDOR Re for €5,131k deriving from the merger of UnipolRe.

There was also a write-back on the shares of the holding company Unipol Gruppo held in the current segment for €19k.

Sales refer solely to the sale of the equity investment held in Incontra Assicurazioni for \notin 11,784k.

Impairment refers to the following equity investments:

- ✓ Cambiomarcia (€30,948k);
- ✓ UnipolRe (€14,968k);
- ✓ Nuove Iniziative Toscane (€1,636k);
 ✓ Acomea (€82k);
- ✓ Borsetto (€22k).

Other decreases included:

- the elimination of the equity investment with an opening value of €360,767k held in UnipolSai Nederland, \checkmark following the closure of the voluntary liquidation process of the subsidiary, as part of which the equity investment in UnipolRe (100%) was assigned to UnipolSai and the sum of €371k was paid out by way of final allocation, with the resulting recognition of losses for a total of €26,619k;
- the merger by incorporation of UnipolRe which resulted in the cancellation of the equity investment held in UnipolRe for €318,808k, after the recognition of the value adjustments described above;
- ✓ the reduction in the carrying amount of the investment held in Unipol*Rental* after accounting for the collection of sums totalling \in 4,898k on the total sale price;
- \checkmark the assignment of shares of the parent Unipol to executive personnel, under the compensation plans based on financial instruments, for €2,296k.

More in particular, with reference to the individual investee Companies, the following is pointed out:

- BeRebel: on 7 August 2023, a capital contribution of €5,000k was made in favour of the subsidiary in order to support investment commitments relating to the inclusion of resources to support the growing volume of activities, marketing initiatives aimed at further boosting business volumes and improving the App and the website, as set forth in the Strategic Plan.
- Cambiomarcia: on 23 February 2023, a capital contribution of €5,000k was made in favour of the subsidiary Cambiomarcia to cover the capital requirements totalling €13,000k recorded by the company for 2022. On 7 August 2023, UnipolSai also waived the receivable deriving from the shareholder loan for a nominal amount of €8,000k granted to the subsidiary on 16 March 2023, allowing for an increase in reserves of €8,146k, in order to avoid the activation of the controls established under Art. 2482-ter of the Italian Civil Code. In 2023, the company also approved the suspension of used car sales due to negative business performance. At the end of 2023, it was deemed appropriate to align the value of the investment with shareholders' equity, so it was written down by €30,948k.
- Centri Medici Dyadea: on 27 June 2023, with legal effect from 3 July 2023, the deed of merger of Anton Maria Valsalva into Centri Medici Dyadea was signed. The merger, the effectiveness of which was backdated for accounting and tax purposes to 1 January 2023, did not entail any changes in the share capital of the merging company as the entire share capital of Anton Maria Valsalva was held by Centri Medici Dyadea.
- Cronos Vita Assicurazioni: on 3 August 2023, UnipolSai participated in the establishment of Cronos Vita SpA, the corporate vehicle for bail-out of the insurance company Eurovita SpA, through the payment of €10k for the subscription of shares representing 20% of the share capital. Having obtained authorisation from IVASS to carry on the insurance business, on 19 September 2023 the shareholders' meeting approved changing the company name to Cronos Vita Assicurazioni SpA and an initial capital increase of €7,450k, which was subscribed by UnipolSai at that time for €1,678k, with an increase in the interest held from 20% to 22.5%. The same shareholders' meeting also approved a further share capital increase in the nominal amount of €52,500k, for a total value of €212,500k, which was subscribed and paid in by the shareholders pro-rata on 27 October 2023 (UnipolSai share of 11,812,500 shares for €47,813k). At 31 December 2023, the investment in Cronos Vita Assicurazioni consisted of 13,500,000 shares and was recorded in the financial statements for \notin 49,500k.

- DaVinci Healthcare: on 11 January 2023, UnipolSai acquired additional shares for a total nominal value of €49.29 at a price of €3.181k. The shareholders' meeting, which met on 16 November 2023, approved a share capital increase for a total of €6,000k, of which €93k by way of share capital and €5,907k by way of the issue share premium, with the exclusion of the option right, to be reserved for subscription by UnipolSai. This increase was subscribed and paid up on that date. At 31 December 2023, UnipolSai held an equity investment in DaVinci Healthcare for a nominal amount of €220,576.02, representing 77.06% of the share capital, with a carrying amount of €14,236k.
- DDOR Novi Sad: on 20 February 2023, the share capital increase of the subsidiary of RSD 587,497,887.08 (approximately €5,017k) approved by the Shareholders' Meeting of 30 January was fully subscribed and paid up. The carrying amount of the equity investment was €90,988k.
- Hotel Villaggio Città del Mare in liquidazione: on 2 February 2023, following the unanimous approval of the final liquidation financial statements by the ordinary Shareholders' Meeting, it was cancelled from the Register of Companies of Modena. No allocation was made as the final assets were equal to zero.
- I.CAR: on 28 July 2023, the second and final tranche of a variable price of €6,866k was paid.
- Incontra Assicurazioni: on 30 November 2023, subject to the fulfilment of conditions precedent, the equity investments purchase agreement entered into on 7 July 2023 by Unicredit and UnipolSai was executed, with the ensuing transfer to Unicredit of the entire investment held in Incontra Assicurazioni, consisting of 2,652,000 shares and representing 51% of the share capital, for the payment of the all-inclusive consideration of €58,533k. The transaction entailed the realisation of a capital gain of €46,749k.
- Meridiano Secondo: on 26 January 2023, a further capital contribution of €15,000k was made for the continuation of the work on real estate initiatives in progress.
- Nuove Iniziative Toscane: following the redefinition of the purposes of the capitalisation commitment for a total of €5,700k, undertaken by UnipolSai on 9 January 2018, on 22 November 2023 a capital contribution of €1,100k was made to provide the subsidiary with the financial resources required to cover ordinary expenses planned for 2023.
- Società e Salute: on 5 July 2023, a capital contribution of €5,000k was made in favour of the subsidiary in order to provide it with the financial and capital resources necessary for the performance of its business and the expansion of the network of Santagostino-branded medical centres. The carrying amount of Società e Salute at 31 December 2023 was €110,422k.
- Tantosvago: on 14 June 2023, UnipolSai paid the sellers a total of €5,300k for the Price Adjustment determined on the basis of the value of 2022 Adjusted EBITDA, as set forth in the purchase and sale agreement relating to the above-mentioned equity investment. The carrying amount of Tantosvago was €21,228k.
- Tenute del Cerro Wines: on 30 May 2023, a wholly owned subsidiary of UnipolSai was established, with share capital of €200k, which will be responsible for marketing the wines of Tenute del Cerro and those of other producers. The carrying amount of Tenute del Cerro Wines was €200k.
- UnipolAssistance: on 30 November 2023, as part of the sale of Incontra Assicurazioni, UnipolSai purchased the share it held in the consortium with a nominal value of €774k for the price of €3.964k. The total equity investment held by UnipolSai at 31 December 2023 represented 96.05% of the share capital of UnipolAssistance, with a carrying amount of €2,494k.
- UnipolHome: on 21 November 2023, a capital contribution of €4,000k was made to finance planned investments and for the repayment of the cash pooling payable.
- UnipolPay: on 24 February and 30 June 2023, two capital payments were made for a total of €11,200k, as part of the capital contributions established in the Strategic Plan.
- UnipolRe DAC: as part of the voluntary liquidation process, subject to authorisation from the Bank of Ireland and the non-opposition of the district court of Amsterdam, UnipolSai Nederland transferred the equity investment representing 100% of the share capital of UnipolRe to the parent company UnipolSai, for a total value of €333,777k. On 14 December 2023, UnipolSai and UnipolRe, in execution of the respective resolutions dated 28 September and 20 March 2023, signed the deed for the cross-border merger by incorporation of UnipolRe into UnipolSai, with statutory, accounting and tax effects from 31 December 2023. Following this extraordinary transaction, UnipolSai acquired the direct controlling interest in DDOR RE, consisting of 49,999 shares with a carrying amount of €5,131k.

- Unipol *Rental*. in addition to what has already been noted, on 14 June 2023 the custodian bank released the amount of €5,766k in favour of the sellers, against the first amount in escrow of €11,674k.
 In execution of the Framework Agreement signed on 28 March 2023 between UnipolSai and Unipol*Rental*, on the one hand, and BPER Banca and SIFÀ Società Italiana Flotte Aziendali on the other, the merger deed was signed on 22 June 2023 for the merger by incorporation of SIFÀ into Unipol*Rental*, with legal effect from 1 July 2023 and accounting and tax effects backdated to 1 January 2023. On that date, the share capital of the incorporating company was increased from €25,000k to €31,245k to facilitate the merger, with the assignment of the newly issued shares to BPER Banca, the 100% parent company of SIFÀ. At 31 December 2023, UnipolSai held 25m shares of Unipol*Rental*, representing 80.013% of the share capital, with a carrying amount of €91,194k.
- UnipolSai Nederland BV in liquidatie: the allocation to the sole shareholder of the equity investment in UnipolRe DAC carried out on 2 August 2023 as a liquidation advance led to a reduction in the carrying amount of UnipolSai Nederland equal to the current value of the equity investment transferred, amounting to €333,777k. On 13 December 2023, having completed the payment of its debts, the company transferred the current account balance to the sole shareholder UnipolSai for an amount of €371k as the final liquidation allocation. The residual carrying amount of €12,620k was therefore written off, while UnipolSai Nederland was struck off from the register at the Dutch Chamber of Commerce effective as of 19 December 2023.
- Welbee: on 9 March and 27 October 2023, two capital contributions of €300k and €450k, respectively, were made by UnipolSai in order to replenish its capital and avoid the activation of the mechanisms established by the Civil Code for the reduction of the share capital by more than one-third. The carrying amount of Welbee at 31 December 2023 was €950k.
- Garibaldi S.C.A., Isola S.C.A. and Ex Var S.C.A.: on conclusion of the voluntary liquidation process launched on 23 October 2023, the companies were cancelled from the Luxembourg Register of Commerce and Companies effective as of 29 December 2023. There was no allocation, and the transaction had no economic impact as the carrying amount of the three companies was already equal to zero.

With regard to further details on the shares and holdings (item C.II.1), please refer to the following statements provided in the annexes to the notes to the financial statements:

a) changes in shares and holdings in the year (Annex 5);

b) statement with information relating to Group companies and other investees (Annex 6);

c) analytical statement of movements of investments in investees (Annex 7).

Current value of investments (as per Annexes 5 and 7).

For the investments traded in unregulated markets, a prudent analytical evaluation of their probable realisable value was made.

In particular, the current value of investments in subsidiaries and associates was determined considering the shareholders' equity, if necessary adjusted to take into account current values of the assets and, where verifiable, a goodwill value: the value of recognition higher than the portion of shareholders' equity stated in the latest financial statements of the investee, if any, refers to an estimated value of the economic capital of the company deriving from appraisals issued by independent experts at the time of acquisition or from estimates made internally on the basis of methodologies and parameters commonly used in professional practices, and from the evaluation of the prospective plans drawn up by the company.

The current amount of investments is \in 3,965,453k, whilst their carrying amount comes to \in 3,775,665k. The difference referred exclusively to investments in listed companies.

As provided for by Art.16 of Italian Legislative Decree 173/97, the following table regarding the investments in subsidiaries and associates classified as "long-term" is provided, the carrying amount being higher than the pro-rata shareholders' equity of the investee:

Amounts in €k				
Subsidiaries or Associates	% holding (ord. and sav. shares)	Carrying amounts	Shareholders' equity pro-rata	Difference
Linear Assicurazioni Spa-Bologna- IT	100.00%	180,000	132,055	(47,945)
UniSalute Spa-Bologna- IT	98.99%	745,000	270,635	(474,365)
Arca Vita Spa-Verona- IT	63.39%	475,000	237,982	(237,018)
Ddor Novi Sad Ord Eur-Novi Sad- RS	100.00%	90,988	72,401	(18,587)
UnipolSai Motor Partner Srl-Zola Predosa (Bo)- IT	100.00%	3,285	2,227	(1,058)
UnipolPay Spa-Bologna- IT	100.00%	38,550	23,512	(15,038)
Nuove Iniziative Toscane Srl-Firenze- IT	100.00%	70,003	69,905	(99)
Marina Di Loano Spa-Loano (Sv)- IT	100.00%	81,709	79,570	(2,139)
Meridiano Secondo Srl-Milano- IT	100.00%	322,160	319,714	(2,446)
UnipolHome Spa-Bologna- IT	100.00%	9,520	7,349	(2,171)
Gruppo Una Spa-Milano- IT	100.00%	72,233	64,690	(7,543)
Centri Medici Dyadea Srl-Bologna- IT	100.00%	19,142	12,206	(6,935)
Berebel Spa-Bologna- IT	100.00%	15,120	1,344	(13,776)
Davinci Healthcare Srl-Milano- IT	77.06%	14,236	5,630	(8,607)
I.Car Srl-Zola Predosa (Bo)- IT	100.00%	76,876	22,738	(54,138)
Tantosvago Srl Società Benefit-Milano- IT	75.00%	21,228	4,754	(16,475)
Welbee Spa-Bologna- IT	100.00%	950	321	(629)
Società e Salute Spa-Milano- IT	100.00%	110,422	1,482	(108,940)

For the equity investments held in insurance companies, this higher value is supported by an internal estimate, aimed at determining the "value in use" of the equity investment, carried out using the methods described below.

Linear and UniSalute: the excess capital version of a Dividend Discount Model (DDM) was used.

Arca Vita: the Sum of Parts ("SoP") method was adopted, using an Appraisal Value type method for Arca Vita and Arca Vita International, and the excess capital version of the Dividend Discount Model (DDM) for Arca Assicurazioni.

DDOR Novi Sad: the excess capital version of a Dividend Discount Model (DDM) was used.

For the equity investments held in **UnipolPay**, **Gruppo Una**, **Centri Medici Dyadea**, **BeRebel**, **Da Vinci Healthcare**, **I.Car**, **Tantosvago and Welbee**, the higher carrying amount is supported by internal estimates, aimed at determining the "value in use" of the equity investments, carried out using a Discounted Cash Flow (DCF) methodology.

With regard to the equity investments referred to below, please take note of the following:

Meridiano Secondo, Nuove Iniziative Toscane and Marina di Loano: the higher amount recognised in the financial statements relative to the corresponding portion of shareholders' equity is due to unrealised capital gains on properties and to entries pertaining to tax items.

UnipolSai Motor Partner: in order to determine the "value in use", a Complex Asset type methodology was adopted with the independent estimation of intangible assets.

UnipolHome: in order to determine the "value in use", a NAV type methodology was used, valuing the equity investment held in Unicasa with a Discounted Cash Flow (DCF) methodology.

Società e Salute: the amount recognised in the financial statements is supported by the results of a fairness opinion issued by a leading independent advisor, at the time of the acquisition taking place in the current year.

The other differences are not deemed significant.

Bonds

At 31 December 2023, bonds issued by Group companies and other investees amounting to \in 70,384k had been booked, marking an increase of \in 38,057k compared to the value in the previous period (\in 32,327k). During the year this item recorded an increase due primarily to the subscription of the following two bonds: a senior non-preferred Bper Banca bond, with a 5.75% coupon, issued in September 2023 and maturing on 11 September 2029, subscribed for a total value of \in 22,933k, and a senior preferred Banca Popolare di Sondrio green bond, with an 5.50% coupon, issued in September 2028, subscribed for a total value of \in 14,977k. For the remainder, the item refers to bonds issued by the investee Syneteristiki for \in 1,500k, classified under non-current investments, the value of which has not changed compared to the previous year.

Loans to Group companies and other investees

Loans to Group companies (item C.II.3) amounted to $\leq 842,828k$ at 31 December 2023, with an increase of $\leq 497,692k$ compared to the previous year's figure.

The item includes the following loans:

Amounts in €k		
Loans	2023	2022
UnipolRental	800,000	300,000
Meridiano Secondo	36,813	36,813
Borsetto	6,015	6,015
Ufficio Centrale Italiano	-	2,308
Total	842,828	345,136

As has already been pointed out in the Management Report, the increase in the item was basically due to the net effect of the following transactions:

- disbursements to the subsidiary UnipolRental of an additional €500,000k in two tranches, the first of €150,000k on 4 July 2023 and the second of €350,000k on 11 August 2023;
- disbursement to the subsidiary Cambiomarcia for a total of €8,000k in March 2023, attributed in full to capital contributions on 7 August 2023, with the resulting cancellation of the existing loan;
- early repayment by the investee Ufficio Centrale Italiano (UCI) of the residual share, equal to €2,308k, of the loan disbursed by UnipolSai, with the resulting full extinction of the loan.

The changes of the bonds issued by investees (item C.II.2) and of the loans granted to Group companies and investees (item C.II.3) are also provided in Annex 5.

2.3 Other financial investments (item C.III)

The total balance of this item amounted to \in 35,787,704k, decreasing by \in 1,010,701k at 31 December 2022 (-2.7%). The main components can be summed up as follows:

C.III.3 Bonds and other fixed-yield securities 2 C.III.4 Loans 2 C.III.6 Bank deposits 2 C.III.7 Sundry financial investments 2	23,441 5,787,704	36,798,405	(1,010,701)
C.III.2 Mutual investment fund units C.III.3 Bonds and other fixed-yield securities 2 C.III.4 Loans C.III.6 Bank deposits	23,441		(1,010,701)
C.III.2 Mutual investment fund units C.III.3 Bonds and other fixed-yield securities 2 C.III.4 Loans	22.4.41	39,858	(16,418)
C.III.2 Mutual investment fund units C.III.3 Bonds and other fixed-yield securities 2	9,364	19,097	(9,733)
C.III.2 Mutual investment fund units	21,474	21,916	(442)
	9,465,367	29,821,462	(356,095)
C.III.1 Shares and holdings	4,973,956	5,107,662	(133,705)
	1,294,103	1,788,410	(494,307)
Amounts in €k	2023	2022	Change on 2022

The total item "other financial investments" contains no investments in companies in which the Company owns at least one-tenth of the share capital or voting rights that can be exercised at the ordinary shareholders' meeting.

The breakdown of shares and holdings, mutual investment fund units, bonds/other fixed-yield securities and sundry financial investments based on long-term and short-term use, separately for Non-Life and Life businesses, is provided in detail in Annex 8, with the corresponding current value indicated.

The changes of long-term assets in the year, including the items above, are provided in Annex 9.

The balance of the "shares and holdings" item (C.III.1) amounted to $\leq 1,294,103k$, down by $\leq 494,307k$ compared to 31 December 2022 (-27.6%). Net value adjustments recognised at year end amounted to $\leq 15,930k$.

Item C.III.2 "mutual investment fund units" amounted to a balance of \leq 4,973,956k at 31 December 2023, with a decrease of \leq 133,705k compared to 31 December 2022. Net value adjustments recognised at year end amounted to \leq 37,548k. "Bonds and other fixed-yield securities" (item C.III.3) at 31 December 2023 broke down as follows:

Amounts in €k	2023	% Comp.	2022	Change on 2022
Securities issued by Gov., public entities				
listed	18,247,174	61.9	18,666,676	(419,502)
unlisted	304,421	1.0	301,680	2,741
Convertible bonds			2	(2)
Other listed securities	10,689,531	36.3	10,622,299	67,231
Other unlisted securities	224,242	0.8	230,805	(6,563)
Total	29,465,367	100.0	29,821,462	(356,095)
				(1.2)%

3 Notes to the Financial Statements

The breakdown between non-current uses and current uses was $\leq 22,942,352k$ and $\leq 6,523,015k$, respectively. Government bonds and other listed securities, for a nominal value of $\leq 31,133,167k$, of which $\leq 24,332,475k$ non-current and $\leq 6,800,692k$ current, are recognised in the financial statements for a total of $\leq 28,936,704k$, $\leq 22,447,301k$ referring to the non-current segment and $\leq 6,489,403k$ to the current segment, respectively. If valued on the basis of the average prices in December 2023, these securities would amount to a total of $\leq 27,407,086k$, of which $\leq 20,788,196k$ relating to the non-current segment and $\leq 6,618,890k$ to the current segment.

Net write-backs recorded on the portion of bonds included in the current assets portfolio amounted to €53,313k.

Unlisted securities, for a nominal value of $\leq 584,287k$, of which $\leq 546,173k$ non-current and $\leq 38,114k$ current, are recognised in the financial statements for a total of $\leq 528,663k$, respectively for $\leq 495,051k$ referring to the non-current segment and for $\leq 33,612k$ to the current segment; while the market value recorded at the end of the period was equal to $\leq 523,571k$, of which $\leq 489,959k$ relating to the non-current segment and $\leq 33,612k$ to the current segment.

The securities in portfolio are mainly deposited with Banks or issuing Institutions.

In connection with the bonds under item C.III.3, an analytical indication of the positions of significant amount (greater than $\in 130,000$ k) per issuer party is provided hereunder.

The exposures thus selected represent 69.8% of the entire portfolio.

Amounts in €k	
Issuer	Carrying amount
Tesoro Italia	13,098,812
Tesoro Spagna	1,614,555
Tesoro Francia	799,861
Mediobanca Spa	727,344
European Union	436,165
Tesoro Gran Bretagna	296,218
Comunitad De Catalunya	275,821
Deutsche Bank Ag	254,502
Jp Morgan Chase & Co.	243,824
Unicredit Spa	240,377
Barclays Bank Plc	234.337
Tesoro Portogallo	233,381
Comunidad De Madrid	218,782
Corsair Finance Ireland Ltd	213,313
Commerzbank Ag	200,487
Nomura International Funding Pte Lt	188,603
Ubs Group Ag	185,070
Goldman Sachs Group Inc	181,681
Citigroup Inc	167,764
Natwest Markets Plc	159,823
Banco Santander Sa	154,877
Bank Of America Corp	153,224
Tesoro Irlanda	147,480
Axa Sa	147.463
Total	20,573,764

The securities portfolio includes \in 5,348,044k relating to subordinated bonds; the details are provided in the chapter "Additional tables appended to the Notes to the Financial Statements", which shows the main characteristics of these investments.

Below, evidence is provided of the issuing and/or trading difference for the bonds and the other fixed-yield securities recorded under items C.II.2 and C.III.3:

Amounts in €k	2023
Positive issue spreads	12,160
Negative issue spreads	(4,094)
Positive trading spreads	91,912
Negative trading spreads	(29,837)
Zero coupon adjustments	185,313

Item C.III.4 "loans", amounting to $\leq 21,474$ k, recording a decrease of ≤ 442 k against the 2022 figure, consists of $\leq 10,361$ k for loans on policies ($\leq 11,598$ k at 31/12/2022) and $\leq 11,112$ k for other loans ($\leq 10,318$ k at 31/12/2022) that comprise $\leq 5,227$ k for loans granted to agents (guaranteed by the portfolio indemnity and, in the event this is insufficient, by the special agent suretyship policy) and $\leq 5,886$ k for loans granted to employees.

The changes in the year in loans (item C.III.4) and bank deposits (item C.III.6) are shown in Annex 10.

Item C.III.6, totalling $\leq 9,364$ k, refers to term "bank deposits" with a duration of more than 15 days, with a decrease by $\leq 9,733$ k. The decrease is essentially due to the release by the custodian bank on 14 June and 28 June 2023 of $\leq 3,964$ k to sellers other than ICCREA and ≤ 931 k to ICCREA by way of compensation resulting from the failure to comply with one of the guarantees set forth in the purchase agreement of UnipolRental. On 14 June 2023, furthermore, the custodian bank released the amount of $\leq 5,766$ k in favour of the sellers, against the first amount in escrow of $\leq 11,674$ k.

"Sundry financial investments" (item C.III.7), equal to €23,441k, decreased by €16,418k compared to the previous year, mainly linked to early closures of call options on indexes.

Amounts in €k	2023	2022	Change on 2022
Premiums for call options	22,302	39,858	(17,556)
Premiums for put options	167		167
Premiums for other options	972		972
Total	23,441	39,858	(16,418)
			(41.2)%

Transactions involving bonds attributed to the long-term segment

To ensure the availability of freely negotiable investments, the Company has adopted an Investment and Liquidity Policy that was approved with a board of directors' resolution, wherein a maximum limit of long-term investments was established (70% Life and 60% Non-Life), calculated on the Company's total investments, which include equity instruments, debt securities, deposits at credit institutions, sundry financial investments - limited to repurchase transactions and bank deposits and postal current accounts, except for investments considered strategic, all investments falling under Class D (Class III and Class VI) and those covering defined benefit policies.

The total of the reference investments to verify the incidence of the securities of the long-term segment at 31 December 2023, calculated as explained above, consists of the following, separately for the Non-Life and Life businesses:

Non-Life business

Amounts in €k	
Non Life- Business	2023
C.III.1 Shares and holdings	711,794
C.III.2 Mutual investment fund units	2,099,700
C.III.3 Bonds and other fixed-yield securities	6,654,824
C.III.6 Bank deposits	9,364
C.III.7 Sundry financial investments (*)	
F.II.1 Liquidity	325,136
Total	9,800,818

(*) limited to repurchase agreements

Life business

Amounts in €k	
Life-Business	2023
C.III.1 Shares and holdings	582,309
C.III.2 Mutual investment fund units	2,874,257
C.III.3 Bonds and other fixed-yield securities (*)	22,796,577
C.III.6 Bank deposits	
C.III.7 Sundry financial investments (***)	
F.II.1 Liquidity	212,206
Total	26,465,348

(*) Except those covering defined benefit policies.

(**) limited to repurchase agreements

Total long-term investments in the Non-Life business at 31 December 2023 amounted to €4,964,350k, which is 50.65% of total financial investments.

Total long-term investments in the Life business at 31 December 2023 amounted to $\in 18,423,148k$ (not including those covering defined benefit policies), which is 69.61% of total financial investments.

During the year securities totalling €25,759k in the Non-Life segment and €23,101k in the Life segment were transferred from the current segment to the non-current segment.

Overall, in the Non-Life segment sales amounted to $\leq 207,008$ k and resulted in the realisation of net capital losses of $\leq 26,390$ k, in the Life segment they amounted to $\leq 195,804$ k, with net capital gains realised of ≤ 524 k.

Sales of the Non-Life segment were carried out on corporate securities with particularly low yields, purchased in market conditions characterised by interest rates close to zero, reinvesting the liquidity deriving from the disposals mainly in bonds at current yields, in order to adjust the profitability of the portfolio to changed market conditions.

In the Life segment, sales concerned financial and corporate government bonds attributed to Segregated Funds, with the aim of reducing the over-hedges that had been generated in a context characterised by higher than expected surrenders, to preserve short- and medium-term financial balance of the portfolios and expected profitability, in the exclusive interest of the policyholders.

2.4 Deposits with ceding companies (item C.IV)

These receivables at 31 December 2023 amounted to \in 378,167k, increasing by \in 183,001k compared to the 2022 figure (+93.8%). The increase is mainly attributable to the recognition at 31 December 2023 of the values of existing deposits of UnipolRe for \in 117,697k.

These are deposits set up as guarantee at the ceding companies in connection with the risks underwritten in reinsurance, whose movements (establishment and repayment) take place annually or every six months. Their duration largely depends on the specific nature of the underlying insurance benefits and on the actual duration of the reinsurance agreements, which are renegotiated at the end of each year.

Deposits with ceding companies were not written down as they are considered recoverable.

Section 3 - Investments benefiting Life business policyholders that bear the risk and investments arising from Pension Fund management (item D)

The investments regarding the technical provisions pertaining to contracts having the characteristics indicated by Art. 41 of Italian Legislative Decree 209 of 7 September 2005 "Private Insurance Code" are reported in Class D.I. These are specifically Index-Linked and Unit-Linked products.

The balance of Class D.I amounted to €1,274,330k, which increased by €134,396k compared to the previous year (+11.8%).

During the period, no assets were transferred from class D.I to class C, or from class C to class D.

The details of the assets relating to contracts whose benefits are linked with investment funds and market indices (item D.I) are provided in Annexes 11 (Total), 11/1 and 11/2 for the two types of product (Index-Linked and Unit-Linked). Class D.II records the investments relating to the defined contribution open pension fund and includes 22 occupational pension funds for which management backed by guarantee is carried out.

At the end of 2023, these investments amounted to a total of \in 6,087,096k, an increase of \in 1,442,632k (+31.1%) compared to the previous year, mainly due to new subscriptions, as described in the Management Report.

The details of the assets arising from pension fund management (item D.II) are provided in the annexes:

- no. 12 (Total);

- no. 12/4 for "UnipolSai Previdenza FPA";
- no. 12/8 for "Arco";

-no.12/10 for "Alifond";

- no. 12/11 for "Byblos";
- -no.12/13 for "Telemaco";
- -no.12/16 for "Fondapi";
- -no.12/19 for "Fonte";
- no. 12/21 for "Perseo Sirio Gar.";
- no. 12/23 for "F.do Pens. Prev. Cooperativa Gar.";

- no. 12/25 for "F.do Pens. Cariplo Gar.";

- no. 12/26 for "F.do Pens. Mediafond Gar.";

- no. 12/28 for "F.do Pens. Prevedi Sicurezza Gar.";

- no. 12/29 for "F.do Pens. Agrifondo Gar.";

- no. 12/30 for "F.do Pens. Concreto Gar.";
- no. 12/31 for "F.do Pens. Espero Gar.";
- no. 12/32 for "F.do Pens. Gr. Banco Pop. Gar.";
- no. 12/34 for "F.do Istituto San Paolo Gar.";

- no. 12/35 for "F.do Pens. Gommaplastica Gar.".

- no. 12/36 for "F.do Pens. Pegaso Gar.";
- no. 12/37 for "F.do Pens. Fondemain Gar.";

- no. 12/38 for "F.do Pens. Fopen Gar.";

- no. 12/39 for "F.do Pens. Prevaer Gar.";
- no. 12/40 for "F.do Pens. Fonchim Gar.".

According to the instructions issued by the Supervisory Commission for Pension Funds (COVIP) with its Resolution of 17 June 1998, the statement of the Open Pension Fund has been drawn up for the year ended at 31 December 2023, annexed to the Company's Financial Statements as required by the mentioned regulations.

Section 4 - Technical provisions - reinsurers' share (item D.bis)

The balance of this item at 31 December 2023 amounted to €951,245k. The breakdown and change compared with the previous year are summarised in the following table:

Amounts in €k	2023	2022	Change on 2022
Life business technical provisions	12,327	12,269	58
Life business - amounts payable	2,336	2,045	291
Non-Life premium provision	89,599	85,952	3,647
Non-Life claims provision	846,983	412,588	434,395
Total	951,245	512,853	438,391
			85.5%

The increase in reinsured provisions in 2023, which reflects the performance of provisions for the direct business of the company, is associated with the claims following extreme weather events that occurred during the year.

The technical provisions - reinsurers' share are calculated using the same criteria used for allocating direct business provisions while also considering the contractual reinsurance clauses.

The reinsurers' share is determined with the same criteria used for forming risks underwritten provisions and represent their share of the contractual commitments.

Section 5 - Receivables (item E)

The balance of this item at 31 December 2023 was €5,371,324k. The breakdown and change compared with the previous year are summarised in the following table:

999,064 21,525 132,659 40,593 2,506,598 4,276,621	(39.279) (3.030) 32.794 171.421 863.908 1,094.703
21,525 132,659 40,593	(3.030) 32.794 171,421
21,525 132,659	(3,030) 32,794
21,525	(3,030)
999,064	(39,279)
576,182	68,890
2022	Change on 2022

Receivables from policyholders (item E.I.1) accounted for 6.0% of direct premiums of the year (5.6% in 2022).

These receivables included receivables of doubtful collection, against which a write-down of \leq 33,420k was made (\leq 31,270k at 31/12/2022). The valuation of receivables from policyholders was made taking into account the historic trend of the rates of recovery of the receivables. Significant unit amounts in the receivables of doubtful collection are not reported. During the year, uses were also recognised against cancellations of premiums from previous years, as described in more detail in the changes in the provision for the adjustment of these receivables shown below:

3 Notes to the Financial Statements

Amounts in €k	
Bad debt provision	2023
Opening balance	31,270
Uses during the period	(9,040)
Provisions	11,190
Closing balance	33,420

Receivables from agents and other intermediaries (item E.I.2) mostly consist of the portfolio reimbursements from the agencies and the receivables for premiums collected toward the end of the year.

The bad debt provision allocated and referred mainly to receivables for reimbursements, which totalled €18,003k, was sufficient to cover the receivables of doubtful collection.

Receivables from policyholders and third parties for amounts to be recovered amounted to $\leq 165,453$ k, and are recorded at their estimated realisable value. The balance of this item increased by $\leq 32,794$ k compared to 31 December 2022.

Receivables from insurance and reinsurance companies and from reinsurance intermediaries (item E.II), for the most part short-term, derived from inwards and outwards reinsurance relations, and amounted to \leq 212,014k at 31 December 2023, increasing by \leq 171,421k compared to 2022 (422.3%). Also in this case, the comparison was affected by the aggregation of the balance sheet balances at 31 December 2023 of the merged company UnipolRe, which amounted to \leq 56,005k for this item.

These amounts are net of the relevant bad debt provision that totalled €24,383k. The doubtful positions are measured individually.

"Other receivables" (item E.III) amounted to \leq 3,370,506k (increasing by \leq 863,908k compared to 31/12/2022). The breakdown and change compared with the previous year are summarised in the following table:

Amounts in €k	2023	2022	Change on 2022
Tax authorities	3,050,319	1,989,239	1,061,080
Group companies	50,535	101,838	(51,302)
Rent	8,866	9,650	(784)
Mutuelle Du Mans	15,344	16,606	(1,262)
Roadway Accident Victims Fund	62,327	60,018	2,309
Derivative contract guarantees	79,100	226,060	(146,960)
Sundry receivables	104,015	103,188	827
Total	3,370,506	2,506,598	863,908
			34.5%

Additional details are provided for the most significant items, as follows:

- tax receivables for €3,050,319k (€1,989,239k at 31/12/2022), comprising mainly:
 - €658,235k relating to the advance payment of the insurance tax (provided for by Decree Law 282/2004, as amended by Law no. 205 of 27/12/2017);
 - €2,145,358k for receivables from tax subsidies ("Ecobonus" and "Superbonus") purchased from direct beneficiaries or previous purchasers, which can be recovered by offsetting them against future payments (€1,082,306k at 31/12/2022);
 - €192,606k for the amounts paid in connection with the substitute tax on the mathematical provisions, established by Decree Law 209 of 25 September 2002, recovered in conformity with the mentioned regulations;

- €6,770k for withholdings;
- €24,661k for the IRAP receivable;
- €8,592k for claims of reimbursement of foreign tax receivables.
- Receivables from group companies for €50,535k. Among them were €17,621k as a receivable for withholding tax from the holding company Unipol Gruppo by effect of participation in the tax consolidation.
- Receivables from the Company Mutuelle du Mans amounted to €15,344k, with a -€1,262k difference compared to 31 December 2022. This receivable regards the guarantee on the adequacy of the technical provisions at 31 December 2004 of the companies MMI Danni and MMI Assicurazioni, acquired in 2005, issued at the time of their purchase from Mutuelle du Mans. Based on the agreements currently in force, as amended by the settlement agreement signed on 3 November 2017, MMA had undertaken to pay to UnipolSai the difference between the net amount paid and the value of the provisions at 31 December 2004 (the net amount paid being the algebraic sum of claims paid, direct expenses, direct settlement expenses, indirect settlement expenses, amounts recovered from policyholders and reinsurers' shares), validated by an independent Auditor (KPMG). The receivable is secured by a bank guarantee on first request for the initial amount of €29,823,750 then reduced following the payments made in the meantime to €18,171,750. The guarantee covers MMA's commitment to the obligation for periodic settlement of the additional differential that may be noted by the Auditor, no later than 3 months from the end of each half, with respect to the net amount paid after 30 June 2014, net of the relative periodic payments received.
- Receivables from the Roadway Accident Victims Fund that amounted to €62,327k, €382k of which derived from the excess contribution advance paid in January 2023 over the amount actually due and €61,945k from claims settlement activity;
- Payments made as cash collateral to safeguard transactions in derivatives totalling €79,100k.

Sundry receivables, which amounted to €104,015k net of total write-downs of €154,016k, include:

- Receivable from Avvenimenti e Sviluppo Alberghiero (a wholly-owned subsidiary of Im.Co.) that amounted to
 €103,158k, of which€101,665k as advances paid by Milano Assicurazioni pursuant to a contract for the purchase
 of future property pertaining to a property complex in Rome, Via Fiorentini, written down completely in prior
 years;
- Items awaiting financial settlement for €40,571k, of which receivables from Finitalia for €23,204k for lending to agents and policyholders for the underwriting of instalment policies;
- Disputed receivables due from agents of €28,356k against which value adjustments totalling €26,609k were recognised;
- Receivables for €16,376k from providers as provisions for claims management expenses;

Section 6 - Other assets (item F)

The balance of this item at 31 December 2023 was €1,492,027k. The breakdown and change compared with the previous year are summarised in the following table:

Amounts in €k	2023	2022	Change on 2022
F.I Property, plant and equipment and inventories	75,683	70,753	4,930
F.II Cash and cash equivalents	537,363	461,343	76,020
F.IV Other assets	878,982	946,559	(67,578)
Total	1,492,027	1,478,655	13,372
			0.9%

Property, plant and equipment and inventories recorded in item F.I are considered long-term assets. The balance at 31 December 2023, which totalled €75,683k, is net of the relevant accumulated depreciation as per the following table:

3 Notes to the Financial Statements

Amounts in €k	2023	2022	Other changes
Office furniture and machines and internal means of transport	49,858	48,783	1,075
Movable assets entered in public registers			0
Plant and equipment	21,446	17,591	3,855
Inventories and sundry goods	4,380	4,380	
Total	75,683	70,753	4,930

Cash and cash equivalents (item F.II) amounted to €537,363k (€461,343k at 31/12/2022), €537,342k of which refer to current account deposits (€461,325k in 2022) and €21k to cash and revenue stamps. The effect of the merger amounted to €17,096k, attributed entirely to the Non-Life business.

Cash and cash equivalents include bank current accounts in currencies other than the euro (mainly US dollars, Swiss francs, British sterling and Japanese YEN) for a value of $\leq 25,518$ k and credit balances in postal current accounts totalling $\leq 4,145$ k. The balance of the item includes the net fees accrued and not yet paid at the end of the period.

Sundry assets (item F.IV.2) amounted to €878,982k at year end (€946,559k in 2022, showing a 7.1% decrease).

The breakdown and change compared with the previous year are summarised in the following table:

Amounts in €k	2023	2022	Change on 2022
Technical entries on claims	99,622	100,106	(485)
Attachments for claims	25,033	15,441	9,592
Non-Life/Life connection account	7,060	10,546	(3,486)
Advances on portfolio indemnities	30,418	27,328	3,091
Real estate expense to recover	8,180	10,760	(2,580)
Financial Assets	38,366	64,406	(26,040)
Items to be settled and transitional accounts	22,634	28,799	(6,165)
Deferred tax assets	630,526	673,652	(43,126)
Sundry assets	17,143	15,522	1,622
Total	878,982	946,559	(67,578)
			(7.1)%

Note that technical items on claims included the amount of the "handler lump-sum" to recover, amounting to $\in 89,616k$ ($\notin 90,372k$ in 2022).

The item "Financial assets", amounting to \in 38,366k, included the offsetting item from the valuation of transactions in derivative financial instruments outstanding at 31 December 2023 equal to \leq 21,963k, which refer to:

- contra-item of forward currencies for €19,080k;
- contra-item of asset swaps for €2,883k.

The item also included €16,403k referring to the margins paid to JP Morgan as the clearing broker of the Interest Rate Swap transactions cleared at the London Clearing House Clearnet.

Deferred tax assets amounted to €630,526k.

The changes in the receivable for deferred tax assets that took place in the period are summarised in the following table:

Amounts in €k	
Deferred tax assets	2023
Aggregate opening balance	673,652
Increases during the period	128,152
Uses during the period	(173,215)
Other changes	1,936
Total	630,526

The additional information on deferred tax assets is provided in the statement (drawn up pursuant to Art. 2427, paragraph 1, point 14 of the Civil Code) provided in section 21 of the Income Statement.

Section 7 - Accruals and deferrals (item G)

Item G "accruals and deferrals" showed a total balance at 31 December 2023 of \in 383,546k with an increase of \in 39,521k compared to the prior year (11.5%).

The breakdown into accruals and deferrals follows:

Amounts in €k	Accruals	Deferrals	Total
G.1 Interest	347,565		347,565
G.2 Rental income		3,509	3,509
G.3 Other accruals and deferrals		32,471	32,471
Total	347,565	35,980	383,546

Item G.1 "interest", which amounted to \in 347,565k (\in 308,665k at 31/12/2022), is mostly made up of accruals on securities for \in 323,284k, accruals on derivatives totalling \in 8,750k and accruals on intercompany loans for \in 15,532k. Prepayments on rental fees totalled \in 3,509k.

Item G.3 "other accruals and deferrals", which amounted to €32,471k (€31,663k at 31/12/2022), breaks down as follows:

- expense deferrals on long-term loans totalling €5,614k;
- overhead deferral for €15,614k;
- prepayments on technical items for €8,413k;
- other deferrals individually insignificant for €2,830k.

Statement of Financial Position - Liabilities

Section 8 - Shareholders' Equity (item A)

Movements in shareholders' equity recognised during the year with respect to the previous year are set out in detail in the attached statement of changes in shareholders' equity, included in the section "Additional tables appended to the Notes to the Financial Statements".

A statement of use and availability of equity reserves has also been annexed, as required by Art. 2427, paragraph 1, no. 7-bis of the Civil Code.

The share capital and equity reserves at 31 December 2023 totalled €5,714,508k.

At 31 December 2023, the share capital amounted to €2,031,456k (unchanged compared to the previous year), subscribed and fully paid-up, consisting of 2,829,717,372 ordinary shares, all with no nominal value.

As decided by the Shareholders' Meeting of 27 April 2023, the Life loss was fully covered through the partial use of the Merger Reserve, which is a capital reserve and posted under the item "Other Reserves" in the amount of \in 60,018k, and the allocation to the "Extraordinary Reserve" of the same amount as the amount of the Non-Life profit exceeding the net profit for the year, again posted under the item "Other Reserves" for the Non-Life business, which constitutes a capital reserve.

It was also decided, taking into account the treasury shares held in the portfolio at the ex-dividend date, to distribute a total dividend of €452,739k as follows:

- allocating the net profit for the year ended 31 December 2022 of €144,731k as dividend;
- through the distribution of part of the distributable profit reserves and, more specifically, the extraordinary reserve for a total of €308,008k, of which €112,092k relating to the Life business and €195,915k relating to the Non-Life business.

Details of the equity reserves, which at 31 December 2023 totalled €3,683,052k, are provided in the following table:

Item	2023	2022	Change. on 2022
A.II Share premium reserve	407,256	407,256	
A.III Property revaluation reserve	96,559	96,559	
A.IV Legal reserve	406,291	406,291	
A.VI Reserve for shares of the holding company	2,861	2,561	300
A.VII Other reserves	2,772,313	3,080,621	(308,308)
Merger reserve	1,813,247	1,813,547	(300)
Extraordinary reserves	700,580	1,008,587	(308,008)
Tax realignment reserve ex Decree Law 104/2020	323,931	323,931	
Dividend equalisation reserve	826	826	
Premium reserve for disposal of option rights that were not exercised	5	5	
Reserve for difference on sale of treasury shares	(66,275)	(66,275)	
A.X Negative reserve for treasury shares	(2,229)	(2,488)	259
Total	3,683,052	3,990,801	(307,749)
			(7.7)%

Amounts in €k

The reserve for shares of the holding company was adjusted to the value of the securities held in the portfolio at the end of the period, with the change allocated to the merger surplus reserve from which it had originally been drawn. The negative reserve for treasury shares in portfolio was adjusted following the transactions made in relation to the financial instrument-based compensation plans for senior executives.

Total Other reserves included income-related reserves subject to suspended taxation for \leq 323,931k, established in previous years following the exercise of the option set forth in Italian Legislative Decree 104 of 2020, which permitted the realignment for tax purposes of the values of goodwill and other assets at 31 December 2022, entailing as a result the requirement of restricting a specific reserve in an amount corresponding to the higher tax values recognised net of substitute tax due. These reserves are unchanged compared to the previous period.

Section 9 - Subordinated liabilities (item B)

The subordinated liabilities issued by UnipolSai Assicurazioni amounted to $\leq 1,750,000$ k, with a net decrease of $\leq 80,000$ k compared to the figure of the previous year, and relate to:

- €1,250,000k for hybrid bond loans;
- €500,000k for subordinated bond loans.

The main characteristics of the subordinated liabilities are given below:

- €750,000k subordinated bond loan with indefinite maturity issued on 18 June 2014 and listed on the Luxembourg Stock Exchange with option of early repayment subject to the authorisation of the Supervisory Authority starting from the tenth year. Interest at the fixed rate of 5.75% accrue on the loan for the first ten years, and after that date, the coupon will be variable and based on the 3-month Euribor plus a spread of 518 basis points. The loan has characteristics such that it can be calculated amongst the elements forming the Solvency margin, has a comparable subordination level to Tier I and is subject to the interim measures prescribed by the Solvency II regulations. The total interest for the year at 31 December 2023 was €43,061k.
- €500,000k subordinated bond loan with indefinite maturity issued on 27 October 2020 and listed on the Luxembourg Stock Exchange with option of early repayment subject to the authorisation of the Supervisory Authority starting from the tenth year. Interest at the fixed rate of 6.375% accrues on the loan for the first ten years, and after that date, the coupon will be variable and based on the 5-year Mid-Swap rate plus a spread of 674.4 basis points. The loan has characteristics such that it can be calculated amongst the elements forming the Solvency margin and has a comparable subordination level to Restricted Tier I. The interest accrued at 31 December 2023 amounted to €31,848k.
- €500,000k subordinated 10-year bond loan issued on 1 March 2018 and listed on the Luxembourg Stock Exchange. Interest at a fixed rate of 3.875% accrues on this loan. The loan has characteristics such that it can be calculated amongst the elements forming the Solvency margin, has a comparable subordination level to Tier II. The total interest for the year at 31 December 2023 was €19,375k.

The total interest for the year at 31 December 2023 was \notin 94,284k. The reduction in this item was attributable to the full repayment on 24 July 2023 of the Mediobanca Tier 1 subordinated loan with an original amount of \notin 400,000k, through repayment of the fifth and final tranche of \notin 80,000k as indicated in the contractually envisaged repayment plan.

Section 10 - Technical provisions (items C.I - Non-Life business and C.II - Life business)

The breakdown of technical provisions and their changes are summarised in the following table:

Amounts in €k	2023	2022	Change on 2022
Non-Life premium provision	3,194,193	3,099,848	94,345
Non-Life claims provision	11,377,081	9,864,013	1,513,068
Other Non-Life business provisions	54,158	99,815	(45,657)
Life business technical provisions	25,848,967	25,953,853	(104,886)
Life business - amounts payable	259,660	250,133	9,527
Total	40,734,059	39,267,663	1,466,397
			3.7%

Non-Life business technical provisions

The Non-Life business technical provisions at 31 December 2023 totalled $\leq 14,625,432k$ (+ $\leq 1,561,755k$ compared to 31/12/2022) and were formed in observance of ISVAP Regulation no. 22 of 4 April 2008 as amended (hereafter defined "Regulation"), issued in implementation of Art. 37, paragraph 1 of Decree Law 209/2005.

Premium provision

The premium provision amounted to €3,194,193k (+3.0% compared to 31/12/2022) and breaks down as follows:

- €3,054,908k for premium provision for unearned premiums and supplementary provisions;
- €15,695k for premium provision for unexpired risks;
- €123,590k for indirect insurance premium provision.

With regard to indirect business, there was an increase due to the aggregation into UnipolSai on 31 December 2023 of the period-end statement of financial position amounts of the subsidiary UnipolRe amounting to $\leq 21,947k$. Details of the premium provision for unearned premiums and of supplementary provisions broken down by class are given in the following statement:

Amounts in €k			
	Unearned premiums		
Class	and supplementary provisions	Current risks	Total
1- Accident	253,089	0411011010	253,089
2- Health	38,311		38,311
3- Land Vehicle Hulls	422,914		422,914
4- Railway rolling stock	248		248
5- Aircraft	344	40	384
6- Marine Vessels	2,408	192	2,600
7- Goods in transit	5,889		5,889
8-Fire	571,479	15,463	586,942
9- Other damage to property	283,637		283,637
10- Land Vehicle TPL	980,611		980,611
11- Aircraft TPL	785		785
12- Marine TPL	4,366		4,366
13- General TPL	283,546		283,546
14- Credit	49		49
15- Bonds	81,081		81,081
16-Pecuniary losses	27,438		27,438
17- Legal expenses	31,120		31,120
18- Assistance	67,592		67,592
Total direct business	3,054,908	15,695	3,070,603
Indirect business	123,590		123,590
Total	3,178,498	15,695	3,194,193

The premium provision for unearned premiums was calculated for each risk according to the "*pro rata temporis*" method, which involves deferring a portion of premium proportionate to the hedge time lacking until the receipt expires.

Then the directly chargeable acquisition costs are deducted in order to calculate the premium provision. They are calculated based on the percentage incidence, compared to gross premiums written, of expense items relating to acquisition commissions, overcommissions and other items incurred during the year.

As for the supplementary provisions of the premium provision:

- the bonds supplementary provision, which amounted to €39,554k, was calculated on the basis of Articles 10 and 11 of Annex no. 15 to ISVAP Regulation no. 22 of 4 April 2008 and subsequent amendments and integrations (€38,210k at 31/12/2022);
- the supplementary provision for insurance covering damages caused by natural disasters consisting of earthquake, seaquake and volcanic eruption amounted to €411,725k (€364,129k at 31/12/2022) and was calculated on the basis of Art. 16 of Annex no. 15 to ISVAP Regulation no. 22 of 4 April 2008 and subsequent amendments and integrations;
- the supplementary provision for insurance covering damages caused by hail was calculated on the basis
 of Articles 12 and 13 of Annex no. 15 to ISVAP Regulation no. 22 of 4 April 2008 and subsequent amendments
 and integrations. Based on the verifications performed, it was not necessary to allocate any additional
 amounts to that provision, like what took place at 31 December 2022;

 the allocation regarding the provision for unexpired risks, corresponding to €15,695k, was calculated on the basis of Art. 8 of Annex no. 15 of ISVAP Regulation no. 22 of 4 April 2008 and subsequent amendments and integrations (empirical method), based on the ratio of claims to premiums pertaining the current generation recorded in the reporting year and measured also taking into account values gathered from the ratio in previous years;

The instalments falling due are calculated by adding up all the portions of premium still unissued until the year is completed. To measure the claims to premium ratio, the Company considered as a basis the average of the values recorded in the last three financial statements. Only in the case in which this result was higher than 100% was a provision for unexpired risks set aside. The provision is equal to the sum that allows the balance between premium provisions plus instalments falling due and the expected costs to be re-established. Based on these calculations, the provision was made to the Health, Marine Vessels and Fire classes, the classes where the expected claims exceed the value of the premium provision plus the instalments due.

 the supplementary provision in the credit class was determined on the basis of the provisions of Annex no. 15bis to ISVAP Regulation no. 22 of 4 April 2008 and subsequent integrations and amendments, and Article 4 of Ministerial Decree of 23 May 1981. Based on the verifications performed, it was not necessary to allocate any additional amounts to that provision, like what took place in the previous year.

Other provisions

- The provision for profit sharing and reversals (item C.I.3) amounted to €3,524k. The decrease compared to 31 December 2022 was €182k (-4.9%) and was calculated according to the provisions of Art. 45 of Annex no. 15 of ISVAP Regulation no. 22 of 4 April 2008 and subsequent amendments and integrations, taking into account the amounts to pay to policyholders and beneficiaries of the contracts by way of technical profit sharing and premium reversal.
- Other technical provisions (item C.I.4) amounted to €752k (€463k at 31/12/2022). They consist of the direct business ageing provision calculated on the basis of Articles 42, 43 and 44 of Annex no. 15 to ISVAP Regulation no. 22 of 4 April 2008 and subsequent amendments and integrations in the amount of €349k (€427k at 31/12/2022) and the indirect business ageing provision in the amount of €402k (€36k at 31/12/2022). All health insurance contracts part of the Italian portfolio not having the characteristics set forth in Art. 43 of Annex no. 15 of ISVAP Regulation no. 22 of 4 April 2008 and subsequent amendments and integrations were selected and left out of the calculation when determining the direct business ageing provision. The gross premiums of 2023 relating to the remaining portfolio amounted to €3,492k.

The flat rate of 10% was applied on these premiums. This rate is considered sufficient considering the low average contractual duration of the policies in portfolio (5 years) and since there is no long-term "whole life" product.

The equalisation provisions (item C.I.5), which amounted to €49,882k (€95,646k was the amount of the provisions at 31/12/2022) included €49,459k for the equalisation provision for risks of natural disasters aimed at offsetting the trend of claims over time and formed based on Art. 37 of Decree Law 209/2005, €83k for the equalisation provision for credit insurance business and the remaining €340k for the other technical provisions of indirect business. The decrease is due to the full use of the reserve existing at the end of the previous year in relation to the Fire class in the amount of €48,924k following the catastrophic events that occurred during the year.

The breakdown by class of the direct business equalisation provisions is provided in the following table:

Amounts in €k	2023
1- Accident	4,156
2-Health	10
3-Land Vehicle Hulls	36,487
4- Railway rollingstock	26
5- Aircraft	204
6-Marine Vessels	783
7- Goods in transit	2,666
9- Other damage to property	4,489
14- Credit	83
16-Pecuniary losses	288
18- Assistance	350
Total	49,542
Indirect business	340
Total	49,882

Claims provision

The direct business claims provision amounted to $\leq 10,359,172k$, an increase of $\leq 735,311k$ compared to $\leq 9,623,861k$ at 31 December 2022 (the reserve attributable to reinsurers amounted to $\leq 846,983k$ with a change of $\leq 434,395k$ compared to $\frac{31}{12}/2022$) and consisted of:

- €8,643,750k for compensation and direct expenses (€7,950,914k at 31/12/2022);
- €1,065,123k for the provision for claims incurred and reported late (€1,060,884k at 31/12/2022);
- €650,299k for settlement expenses (€612,063k at 31/12/2022).

With regard to the change in the direct business claims provision, it should be noted that the amount referring to events of the current year, which also include the estimates relating to particularly significant atmospheric events in 2023 (in particular the flood event in Emilia Romagna in May 2023 and the storm in Northern Italy in July 2023), exceeds the value of payments on claims incurred in previous years, for which the settlement rate in any event remains at high levels that have been consolidated over time. In addition, there was a release of reserves justified by the good stability of the reserves set aside in previous years. In this regard, also see what is reported in Section 18. - Information concerning the Non-Life technical account, below.

In indirect business, the reserve amounted to $\leq 1,017,909k$ ($\leq 240,152k$ at 31/12/2022). The effect of the merger with UnipolRe amounted to $\leq 710,860k$.

The claims provision for direct business is calculated with the so-called inventory method together with assessments made with statistical-actuarial methodologies, as established by Art. 24 of Annex no. 15 of ISVAP Regulation no. 22 of 4 April 2008 and subsequent amendments and integrations. Upon opening of the claims an estimate of reference is proposed on the system that the adjuster is required to accept until when he/she has information that allows him/her to make a more detailed appraisal of the claim.

The provisions are continuously updated. The adjuster must update the reserve each time he/she learns of information that causes a considerable shift in the value of the position in question since it affects the liability or the value of the damage.

The update of the provisions is monitored with the creation of an automatic ageing report that is triggered when some conditions (no estimate, reopening, change in outcome) occur or by the fact that a given number of months has elapsed, variable depending on the class, over which the adjuster must update the valuation of the provision.

The final quantification of the total amount to record on the financial statements is determined by, where applicable, also resorting to statistical-actuarial methodologies carried out by the management structure in conformity with regulations in force. More specifically, evaluations deriving from the trend of the property/persons mix, the settlement rate and the average cost of the previous year are used for the MV TPL claims for the year. The statistical-actuarial models were adapted to explicitly take into account the inflationary phenomenon characterising the current period and the future scenario.

The indirect settlement expense quantification and attribution procedure involves an analysis by cost centre of the personnel expenses and overheads that catalogues what is attributable to the settlement expenses beforehand.

Attribution to the single classes (for the not directly allocated expenses) and to generation for the year is done according to the claims paid.

The provision for direct and indirect settlement expenses was measured by applying, per year of occurrence of the claims, the percentage obtained from the historic analysis of the incidence of the expenses paid on the indemnities to the amount of the provisions estimated at final cost.

The provision for claims incurred but not reported is calculated based on the provisions of Art. 29 of Annex no. 15 of ISVAP Regulation no. 22 of 4 April 2008 and subsequent amendments and integrations, with the frequency of the claims and average cost measured separately.

The final figures recorded in the year with regard to what is forecast at the end of the previous year are also considered for the allocations. For more details on the methods used to calculate the claims provision, please refer to section A of these notes.

The changes in the year in the premium provision components (item C.I.1) and the Non-Life claims provision (item C.I.2) are indicated in Annex 13.

Life business technical provisions

The Life business technical provisions (Class C.II) at 31 December 2023 amounted to a total of \in 26,108,628k (\leq 26,203,987k at 31/12/2022). The decrease was \in 95,359k.

The amount of the technical provisions is adequate for the Company's commitments with the contracting parties, the policyholders and the beneficiaries, and are broken down as follows:

- €25,743,438k relating to the mathematical provision of direct business and the supplementary insurance provisions;
- €258,602k for direct business amounts payable;
- €98,597k relating to the sundry technical provisions, which entirely refer to allocations for future operating expenses;
- €5,200k relating to the provision for profit sharing and reversals;
- €1,732k relating to the mathematical provision of indirect business;
- €1,058k for indirect business amounts payable.

The provision for direct business amounts payable at the end of the year amounted to $\leq 258,602k$ ($\leq 249,805k$ at 31/12/2022), $\leq 128,962k$ of which relating to the previous year.

The changes in the year in mathematical provision components (item C.II.1) and provision for profit sharing and reversals (item C.II.4) are indicated in Annex 14.

The other technical provisions (item C.II.5), which amounted to $\leq 98,597$ k at 31 December 2023 ($\leq 98,005$ k the figure at 31/12/2022) entirely refer to allocations for future operating expenses and are broken down by class as follows:

Amounts in €k	2023	2022	Change on 2022
Class I	80,700	79,802	899
Class III	3,146	2,508	637
Class IV	302	287	15
Class V	14,449	15,408	(959)
Total	98,597	98,005	592

Section 11 - Technical provisions where the investment risk is borne by policyholders (item D.I) and provisions arising from Pension Fund management (item D.II)

This category includes the Life insurance policies where the yield is based on investments or indices for which the policyholder bears the risk. The related mathematical provisions are calculated with reference to the obligations provided by the agreements and are represented with the best possible approximation by the reference assets.

The total amount at 31 December 2023 amounted to \notin 7,361,426k, increasing against the previous year by \notin 1,577,028k (+27.3%) compared to the previous year, strictly related to the signing of new mandates. With reference to the product types in the portfolio, the amount of the technical provisions breaks down as follows:

3 Notes to the Financial Statements

Amounts in €k	
Sub - Funds	2023
Polizze Index-Linked	504
Polizze Unit-Linked	1,273,827
Unipol Previdenza FPA	900,399
Arco	103,951
Alifond	226,136
Byblos	205,007
Telemaco	150,328
Fondapi	132,595
Fonte	849,971
Perseo Sirio gar.	362,593
F.do Pens. Prev. Cooperativa Gar.	460,926
F.do Pens. Cariplo Gar.	6,696
F.do Pens. Mediafond Gar.	5,858
F.do Pens. Prevedi Sicurezza Gar.	172,660
F.do Pens. Agrifondo Gar.	94,786
F.do Pens. Concreto Gar	33,382
F.do Pens. Espero Gar.	251,801
F.do Pens. Gr. Banco Pop. Gar.	459,383
F.do Istituto San Paolo Gar.	674,536
F.do Pens. Gommaplastica Gar.	183,289
F.do Pens. Pegaso Gar.	168,449
F.do Pens. Fondemain Gar.	31,004
F.do Pens. Fopen Gar.	244,260
F.do Pens. Prevaer Gar.	83,134
F.do Pens. Fonchim Gar.	285,953
Totale	7,361,426

Section 12 - Provisions for risks and charges (item E)

Item E states the balances of the provisions specified hereunder:

6,060 7,409 310,032 13,000 138,170 1,257 1,295 478,776	9,234 9,234 307,456 13,007 215,189 1,257 1,934 568,160	(12,014) (1,825) 2,576 (7) (77,019) (639) (89,385)
7,409 310,032 13,000 138,170 1,257	9,234 307,456 13,007 215,189 1,257	(1,825) 2,576 (7) (77,019)
7,409 310,032 13,000 138,170	9,234 307,456 13,007 215,189	(1,825) 2,576 (7)
7,409 310,032 13,000	9,234 307,456 13,007	(1,825) 2,576 (7)
7,409 310,032	9,234 307,456	(1,825) 2,576
7,409	9,234	(1,825)
6,060	10,075	(12,014)
	18,675	(12,614)
1,553	1,409	144
2023	2022	Change on 2022

The breakdown of changes over the year is provided in the following table:

Amounts in €k				
Provisions for risks and charges	31/12/2022	Uses/ Excess	Provisions	31/12/2023
Post employment benefits and similar obligations	1,409	170	314	1,553
Deferred tax provision	18,675	12,614		6,060
Provision for tax risks	9,234	1,866	40	7,409
Provision for future risks and charges	307,456	13,645	16,221	310,032
Provision for property charges	13,007	7		13,000
Solidarity and employee leaving provision	215,189	77,019		138,170
Provision for donations	1,257			1,257
Provision for IVASS penalties	1,934	639		1,295
Total	568,160	105,961	16,576	478,776

The deferred tax provisions amounted to \in 6,060k and referred to the charge expected for taxes that will become due in future years.

Additional information on the deferred tax liabilities is provided in the statement (drawn up pursuant to Art. 2427, paragraph 1, point 14 of the Civil Code) provided in section 21 of the Income Statement.

Provisions for tax risks, €7,409k, included items pertaining to current tax disputes.

The provision for future risks and charges, which amounted to \in 310,032k, presented a net increase of \in 2,576k compared to the previous year, and mainly consists of:

- €94,035k for allocations for charges arising from relations with the intermediaries both for items in litigation and for estimated losses on portfolio indemnities to assign (€95,542k at 31/12/2022);
- €66,280k for cases in litigation given to lawyers (€60,017k at 31/12/2022);
- €28,000k for any risks linked to equity investments (€29,322k at 31/12/2022);
- €3,740k for personnel disputes (€5,160k at 31/12/2022);
- €3,375k for cases in litigation with insurance and reinsurance companies (€1,172k at 31/12/2022).

The provision for property charges represents the allocation, in view of the estimated costs for reversals that are expected to be required on directly owned properties, and the planning charges to be deducted or to be paid in upcoming years, as well as any other provision relating to potential estimated disputes and/or liabilities. The change recognised was due to uses for costs incurred in 2023 for which the provision was allocated.

The solidarity fund and the employee leaving provision were used for \notin 77,019k against outlays during the year and adjusted to cover future disbursements, following the signing of the new incentive agreements during the current year, as described in more detail in the Management Report in the "Other information" section.

The movements of the provisions for risks and charges during the period are summarised in Annex 15. The contra-items in the income statement to allocations to provisions for risks and charges are primarily the item other expenses and the item income taxes for the year; the solidarity and employee leaving provision in the item extraordinary expenses.

Ongoing disputes and contingent liabilities

Relations with the Tax Authorities

Existing provisions were adequate to deal with the existing tax dispute and the liabilities deriving from potential disputes.

At the end of December 2023, a tax demand and penalty was received for 2018 relating to the application of VAT on delegation fees for coinsurance transactions entered into with other companies in the insurance sector. Taking into account decisions already made for previous years, the Company will negotiate settlement agreements to finalise payments before the appeal deadline.

Commitments deriving from the sale of Unipol Banca

As part of arrangements relating to the sale to BPER Banca of the entire equity investment in Unipol Banca, Unipol Gruppo and UnipolSai committed, inter alia, to indemnifying BPER Banca - on a pro-rata basis in relation to the interest transferred - for losses deriving from specifically identified dispute counterclaims of the Unipol Banca Group outstanding at 31 March 2019 (\in 10m; the "Losses from Dispute Counterclaims"), provided that such losses are effectively and definitively incurred and within the limits and to the extent they exceed, net of tax relief, the related provisions allocated in the consolidated statement of financial position of the Unipol Banca Group at 31 March 2019. Similarly, the acquirer BPER is committed to paying an amount to the sellers for any excess of the aforementioned provisions over and above the Losses from Dispute Counterclaims. Provisions deemed suitable were allocated against the commitments described above.

Consob sanction proceedings

By means of communications dated 19 April 2013, Consob commenced two separate sanction proceedings against Fondiaria-SAI and Milano Assicurazioni for charges relating to their respective 2010 consolidated financial statements. Pursuant to Art. 187-septies, paragraph 1 of the Consolidated Law on Finance, Consob notified Ms. Jonella Ligresti and Mr. Emanuele Erbetta, for the offices held in Fondiaria-SAI at the time of the events, of the violation set forth in Art. 187-ter, paragraph 1, of the Consolidated Law on Finance. Fondiaria-SAI is also charged with this violation as a party bearing joint and several liability. It is also charged with the offence set forth in Art. 187-quinquies, paragraph 1, letter a), of the Consolidated Law on Finance by Ms. Jonella Ligresti and Mr. Emanuele Erbetta, acting in the above mentioned capacities.

Consob also made the same charge against Milano Assicurazioni. In this regard, pursuant to Art. 187-septies, paragraph 1 of the Consolidated Law on Finance, the Commission charged Mr. Emanuele Erbetta, for the role he held in the subsidiary at the time of the events, with the violation established in Art. 187-ter, paragraph 1, of the Consolidated Law on Finance. Milano Assicurazioni is also charged with this violation as a party bearing joint and several liability. It is also charged with the offence set forth in Art. 187-quinquies, paragraph 1, letter a), of the Consolidated Law on Finance for the aforementioned violation of Art. 187-ter, paragraph 1 of the Consolidated Law on Finance by Mr. Emanuele Erbetta, acting in the above mentioned capacity.

Fondiaria-SAI and Milano Assicurazioni (currently UnipolSai), assisted by their lawyers, presented their conclusions, asking that the administrative penalties set out in Articles 187-ter, 187-quinquies and 187-septies of the Consolidated Law on Finance not be imposed on the companies. On 20 March 2014 the Consob issued a resolution whereby, not deeming that the parties' defences deserved to be accepted, it ordered:

- Jonella Ligresti to pay €250k and to be disqualified from office for four months;
- Emanuele Erbetta to pay €400k and to be disqualified from office for eight months;
- UnipolSai to pay €650k.

UnipolSai provided for the payment of the fines, and also filed an appeal against Ms. Ligresti. Mr. Erbetta directly paid the penalty imposed on him. In any case, UnipolSai challenged the decision before the Court of Appeal of Bologna, which rejected the appeal on 6 March 2015. The Company, assisted by its lawyers, challenged the decision before the Court of Cassation which, on 6 December 2018, rejected the appeal and confirmed the Consob sanctions.

In March 2019, the Company challenged the decision before the European Court of Human Rights (ECHR), asking for the cancellation of the sanction for the breach of the ne bis in idem principle, according to which a person should not be submitted to sanction or judicial proceedings several times for the same fact. The ECHR declared the appeal admissible but has not yet scheduled the hearing.

IVASS assessments

By notice served on the Company on 11 October 2021, IVASS ordered the initiation of inspections intended, in relation to MV TPL underwriting and settlement processes, to ascertain the adoption of recent regulatory provisions, respect for the CARD agreement and the related governance and control aspects. After the inspections, which were completed on 21 January 2022, IVASS, with an inspection report notified on 22 June 2022, formulated some findings, to which UnipolSai replied with a note of 4 August 2022 containing its considerations in relation to the findings, also representing, against a "partially favourable" opinion on the results of the assessments conducted, the implementation of specific improvement actions to further refine and perfect certain processes. At present, the final decisions of IVASS have not yet been disclosed.

Ongoing disputes with investors

Writs of summons by shareholders of La Fondiaria Assicurazioni (takeover bid legal cases)

From 2003 onwards, a number of La Fondiaria Assicurazioni ("Fondiaria") shareholders initiated a series of legal proceedings claiming, albeit on different legal grounds and justifications, compensation for damages allegedly suffered due to failure to launch the takeover bid on Fondiaria shares by SAI Società Assicuratrice Industriale in 2002. On the whole, 16 proceedings were brought against the Company; 14 of these were settled at various degrees and stages of the proceeding, while one was extinguished when the first instance court's decision handed down in favour of the Company became definitive, as the opposing party failed to appeal it.

At 31 December 2023, only one case was still pending before the Court of Cassation, following the decision issued by the Milan Court of Appeal after resumption by the plaintiff. An appropriate provision has been allocated to cover this pending dispute.

Other ongoing proceedings

UnipolSai Assicurazioni SpA has for some time been a party in legal proceedings referring to events occurring during the previous management of Fondiaria-SAI and Milano Assicurazioni. As described in greater detail in the financial statements of previous years, the criminal proceedings were all settled with acquittal or dismissal. Two civil proceedings also ended with final judgments for the acquittal of UnipolSai with respect to all compensation claims.

At 31 December 2022, five civil proceedings were still pending, lodged by several investors which, in brief, claimed that they had purchased and subscribed Fondiaria-SAI shares as they were prompted by the information in the prospectuses published by Fondiaria-SAI on 24 June 2011 and 12 July 2012 in relation to the increases in share capital under option resolved by the company on 14 May 2011, 22 June 2011 and 19 March 2012 respectively, and in the financial statements of Fondiaria-SAI relating to the years 2007-2012. UnipolSai (formerly Fondiaria-SAI) appeared in all civil proceedings and disputed the plaintiffs' claims.

Specifically, on 18 May 2017 the Court of Milan partially upheld the compensation claims of one shareholder. The Company appealed against the sentence before the Milan Court of Appeal, which only partially accepted the appeal. The Company therefore appealed against the sentence before the Court of Cassation, which has not yet scheduled the hearing for the discussion of the case.

The Court of Rome, with a sentence published on 12 May 2020, vice versa fully rejected the compensation claims submitted by another investor with respect to the share capital increases noted above. The sentence was challenged before the Court of Appeal of Rome which, with a judgment dated 2 May 2022, rejected the investor's appeal in full, confirming the first instance judgment. The shareholder first served the Company with a summons for revocation of the judgment of the Rome Court of Appeal (hearing scheduled for 25 April 2024 for admission of the facts) and subsequently challenged the judgment before the Court of Cassation, for which a discussion hearing is still pending.

In another case pending on the same issues, the Court of Milan accepted the compensation claims of another investor, with a judgment dated 20 March 2019. The judgment, following an appeal by the Company, was fully reversed by the Court of Appeal of Milan with a judgment dated 22 October 2020. The opposing party has appealed to the Court of Cassation, which has not yet scheduled a hearing.

On 15 February 2021, the Court of Milan partially upheld the compensation claims of other shareholders. After being appealed by the Company, the judgment was overruled in full by the Milan Court of Appeal with a judgment dated 14 April 2023.

The appeal judgment has been challenged by the opposing parties before the Court of Cassation, which has not yet scheduled a hearing.

Two other judgments, which relate to the same issues, are still pending before the Court of Milan, which has set a hearing for closing arguments for 21 May 2024.

Provisions deemed suitable were made in relation to the disputes with investors described above.

Relations with the Antitrust Authority

On 26 November 2020, the Antitrust Authority notified UnipolSai Assicurazioni of the initiation of preliminary proceedings concerning the settlement of MV TPL claims, characterised by an alleged hindrance of the right of consumers to access the relevant deeds and the failure to specify the criteria for the quantification of damages in the phase of formulating the compensation offer. On 16 April 2021, the Antitrust Authority then notified the objective extension of these proceedings, claiming failure to comply with the terms of Art. 148 of the Private Insurance Code for the settlement/challenge of MV TPL claims.

UnipolSai deems these charges to be completely unfounded and, to protect its rights, has appointed its lawyers to represent it in the proceedings, which closed with a decision received by UnipolSai on 8 August 2022, whereby the Antitrust Authority imposed a penalty of \in 5m. Since UnipolSai does not deem the conclusions of the Authority to be acceptable in any way, it appealed against this decision before the Lazio Regional Administrative Court (TAR).

The case was suspended by order dated 13 September 2023 of the Lazio Regional Administrative Court, pending a ruling by the European Court of Justice, as part of another case, on a preliminary issue relevant to the Lazio Regional Administrative Court decision concerning the Antitrust Authority's failure to comply with the terms for launch of the investigation.

Deposits received from reinsurers (item F)

The item comprised the deposits set up as guarantee at the Company in connection with the risks ceded and retroceded, which rose from $\leq 125,337k$ (the figure at 31/12/2022) to $\leq 129,365k$ at the end of 2023, marking a $\leq 4,028k$ increase (+3.2%).

What has been explained for the receivables (section 2, point 2.4, item C.IV) applies to the relevant duration.

Section 13 - Payables and other liabilities (item G)

The balance of this item at 31 December 2023 was $\in 1,463,473k$, which decreased by $\in 168,459k$ compared to 31 December 2022 (-10.3%). The breakdown is summarised in the following table:

Amount	ts in €k			
ltems		2023	2022	Change on 2022
G.I	Payables arising from direct insurance business	77,828	62,836	14,992
G.II	Payables arising from reinsurance	73,067	68,975	4,091
G.VI	Sundry loans and other financial payables	2,290	5,632	(3,342)
G.VII	Post-employment benefits	26,608	39,737	(13,130)
G.VIII	Other payables	394,686	613,678	(218,993)
G.IX	Other liabilities	888,995	841,072	47,923
Total		1,463,473	1,631,931	(168,459)
				(10.3)%

Payables arising from direct insurance business (item G.I) included payables to companies for $\leq 12,084$ k, to agents for $\leq 34,976$ k and to policyholders for advance premiums for $\leq 30,656$ k.

Payables arising from reinsurance business (item G.II) referred to reinsurance companies for $\in 69,580$ k and to reinsurance intermediaries for $\in 3,486$ k.

Item G.VI "sundry loans and other financial payables", which amounted to $\leq 2,290$ k at 31 December 2023, referred entirely to financial payables. In particular, the item comprises $\leq 2,047$ k relating to a cross currency swap and ≤ 243 k for the premium collected on a swaption.

The changes that took place in the period regarding post-employment benefits (item G.VII), which amounted to $\leq 26,608$ k, are detailed in Annex 15.

The uses regarding this fund were mainly represented by settlements made totalling €50,395k.

Of the other payables (item G.VIII), which amounted to \in 394,686k, down by \in 218,993k compared to the previous year's figure, note:

- item G.VIII.1 "Payables for policyholders' tax due", which at 31 December 2023 presented a balance of €149,590k and consisted of the amounts due for insurance tax (€121,536k) and the payable to the National Health Service (€28,054k);
- item G.VIII.2 "sundry tax payables", which at 31 December 2023 presented a balance of €32,181k and consisted primarily of personnel tax payables equal to €15,303k and payables for other withholding taxes, totalling €9,734k;

3 Notes to the Financial Statements

- item G.VIII.3 "other social security charges payable" had a balance of €31,938k and comprised mainly the
 national insurance fund for agents payables that amounted to €12,396k and payables to INPS amounting to
 €18,613k;
- item G.VIII.4, "sundry payables", whose breakdown and major changes follow:

Amounts in €k	2023	2022	Change on 2022
Trade payables	54,094	48,723	5,371
Claims management	19,878	13,852	6,026
Group companies	55,878	6,328	49,550
Financial intermediaries	23,570	301,820	(278,250)
Guarantee deposits and advances paid	8,087	6,668	1,419
Other	19,469	19,165	304
Total	180,976	396,556	(215,581)
			(54.4)%

These are mainly short-term payables; the changes that took place during the year pertain to normal development of the Company's business. In particular, the increase in payables to Group companies, amounting to \leq 49,550k, was basically because of the \leq 50,230k due to the consolidating company Unipol Gruppo for the balance of IRES for the period, not present in the previous year.

Payables to financial intermediaries referred to payments received as cash collateral to secure derivative transactions, and it is basically this item that led to reduction in overall exposure.

Item G.IX, "other liabilities", amounted to €888,995k at 31 December 2023 (€47,923k compared to 31/12/2022).

The breakdown and change compared with the previous year are summarised in the following table:

Amounts in €k	2023	2022	Change on 2022
Commissions for premiums under collection	121,146	88,687	32,459
Financial liabilities	111,371	101,959	9,413
Provisions for personnel costs	184,796	183,552	1,245
Incentives and contributions to the agency network	179,520	210,005	(30,485)
Invoices receivable	143,038	148,355	(5,317)
Non-Life/Life connection account	7,060	10,546	(3,486)
Technical reinsurance entries	32,245	1,384	30,860
Liabilities pertaining to the technical accounts	77,446	58,011	19,435
Sundry liabilities	32,373	38,574	(6,200)
Total	888,995	841,072	47,923
			5.7%

Financial liabilities for €111,371k are broken down as follows:

- contra-item of asset swaps for €64,789k;
- contra-item of forward currencies for €3,304k;
- net variation margins collected amounting to €43,278k.

Section 14 - Accruals and deferrals

Item H "Accruals and deferrals" showed a total balance at 31 December 2023 of \leq 49,439k with a decrease of \leq 875k compared to the previous year (-1.7%). The breakdown of the item follows:

Amounts in €k	2023	2022	Change on 2022
Financial derivatives	3,363	3,780	(417)
Interest on Life policy loans	77	85	(8)
Rents/sub-rentals	31	15	16
Interest on subordinated loans	45,204	46,146	(942)
Other accruals and deferrals	764	288	476
Total	49,439	50,315	(875)
			(1.7)%

The breakdown between accruals and deferrals is shown in the following table:

Amounts in €k	Accruals	Deferrals	Total
H.1 Interest	48,644		48,644
H.2 Rental income		31	31
H.3 Other accruals and deferrals		764	764
Total	48,644	795	49,439

No long-term accruals and deferrals are reported.

Section 15 - Assets and liabilities relating to Group companies and other investees

The details of the assets and liabilities relating to Group companies and other investees are provided in Annex 16. Please refer to the Management Report as well.

Section 16 - Receivables and payables

The balances of the receivables and payables recorded under items C and E of the assets and item G of the liabilities are shown in the following table, with those due after the next year and those due after five years separated for each category.

With regard to item F of the liabilities (Deposits received from reinsurers) and referring to what is stated in the relevant paragraph, the payables recorded therein are considered all due within the following year.

3 Notes to the Financial Statements

Amounts in €k	Balance at 31/12/2023	Amount due beyond 31/12/2024	Amount due beyond 31/12/2028
Loans			
Loans to subsidiaries	836,813	833,099	33,099
Loans to associates	6,015	6,015	-
Loans on policies	10,361	8,063	4,102
Other loans	11,112	10,125	2,175
Total	864,301	857,303	39,377
Receivables			
Receivables from policyholders	645,072	-	-
Insurance intermediaries	959,785	401,070	241,907
Insurance company current accounts	18,495	-	-
Policyholders and third parties for amounts to be recovered	165,453	-	-
Companies and insurance and reinsurance intermediaries	212,014	-	-
Other receivables	3,370,506	1,764,966	52,391
Total	5,371,324	2,166,037	294,298
Deposits received from reinsurers	129,365	-	-
Payables			
Payables arising from direct insurance business	77,828	-	-
Payables arising from reinsurance	73,067	-	-
Sundry loans and other financial payables	2,290	-	-
Other payables	394,686	6,145	4,003
Total	547,870	6,145	4,003

Section 16 bis - Individual pension schemes

At 31 December 2023, UnipolSai Assicurazioni had an individual pension scheme in place, as set forth in Art. 13, paragraph 1 of Italian Legislative Decree 252/05, called "UnipolSai Previdenza Futura", of the multisegment type with performance connected, in the accumulation phase, with the segregated fund Previattiva UnipolSai and/or with the PreviGlobale internal fund prices.

The resources relating to the individual pension schemes form an independent and separate equity within the Company.

Section 17 - Guarantees, commitments, potential liabilities and other memorandum accounts

The total balance at 31 December 2023, which amounted to $\leq 54,980,417k$ (+ $\leq 1,988,050k$ compared to $\frac{31}{12}/2022$), was mostly made up of securities deposited with third parties ($\leq 46,359,620k$) and of the commitments account ($\leq 6,436,905k$).

Amounts in €k	2023	2022	Change on 2022
Guarantees given: Sureties	1,110,388	61,081	1,049,307
Guarantees given: Other guarantees	281	581	(300)
Guarantees given: Collateral	249,827	158,066	91,762
Guarantees received: Sureties	84,666	81,914	2,752
Guarantees received: Collateral	33,334	33,850	(516)
Guarantees given by third parties in the interest of the company	109,842	115,367	(5,525)
Commitments	6,346,905	6,544,502	(197,597)
Third party assets	17,347	15,434	1,913
Assets attributable to pension funds managed in the name and on behalf of third parties	647,206	579,113	68,093
Securities deposited with third parties	46,359,620	45,392,173	967,447
Other memorandum accounts	21,001	10,286	10,715
Total	54,980,417	52,992,367	1,988,050

Amongst guarantees given, the increase mainly referred to the guarantee issued pro rata by UnipolSai and the other Cronos Vita shareholders in favour of the banks that granted credit lines to Cronos to cover part of its surrender requests. The amount of guarantees given by UnipolSai to this end at 31 December 2023 was \leq 1,091,121k, against credit lines granted to Cronos Vita for a total of \leq 4,052m, of which \leq 204,068k disbursed. For further information, reference should be made to the Management Report. This item also included \leq 10,030k for surety policies in favour of municipal Authorities in relation to the Via Larga complex in Bologna and \leq 6,137k relating to tax entries pertaining to the group.

The collateral given item comprised mainly securities set as collateral on transactions in derivatives (\in 145,427k) and letters of credit regarding inwards reinsurance items for \in 2,008k. This item also included \in 101,922k representing a pledge on securities provided as collateral by UnipolSai in favour of the Italian Revenue Agency for the 2022 and 2021 VAT refunds requested by the Unipol VAT Group. The guarantee has a duration of three years from the date of refund of the credit to the Unipol VAT Group and may be challenged should irregularities be identified following assessments by the Italian Revenue Agency.

With regard to the sureties received, the following were the main ones:

- ✓ guarantee deposits on leases through sureties amounting to €2,299k;
- ✓ guarantee of €18,172k, issued by the company Mutuelle du Mans with reference to the adequacy of the technical provisions of the companies MMI Danni and MMI Assicurazioni purchased in 2005 by Navale Assicurazioni merged into Unipol Assicurazioni in 2010;
- ✓ guarantees given by the agents individually through insurance or banking sureties for €2,449k. The amount also includes the guarantees given by preceding agents established to benefit, earlier than indicated by the National Agreement, from the liquidation relating to the accrued portfolio indemnities;
- ✓ guarantees given by the agents in collective form through the agent suretyship fund or through surety policies in compliance with the provisions of the National Agents Agreement for €13,629k.
- ✓ sureties against insurance contracts issued for €44,450k.

The item guarantees given by third parties in the interest of the company mainly included \in 7,076k in sureties obtained for participation in tenders and \in 55,486k for a surety in favour of CONSAP for participation in the clearing and guarantee system.

The detail of the commitments is shown in the following table:

Amounts in €k

			Change on
Commitments	2023	2022	2022
Financial derivatives	4,972,734	5,262,103	(289,369)
Capital subscribed	1,095,125	1,111,038	(15,913)
Taxes to be paid on Life technical provisions	27,117	67,710	(40,592)
Other commitments	251,928	103,652	148,277
Total	6,346,905	6,544,502	(197,597)

The commitments recorded for transactions on derivatives at year end amounted to a total of \leq 4,972,734k and refer to Class C investments for \leq 4,964,120k and D investments for \leq 8,614k. The values are detailed in Annex 18.

Commitments for capital subscribed refer to the capital still to be paid on the closed funds, of which €11,165k relating to class D.

The taxes to be paid on Life technical provisions refer to the commitment of paying the substitute tax due for the year 2023 on the mathematical provisions, pursuant to Decree Law 209/2002, to be paid in 2024.

Other commitments consisted of commitments to the following subsidiaries to meet their specific needs:

- Meridiano Secondo for €26,630k (€41,630k at 31/12/2022);
- Nuove Iniziative Toscane for €1,900k (€3,000k at the end of the previous year);
- UnipolTech for €30,000k (commitment undertaken in 2023);
- UnipolRental for €100,000k (residual commitment on the loan for a maximum €450,000k, already disbursed in 2023 for €350,000k).

This item also included the commitments set forth in the contract in relation to the acquisitions of Tantosvago for \notin 7,622k and DaVinci Healthcare for \notin 12,907k (\notin 30,093k at 31/12/2022) and the merger of Sifà into UnipolRental for \notin 68,076k, the latter being a commitment made in the course of 2023. The item also included \notin 3,119k as the residual share of the guarantees still to be issued in favour of the lending banks of Cronos Vita.

Third party assets comprise mainly office equipment as well as ≤ 25 k corresponding to the value of the securities obtained as collateral for the reinsurance business.

Assets attributable to pension funds managed in name and on behalf of third parties refer to the following Pension Funds:

Amounts in €k	
Fund	2023
Arco Senza Garanzia	162,702
Solidarieta' Veneto	214,779
Fondo Pensione Agrifondo	19,531
F.Do Previdenza Cooperativa Linea Bilanciata	243,470
F.Do Pens. Banco Di Sardegna Linea Bilanciato	4,568
Total	647,206

The breakdown by type follows:

Amounts in €k	-
Types	2023
Bonds	431,155
Equities	201,069
Liquidity	11,286
Other net assets	3,696
Total	647,206

Details of the guarantees given and received, and of the commitments are provided in Annex 17.

Distinction by depositary entity category of the securities deposited with third parties is shown in the following table. The balance at 31 December 2023 was €46,359,620k.

Amounts in €k			
Depositary entity	2023	2022	Change on 2022
Group companies	4,198,217	4,943,275	(745,057)
Banks	40,615,846	38,735,067	1,880,779
Issuers	1,542,657	1,713,235	(170,578)
Others	2,899	596	2,303
Total	46,359,620	45,392,173	965,144

€2,899k in the table refers to the value of securities at third parties under guarantee for the inwards reinsurance business.

Other memorandum accounts, whose balance at 31 December 2023 amounted to €21,001k, consisted mainly of deposits for books on claims paid.

At 31 December 2023 there were no potential liabilities to report pursuant to Art. 2427 of the Civil Code.

Information on financial derivatives

In compliance with the instructions issued by IVASS (Regulation no. 24 of 6 June 2016) and consistent with the guidelines established by the Company's Board of Directors, the use of derivatives during the year was aimed solely at hedging the risk of security position and the exchange rate or portfolio management optimisation risk, ruling out merely speculative aims.

These aims were achieved through the specific derivatives listed in the Board of Directors resolution and involved securities held in portfolio at the time of conclusion of the related contract and for its entire duration.

All the transactions were initiated with banking counterparties or similar or proven reliability.

For the determination of the fair value of OTC type derivatives, UnipolSai uses valuation methods (Mark to Model) in line with the methods commonly used by the market and based on data directly available on the market.

For derivatives on which a CSA (Credit Support Annex) collateralisation agreement is provided between the company and the authorised market counterparties, provision is made for use of the EONIA discount curve (Euro OverNight Index Average) or the ESTR (Euro Short Term Rate) curve. As regards uncollateralised derivatives, CVA (Credit Valuation Adjustment) and DVA (Debit Valuation Adjustment) adjustments are made. It should be noted that, at 31 December 2023, all derivative positions represented collateralised contracts for which CSA agreements are in place with the counterparties involved in the trading.

The objective of the models used to calculate the fair value is to obtain a value for the financial instrument consistent with the assumptions that market participants would use to quote a price, assumptions that also concern the risk inherent in a particular valuation technique and/or in the inputs used.

For the proper Mark to Model valuation of each category of instrument, adequate and consistent pricing models must be defined beforehand as well as the market parameters.

The list of the main models used for Mark to Model pricing of OTC derivatives is provided below:

- Securities and interest rate derivatives:
 - Discounted cash flows;
 - Black;
 - Black-Derman-Toy;
 - Hull & White 1, 2 factors;
 - Libor Market Model;
 - Longstaff & Schwartz.
- Securities and inflation derivatives:
 - Discounted cash flows;
 - Jarrow-Yildirim.
- Securities and share, index and exchange rate derivatives:
 - Discounted cash flows;
 - Black-Scholes.
- Securities and credit derivatives
 - Discounted cash flows;
 - Hazard rate models.

The main observable market parameters used to perform Mark to Model valuations are as follows:

- interest rate curves for reference currency;

- interest rate volatility surface for reference currency;
- CDS spread or Asset Swap spread curves of the issuer;
- inflation curves for reference currency;
- reference exchange rates;
- exchange rate volatility surface;
- share or index volatility surface;
- share reference prices;
- reference inflation curves.

The main non-observable market parameters used to perform Mark to Model valuations are as follows:

- correlation matrices between risk factors;
- historical volatility;

- credit risk parameters such as the recovery rate if not available in the CDS quotation.

The derivatives for which there may be no consistent and validated valuation models available for the purposes of measuring fair value, are valued on the basis of the prices provided by the counterparty. It should be noted that, at 31 December 2023, all derivative positions represent contracts for which the measurement is of the internal Mark to Model type and the market parameters used for the measurement are exclusively of the observable type. For derivatives covered by the Clearing House guarantee, the value calculated by the Clearing House is used.

In the termsheets of the derivatives in the portfolio of the company at 31 December 2023 there are no specific significant terms and conditions that may influence the amounts, the maturities and the certainty of the future flows differently from the contractual provisions.

The open positions in derivatives at 31 December 2023, set up with 17 counterparties and with a portion of the reference capital up to a maximum of €250,000k, are shown in the following table:

Amounts in €k							
	Hedg	ging	Effective m	anagement	То	tal	
Transaction description	No.	Fair value	No.	Fair value	No.	Fair value	Overall exposure
Forward purchases of currency	1	(22)			1	(22)	11,507
Forward sales of currency	48	15,798			48	15,798	896,621
Purchase of call options			5	41,246	5	41,246	379,905
Purchase of put options	2	66			2	66	401,500
Purchase of Swaptions			1	1,284	1	1,284	100,000
Sale of Swaptions			1	(194)	1	(194)	100,000
Total contracts with _equity swaps	51	15,842	7	42,336	58	58,178	1,889,533
Purchase of Interest Rate Swap	28	(7,339)	2		30	(7,339)	2,598,200
Purchase of Asset Swap	6	(76,923)			6	(76,923)	451,500
Purchase of Cross Currency Swap	1	(2,047)			1	(2,047)	24,887
Total contracts without equity swaps	35	(86,309)	2		37	(86,309)	3,074,587
Grand total	86	(70,467)	9	42,336	95	(28,131)	4,964,120

The forward purchases and sales of currency made in the year refer to the following currencies: Euro, US dollar, British pound, Swiss franc, Japanese yen, Danish krone, Norwegian krone, Swedish krone and Polish zloty.

Income Statement

The results achieved in 2023 are summarised in the attached reclassification statement of the income statement, the most salient aspects of which are recalled below:

Amounts in €k	2023	2022	Change on 2022
Technical balance: Life	205,307	(126,820)	332,127
Non-life	428,015	433,878	(5,864)
Total	633,321	307,058	326,263
Income from investments, other gains and losses	165,970	(96,988)	262,958
Profit (loss) from ordinary operations	799,291	210,070	589,221
Extraordinary components	5,826	(64,067)	69,893
Pre-tax profit (loss)	805,117	146,003	659,114
Net profit (loss)	624,484	144.731	479.753

Section 18 - Information on Non-Life business technical account (I)

The gross premiums at 31 December 2023 amounted to €7,439,667k, increasing by €239,754k (+3.3%) compared to 31 December 2022.

Net of reinsurance, the premiums earned amounted to \notin 7,088,277k (\notin 6,812,232k at 31/12/2022). The premiums are broken down by business segment in the Management Report.

The summarised information on Non-Life business technical account - Italian business and foreign business - is reported in Annex 19.

Other technical income, net of reinsurance (item I.3), amounted to $\notin 17,002k$ at 31 December 2023 ($\notin 15,866k$ at 31/12/2022) and included $\notin 1,154k$ relating to the Land Vehicle TPL class, consisting of expense recoveries for the management of claims on behalf of companies, $\notin 680k$ for commission recoveries and $\notin 8,080k$ for the reversal of commissions on premiums of previous years cancelled. Reinsurance items included $\notin 1,789k$ as reinstated premiums envisaged contractually by reinsurance treaties and estimated on the basis of the claims provisions at year end.

The charge of the claims for the Non-Life business (item I.4) amounted to \notin 4,947,551k, (\notin 4,316,108k at 31/12/2022) and included, in addition to the change in the claims provision, the amounts paid in the year for direct and indirect business as compensation and settlement expenses, net of the relevant recoveries and the reinsurers' shares, as established by Art. 48 of Italian Legislative Decree 173 of 26 May 1997. The provision on the claims of previous generations amounted to \notin 6,510,886k at the end of the period.

The changes, referred to Italian direct business, are summarised in the table below:

Amounts in €k	2023
Opening claims provision	9,623,861
Payments in the year for prior year claims	2,443,550
Closing claims provision	6,510,886
Breakdown of claims provision	669,426
% impact on opening provision	6.96%

When considering the amounts to be recovered and the recoveries made, the positive run-off was as follows:

Amounts in €k	2023
Amounts to be collected at the end of the previous year	132,659
Amounts collected in the year	136,619
Amounts to be collected at the end of the year	129,684
Changes in the amounts to be collected	133,643
Total effect	803,069

The breakdown of the provision for claims of previous years was positive on nearly all classes. The savings achieved on claims closed compared to the initial provision were high and, in particular for the Third Party Liability classes (MV TPL and General TPL), they were mostly used to revalue the cases still in the provisions.

As shown in the table, the positive overall result of the run-off of claims provisions also benefited from a significant positive differential relating to the recoveries (ϵ 133,643k).

The amount of the reversals and profit sharing (item I.6) recognised to the policyholders or other beneficiaries had a net balance of $\in 2,910k$ ($\notin 2,185k$ at 31/12/2022) and referred almost entirely to technical profit sharing.

Operating expenses amounted to \notin 2,082,116k, already net of the commissions received from reinsurers (\notin 80,896k), and included acquisition and collection expenses for \notin 1,744,778k (down by 1.7% compared to the 2022 figure) and other administrative expenses for \notin 417,782k (+4.2% compared to the 2022 figure). For further details, please refer to the dedicated section of the Management Report.

The balance of item 1.7.f "commissions and profit sharing from reinsurers", equal to $\in 80,896k$ (-2.4% compared to the 2022 figure), referred to commissions for $\in 80,575k$ and to profit sharing for $\in 321k$.

Other technical charges, net of reinsurance (item I.8), which at 31 December 2023 amounted to $\leq 145,674k$ ($\leq 99,422k$ the aggregate figure 2022), of which:

- €111,986k relating to direct business,
- €1,262k relating to indirect business and,
- €32,426k relating to premiums ceded.

In direct business, the most important items regard cancellations of premiums of previous years for \leq 47,605k, "black box" costs for \leq 45,094k and the management rights of the CARD room for \leq 13,521k. Premiums ceded mostly included the estimate of reinstated premiums envisaged contractually by reinsurance treaties and estimated as \leq 32,267k on the basis of the claims provisions at 31 December 2023.

Item I.9 "change in equalisation provisions", which was negative for -€45,764k, is due to the lower provisions in the year compared to the previous year. It should be noted that the significant negative change was attributable to the fire class, for which the reserve allocated in previous years was used, against significant claims from catastrophic events that occurred in 2023.

The detail of these provisions, by class, is reported in section no. 10 (Technical provisions). The change in indirect business equalled €24k of costs.

Transfer of shares of the profit from investments from the non-technical account and indication of the base applied for the calculation - Item I.2

The profit from investments assumed to determine the share to be transferred to the Non-Life business technical account derives from the sum of the amounts, posted in the non-technical account, of the gains on investments and the relevant asset and financial charges.

The share to be assigned to the technical account, pursuant to ISVAP Regulation no. 22 of 4 April 2008 as amended, is obtained by applying to the aforementioned gains on investments the ratio between the semisum of the technical provisions net of the reinsurance at the end of the current year and at the end of the previous one and the same semisum increased by the value of the semisum of the shareholders' equity also resulting at the end of the current year and at the end of the previous one.

The breakdown in the individual portfolios and classes of the share of the profit assigned to the technical account was also made on the basis of the provisions of the aforementioned ISVAP Regulation.

At 31 December 2023 profits from investments were transferred from the non-technical account to the technical account for €455,511k (€120,602k the 2022 figure).

Section 19 - Information on Life business technical account (II)

The gross premiums at year end amounted to \notin 3,811,025k (increasing by 12.3% compared to the 2022 figure); the premiums regarding indirect business equalled \notin 158k.

Summarised information on premiums and the reinsurance balance is contained in Annex 20.

The details of the gains on investments (item II.2), which at 31 December 2023 amounted to $\leq 1,170,986k$ ($\leq 1,245,927k$ the figure at 31/12/2022) are shown in Annex 21.

Detailed in Annex 22 are the unrealised gains relating to investments benefiting policyholders that bear the risk and investments arising from pension fund management (item II.3), which at 31 December 2023 amounted to \notin 515,516k (%181,270k the 2022 figure).

The other technical income, net of reinsurance (item II.4), amounted to $\leq 53,676k$ ($\leq 46,150k$ the 2022 figure) and included $\leq 51,965k$ of commissions for investments relating to benefits linked to investment funds and market indices and investments arising from pension fund management.

As regards charges regarding servicing, the gross sums paid (item II.5 a) aa)) amounted to \leq 3,177,901k (up by 21.3% compared to 31/12/2022 which had recorded \leq 2,619,753k) and included:

Amounts in €k	2023	2022	Change on 2022
Capital and annuities accrued	422,490	447,308	(24,818)
Surrenders and advances	2,535,032	1,940,404	594,627
Claims	215,478	226,643	(11,165)
Settlement expenses	5,003	4,848	155
Indirect business	(102)	549	(651)
Total	3,177,901	2,619,753	558,148

The change in the provision for amounts payable, net of the reinsurers' share, equalled $\in 8,542k$ (- $\in 20,045k$ the 2022 figure). The increase in absolute value was essentially due to surrenders; in this regard, see the management report.

The change in technical provisions, net of reinsurance (item II.6), amounted to €1,472,141k (€721,538k the 2022 figure).

Item II.7 "reversals and profit sharing, net of reinsurance" amounted to \in 333k at 31 December 2023 (\notin 732k the 2022 figure) and consisted entirely of reversals.

Operating expenses (item II.8) amounted to $\leq 159,225k$ (+1.0% compared to the 2022 figure), already net of the commissions received from reinsurers ($\leq 498k$), and included acquisition and collection expenses for $\leq 97,599k$ (1.1% compared to the 2022 figure) and other administrative expenses for $\leq 67,863k$ (+2.2% compared to the 2022 figure, with a 1.8% impact on premiums).

The item II.8.f "commissions and profit sharing from reinsurers", which at 31 December 2023 equalled \leq 498k (55.9% compared to the 2022 figure), referred entirely to commissions.

The detail of asset and financial charges (item II.9), which at 31 December 2023 amounted to \leq 249,125k, versus \leq 777,430k in 2022, is shown in Annex 23.

These charges included write-downs regarding bonds, shares and fund units for €64,782k, whereas there were no write-downs relating to financial instruments.

Detailed in Annex 24 are the asset and financial charges and the unrealised losses relating to investments benefiting policyholders that bear the risk and investments arising from pension fund management (item II.10), equal to $\leq 120,333$ k ($\leq 677,248$ k the 2022 figure).

Other technical charges, net of reinsurance (item II.11), equal to €59,021k (+7.3% compared to the 2022 figure), mainly comprised:

- management fees for €44,988k;
- cancelled premiums of previous years for €10,296k;
- commissions on investments related to Unit-Linked Policies and pension funds for €1,484k.

Transfer of shares of the profit from investments to the non-technical account and indication of the base applied for the calculation - Item II.12

The profit from investments assumed to determine the share to be transferred to the non-technical account derives from the sum of the amounts, posted in the technical account, the gains on investments and the relevant asset and financial charges. Excluded for the purposes above are unrealised gains as well as unrealised asset and financial charges relating to investments benefiting policyholders that bear the risk and investments arising from pension fund management, which remain as entirely attributed to the technical account.

The share to be assigned to the non-technical account, pursuant to ISVAP Regulation no. 22 of 4 April 2008, as amended, is obtained by applying to the aforementioned profit from investments the ratio resulting between:

- the semisum of the shareholders' equity resulting at the end of the current year and at the end of the previous one;
- this amount, increased by the semisum of the technical provisions (net of reinsurance) also resulting at the end of the year and at the end of the previous one.

However, if the profit from investments that remains assigned to the Life business technical account is lower than the amount of the profits from investments contractually recognised to the policyholders in the year, the portion to transfer to the non-technical account must be adequately reduced by an amount equal to this lower value, until it is entirely cancelled.

The breakdown of the individual portfolios and classes of the portion of the profit from investments regarding the technical account was based on their actual origin until reaching the portion of the income equal to the profits from investments contractually recognised to the policyholders; the propositional method envisaged by the aforementioned ISVAP Regulation was applied to the remaining difference.

Based on the results of the calculation made according to these criteria, profits from investments of \notin 94,094k were transferred from the Life technical account to the non-technical account, while no profits from investments were transferred in the previous year.

Section 20 - Development of the technical items for the class

20.1 Non-Life insurance

The summary of technical accounts by individual class (Italian portfolio) is shown in Annex 25. The accounting entries pertaining to the technical accounts are posted in the accounts mainly broken down by class. The accounting entries that are common to more classes pertain to the overheads. To attribute the overheads to the individual classes, direct attributions were partly made. Differentiated allocation parameters were also partly applied, based on the nature of the expense to break down. The main parameters used were determined on the basis of the premiums, the number of policies and the compensations paid.

On this point reference is made to section A - Measurement criteria.

The summary of the technical account summarising all Non-Life classes (Italian portfolio) is shown in Annex 26.

20.2 Life insurance

The summary of technical accounts by individual class (Italian portfolio) is shown in Annex 27. The accounting entries pertaining to the technical accounts are posted in the accounts mostly broken down by class. The accounting entries that are common to more classes pertain to the overheads and income from investments. As regards the latter, net of any portion transferred to the non-technical account, this was allocated to the classes proportionally to the technical provisions according to the already mentioned ISVAP Regulation no. 22 of 4 April 2008 as amended or integrated.

Overheads were assigned to the individual classes through various parameters, such as payments, parties insured and commissions paid.

On this point reference is made to section A - Measurement criteria.

The summary of the technical account summarising all Life classes (Italian portfolio) is shown in Annex 28.

20.3 Non-Life and Life insurance

The summary of the technical accounts summarising all Non-Life and Life classes regarding foreign business constitutes Annex 29.

Section 21 - Information on the non-technical account (III)

The gains on Non-Life business investments (item III.3) amounted to €991,757k (+11.7% compared to the 2022 figure) as detailed in Annex 21.

The Non-Life business asset and financial charges (item III.5) amounted to \in 355,212k (\notin 717,106k at 31/12/2022) and are detailed in Annex 23.

Investment management expenses and interest expense (item C.III.5.a), with a balance of €116,223k (€92,749k the 2022 figure), included:

- administrative expenses attributed to the management of investments for €36,484k;
- financial charges linked to derivative financial instruments for €49,245k;
- taxes on investments for €10,556k, €6,278k of which for IMU, €1,552k for other indirect taxes and duties relating to property investments and €2,726k for other taxes on financial investments;
- issue/trading spreads for €9,752k;

Amounts in €k

- expenses on securities dossier for €6,985k;
- interest on deposits received from reinsurers for €2,210k.

Value adjustments to investments (item III.5.b) amounted to $\leq 161,897k$ (-63.0% compared to the 2022 figure) and consisted of alignments of shares, interests and fund units for $\leq 104,507k$, of bonds for $\leq 12,725k$ and on other financial investments for $\leq 8,903k$.

This item also included the write-downs of properties totalling €35,763k, entirely referring to portions of depreciation. In fact, during the current year there were no write-downs due to value adjustments.

The item III.7 "other income" equalled €240,029k at 31 December 2023, versus €168,830k (2022 figure), with a 42.2% increase, broken down as follows:

Total	240,029	168,830	71,199
Recovery of expenses for management of Roadway Accident Victims Fund (FVS)	7,897	7,944	(47)
Other income	10,342	9,046	1,296
Commission on placement of bank products	3,984	4,245	(262)
Withdrawals from provisions	24,132	35,897	(11,765)
Positive exchange rate differences		17,010	(17,010)
Recovery of expenses	71,836	59,349	12,487
Interest income	121,838	35,338	86,500
Other income	2023	2022	Change on 2022

Interest income included $\leq 28,715$ k as interest on deposits ($\leq 3,079$ k at 31/12/2022) and $\leq 93,123$ k as interest on other receivables. The latter item increased by $\leq 60,683$ k, mainly due to the increase in loans granted to Group companies and the volume of Superbonus receivables.

Income from recovered administrative expenses was €41,573k, for the provision of intercompany services and €27,914k for recoveries of expenses for seconded personnel.

Withdrawals from provisions, of which \in 11,965k from the provision for risks and charges, \in 8,848k referred to liabilities set aside in previous years and occurred in the current year and \in 2,479k to surpluses, and \in 12,166k to bad debt provisions.

The item III.8 "other charges" equalled €349,188k at 31 December 2023 (€315,697k the 2022 figure), broken down as follows:

Amounts in €k			
Other charges	2023	2022	Change on 2022
Amortisation on goodwill and other intangible assets	117,774	104,223	13,551
Impairment losses on receivables	7,852	8,917	(1,065)
Expenses for managing claims of Roadway Accident Victims Fund	7,574	7,933	(359)
Interest expense	103,173	101,421	1,752
Allocations to provisions	23,258	11,796	11,462
IVASS penalties	141	1,059	(918)
Operating expenses and product placement	9,527	8,922	605
Negative exchange rate differences	8,977		8,977
Sundry taxes	2,256	2,545	(289)
Charges on behalf of third parties	48,806	44,136	4,670
Sundry charges	19,850	24,746	(4,896)
Total	349,188	315,697	33,491

The amortisation of goodwill and other intangible assets included €78,069k of intangible assets and €39,705k of goodwill.

Interest expense referred for €96,657k to subordinated loans and for €6,516k to other payables.

Charges on behalf of third parties included costs and other administrative charges for services rendered to third parties and for seconded personnel at other companies.

Allocations to provisions referred for €6,881k to bad debt provisions (primarily referring to receivables from reinsurers) and for the remainder to provisions for risks and charges.

"Extraordinary income" (item III.10) equalled €67,253k versus €157,136k (2022 figure), broken down as follows:

Amounts in €k			
Extraordinary income	2023	2022	Change on 2022
Gains on disposals of property	1,205	459	746
Gains on trading of long-term securities	2,698	132,608	(129,909)
Gains on trading of mutual investment funds	104	760	(656)
Gains on trading of shares and investments	46,749		46,749
Gains on trading of other assets	3	88	(85)
Extraordinary gains	16,371	23,186	(6,815)
Other income	122	35	87
Total	67,253	157,136	(89,884)

This item includes gains realised on securities and other financial instruments classified under long-term investments. It should be noted that in comparison the item referring to bonds was affected by the substantial sales that took place during the previous year. On the other hand, with reference to investments, the amount referred to the sale of the subsidiary Incontra. For additional information on transactions in this segment, in any event refer to the specific sections of the Management Report and the Notes to the Financial Statements.

Extraordinary gains included, in particular, an amount of €11,786k relating to minor taxes of previous years. This amount also included the benefit in the income statement deriving from the Patent Box subsidy.

The new Patent Box subsidy regulations, introduced by Art. 6 of Decree Law no. 146 of 21 October 2021 (converted by Law no. 215 of 17/12/2021), is an optional, five-year and renewable regime that is significant for the purposes of income taxes and IRAP, which decreases taxable income. The new subsidy consists of a "super-deduction" - or an "increase" - of 110% of the expenses incurred in carrying out research and development activities aimed at maintaining, strengthening, protecting and increasing the value of software protected by copyright, industrial patents and legally protected designs.

The company UnipolSai benefitted from this subsidy for investments made in innovation, research and development on software with reference to the 2021 and 2022 tax periods.

In particular, it should be noted that this activity was completed:

- on 28 August 2023 with reference to the 2021 tax period through the submission of supplements to the 2022 Corporate Income Tax Return and the 2022 IRAP Return;
- on 26 February 2024 with reference to the 2022 tax period through the submission of supplements to the 2023 Corporate Income Tax Return and the 2023 IRAP Return.

From the analyses conducted thus far, it is believed that the prerequisites are met for the company to benefit from the subsidy for the year 2023 as well, which will be defined with the submission of the Income Tax and IRAP returns by 15 October 2024.

Extraordinary expenses (item III.11) equalled €61,426k (€221,203k the 2022 figure), broken down as follows:

Total	61,426	221,203	(159,777)
Losses on disposals of other assets	9	226	(217)
Other charges	2	193,672	(193,670)
Settlements	56	45	12
Extraordinary losses	4,980	7,479	(2,499)
Losses on trading of investments	26,620	55	26,564
Losses on trading of long-lived mutual investment funds	1,089	671	418
Losses on long-lived securities	28,538	18,895	9,643
Losses on disposals of property	132	160	(28)
Extraordinary expenses	2023	2022	Change on 2022

Losses on disposals concern the long-term investments segment.

Other extraordinary charges were affected in the comparison by the presence, in relation to the financial statements for the year ended 31 December 2022, of the amount of €193,000k set aside for the trade union agreements concerning employee pre-retirement arrangements.

Item III.14 "Income tax for the year" represented a total charge of $\leq 180,633k$ ($\leq 1,272k$ the 2022 figure), $\leq 148,967k$ of which regarding current IRES and IRAP taxes of the year, in addition to the net balance of the deferred tax assets and liabilities for $\leq 31,666k$.

The table below reports the changes occurred:

Amounts in €k

3 Notes to the Financial Statements

Amounts in €k	IRES	IRAP	Total
Current and substitute taxes	129,018	19,949	148,967
Deferred tax assets and liabilities:			
- use of deferred tax assets	153,887	18,545	172,432
- use of deferred tax liabilities	(12,605)	(9)	(12,614)
- recognition of deferred tax assets	(118,967)	(9,185)	(128,152)
- recognition of deferred tax liabilities	-	-	
Balance on deferred tax assets/liabilities	22,315	9,351	31,666
TOTAL	151,333	29,300	180,633

The statement of reconciliation between theoretical and effective IRES and IRAP tax charges is provided below, showing the changes compared to the previous year.

Amounts in €k	-	2023		2022	Change
Pre-tax profit (loss)		805,117		146,003	659,114
Theoretical IRES - (Expenses)/Income		(193,228)		(35,040)	(158,188)
Tax effect deriving from taxable income permanent changes					
Increases:		(26,467)		(33,142)	6,675
- PEX investments - write-downs	(17,433)		(21,729)		4,296
- Dividend Washing	(1,819)		(533)		(1,286)
- Interest expense	(983)		(973)		(10)
- Taxes and other non-deductible costs	(2,734)		(4,305)		1,571
- Allocations to provisions for risks			(548)		548
- Extraordinary losses	(1,316)		(1,967)		651
- Property not for own use	(1,077)		(323)		(754)
- Impairment losses on receivables	(318)		(806)		488
- Other changes	(787)		(1,958)		1,171
Decreases:		69,144		61,965	7,179
- Dividends excluded	48,618		46,785		1,833
- IRAP deduction			372		(372)
- ACE relief	3,512		4,898		(1,386)
- Extraordinary gains	3,431		4,196		(765)
- Withdrawals from provisions for risks	843		2,203		(1,360)
- Redeemed goodwill			16		(16)
- Super-amortisation/depreciation	353		898		(545)
- PEX investments - Plus	10,659				10,659
- Property not for own use			732		(732)
- Other changes	1,728		1,865		(137)
IRES pertaining to the year - (Expenses)/Income		(150,551)		(6,218)	(144,333)
- Theoretical IRAP on the technical result		(43,192)		(20,941)	(22,251)
- Personnel costs	3,303		16,703		(13,400)
- Dividends and overheads	7,960		7,333		627
- Deductible amortisation/depreciation	2,708		2,714		(6)
- Gains on transfers of property not for own use	(79)		(31)		(48)
- Other changes			(50)		50
IRAP		(29,300)		5,727	(35,027)
Substitute taxes		(782)		(782)	
Total Income Tax		(180,633)		(1,273)	(179,360)

Lastly, the statement under Art. 2427, paragraph 1, no. 14 of the Civil Code is also enclosed, which contains the temporary differences that led to the recognition of deferred tax assets and liabilities, calculated by applying to these temporary differences the nominal tax rates in force at the time when these will be brought forward as provided for by the national accounting standard no. 25.

Amounts in €k	2023 Fiscal effect (*)		2022 Fiscal effe		Change	
DEFERRED TAX ASSETS	Taxable amount	Tax effect	Taxable amount	Tax effect	Taxable amount	Tax effect
IRES						
Valuation of Equity Portfolio	65,287	15,669	104,552	25,092	(39,265)	(9,423)
Valuation of securities	14,416	3,459	10,283	2,468	4,133	991
Life business technical provisions	99,520	23,885	102,018	24,484	(2,498)	(599)
Non-Life business claims provision	529,117	126,988	399,352	95,844	129,765	31,144
Property	99,107	23,786	102,860	24,686	(3,753)	(900)
Depreciation of property and other assets	22,273	5,345	11,516	2,764	10,757	2,581
Goodwill	526,929	126,463	592,612	142,227	(65,683)	(15,764)
Provision for personnel expenses	308,018	73,924	385,830	92,599	(77,812)	(18,675)
Provision for risks and charges	429,468	103,072	428,823	102,917	645	155
Write-down of receivables from policyholders	191,049	45,852	284,751	68,340	(93,702)	(22,488)
Other	16,086	3,861	16,086	3,861		
Substitute tax for goodwill realignment		6,829		7,611		(782)
TOTAL IRES	2,301,270	559,133	2,438,683	592,893	(137,413)	(33,760)
IRAP						
Other provisions established with non-deductible allocations during the year	346,775	23,650	385,431	26,286	(38,656)	(2,636)
Property	92,390	6,301	96,143	6,557	(3,753)	(256)
Depreciation of property and other assets	5,296	361	4,950	337	346	24
Goodwill	526,929	35,936	592,613	40,416	(65,684)	(4,480)
Write-down of receivables from policyholders	59,711	4,072	89,280	6,089	(29,569)	(2,017)
Other	15,690	1,070	15,690	1,070		
TOTAL IRAP	1,046,791	71,390	1,184,107	80,755	(137,316)	(9,365)
TOTAL DEFERRED TAX ASSETS	3,348,061	630,523	3,622,790	673,648	(274,729)	(43,125)

(*) Rate: 24% IRES; 6.82% IRAP

The deferred tax liabilities accrued are detailed below:

Amounts in €k	2023 Fiscal effect (*)		2022 Fiscal effect (*)		Change	
DEFERRED TAX LIABILITIES	Taxable amount	Tax effect	Taxable amount	Tax effect	Taxable amount	Tax effect
IRES						
Property	5,150	1,236	5,308	1,274	(158)	(38)
Capital gains in instalments	19,186	4,605	71,550	17,172	(52,364)	(12,567)
TOTAL IRES	24,336	5,841	76,858	18,446	(52,522)	(12,605)
IRAP						
Property	3,220	219	3,349	228	(129)	(9)
TOTAL IRAP	3,220	219	3,349	228	(129)	(9)
TOTAL DEFERRED TAX LIABILITIES	27,556	6,060	80,207	18,674	(52,651)	(12,614)

(*) Rate: 24% IRES; 6.82% IRAP

Section 22 - Information on the income statement

Relations with group companies and other investees are detailed in Annex 30. The main items are commented on in the special Section of the Management Report.

The statement summarising the premiums written for direct business by geographical area is shown in Annex 31.

The charges regarding human resources, directors and statutory auditors are detailed in Annex 32. The number of employees at 31 December 2023, broken down by category, is as follows:

	2023	2022
Executives	165	178
Officers	1,459	1,569
Office workers	4,942	5,298
Other	1	1
Total	6,567	7,046

Considering the number of employees as FTE (Full Time Equivalent), the total equalled 6,378 resources.

Results on sales of capitalised securities

In the Non-Life business, the early disposals carried out in 2023 resulted in net capital loss of $\leq 26,390$ k, while in the Life business, the disposals carried out resulted in the recognition of net capital gains of ≤ 524 k.

Results on transactions in financial derivatives

Derivative trading led to total net charges of \notin 116,868k, which included net income of \notin 113,947k on transactions concluded in the period and net income of \notin 2,921k on transactions still in place at year end. The following table shows the details of charges and income recognised in 2023 by type of derivative and transaction.

Amounts in €k			
	Closed transactions	Ongoing transactions at year-end	Impact on Comprehensive Income Statement
Hedging derivatives			
- options on share	615		615
- swaps on rates	150,839	(4,800)	146,039
- swaps on currencies		848	848
- Other transactions	(53,782)	15,776	(38,006)
Total hedging derivatives	97,672	11,824	109,496
Other derivatives transactions			
- options on share	16,275	(8,903)	7,372
- options on index			
Total other derivatives transactions	16,275	(8,903)	7,372
Grand total	113,947	2,921	116,868

Part C: Other Information

Statement summarising the key figures of the financial statements of Unipol Gruppo at 31 December 2022 and 31 December 2021

In accordance with Art. 2497 et seq. of the Civil Code, the company Unipol Gruppo carries out management and coordination activities.

Amo	unts in ©m		
STAT	FEMENT OF FINANCIAL POSITION	31.12.2022	31.12.2021
ASSE	ETS		
A)	SUBSCRIBED CAPITAL, UNPAID		
В)	FIXED ASSETS		
	I Intangible assets	0.2	0.4
	II Property, plant and equipment	0.5	0.5
	III Financial assets	7,891.7	7,626.5
	TOTAL FIXED ASSETS	7,892.5	7,627.4
C)	CURRENT ASSETS		
	II Receivables	524.6	495.3
	III Current financial assets	110.0	147.2
	IV Cash and cash equivalents	960.9	1,052.4
T	OTAL CURRENT ASSETS	1,595.5	1,694.9
D)	ACCRUALS AND DEFERRALS	0.7	0.4
Т	OTAL ASSET	9,488.7	9,322.7
LIAB	ILITIES		
A)	SHAREHOLDERS' EQUITY		
	I Share capital	3,365.3	3,365.3
	II Share premium reserve	1,345.7	1,345.7
	IV Legal reserve	673.1	673.1
	VI Reserve for treasury shares in portfolio	318.9	198.8
	IX Profit (loss) for the year	363.0	335.1
	X Negative reserve for treasury shares	(2.4)	(0.3)
	TOTAL SHAREHOLDERS' EQUITY	6,063.5	5,917.6
B)	PROVISIONS FOR RISKS AND CHARGES	12.8	24.5
C)	POST-EMPLOYMENT BENEFITS	0.0	0.0
D)	PAYABLES	3,412.3	3,380.5
Т	OTAL LIABILITIES	9,488.7	9,322.7

Amounts in €m

INCO	MESTATEMENT	31.12.2022	31.12.2021
A)	VALUE OF PRODUCTION	22.7	20.1
B)	COSTS OF PRODUCTION	45.5	57.3
	DIFFERENCE BETWEEN VALUE AND COSTS OF PRODUCTION (A-B)	(22.8)	(37.3)
C)	FINANCIAL INCOME AND CHARGES	406.3	352.0
D)	VALUE ADJUSTMENTS TO FINANCIAL ASSETS	(33.4)	(1.6)
	PRE-TAX PROFIT (LOSS)	350.1	313.1
	PROFIT (LOSS) FOR THE YEAR	363.0	335.1

The key figures about the holding company Unipol Gruppo, shown in the previous summarised statement required by Art. 2497-bis of the Civil Code, were taken from the relevant financial statements for the years ended 31 December 2022 and 31 December 2021.

For a suitable and comprehensive understanding of the equity-financial position of the Holding company and the economic result obtained by the company in the years ended on these dates, reference is made to the financial statements that, together with the reports by the Independent Auditors and the Board of Statutory Auditors, are available at the Company's registered office, Via Stalingrado 45, Bologna or on the website <u>www.unipol.it</u>.

Consolidated Financial Statements

UnipolSai prepares the Consolidated Financial Statements in accordance with Art. 154-ter of Italian Legislative Decree 58/1998 (Consolidated Law on Finance) and of ISVAP Regulation no. 7 of 13 July 2007, as amended, in accordance with the IAS/IFRS standards issued by the IASB and endorsed by the European Union. A copy of the Consolidated Financial Statements of UnipolSai at 31 December 2023 is on the company's website (www.unipolsai.com).

UnipolSai is directly controlled by Unipol Gruppo S.p.A., a company listed on the Italian Stock Market in Milan, with its registered office in Bologna - Via Stalingrado, 45, which prepares the Consolidated Financial Statements in accordance with Art. 154-ter of Italian Legislative Decree no. 58/1998 (Consolidated Law on Finance) and of ISVAP Regulation no. 7 of 13 July 2007, as amended, in accordance with the IAS/IFRS standards issued by the IASB and endorsed by the European Union. Unipol Gruppo carries out management and coordination activities with respect to the (direct and indirect) subsidiaries. It is also Parent of the Unipol Insurance Group entered in the Register of Insurance Groups - No. 046.

Information on public funds received

With reference to the regulation on the transparency of public funds introduced by Art. 1, paragraph 125 of Italian Law 124/2017 and subsequent amendments and supplements, note that, in its capacity as the party submitting the relative petition, the company collected contributions from the Banks and Insurance Fund and FONDIR, partially transferred to the beneficiary subsidiaries in relation to the training activities provided to their employees. In reference to the petitioning part and arranged by the granting body, information relating to these contributions was recorded in the National Register of Government Subsidies and was published in the "transparency" section of the related website where it can be consulted.

Fees for audit and non-audit services

Pursuant to Art. 149-*duodecies* of Consob Issuer's Regulation, the following table shows the fees for the year for audit assignments and the provision of other services indicated separately by type or category, to the independent auditors, or members of the same network.

The remuneration did not include VAT and expenses.

Amounts in €k

Type of services	Provider of the service	Recipient	Fees
Audit	EYSpA	UnipolSai Assicurazioni SpA	1,580
Attestation services	EY SpA	UnipolSai Assicurazioni SpA	460
Other services	EYSpA	UnipolSai Assicurazioni SpA	249
Total			2,289

Proposals to approve the financial statements, allocate the profit and the relative effects on shareholders' equity

The Board of Directors submits to the Ordinary Shareholders' Meeting the following resolution proposals.

Proposed approval of the 2023 financial statements

"The Ordinary Shareholders' Meeting of UnipolSai Assicurazioni S.p.A. ("UnipolSai" or the "Company"),

- having examined the Company's draft financial statements at 31 December 2023, accompanied by the annexes and documentation required by Italian Legislative Decree no. 209 of 7 September 2005, as well as the annexes and additional documents drawn up pursuant to ISVAP Regulation no. 22 of 4 April 2008, as amended;
- having examined the results of said draft financial statements, which close with profit for the year totalling €624,483,965.45, of which €431,682,686.45 relating to the Non-Life business and €192,801,279.00 relating to the Life business;
- having viewed the Management Report of the Board of Directors at 31 December 2023;
- having accepted the Board of Statutory Auditors' Report and the report prepared by the company EY S.p.A. appointed to serve as the independent auditor,

hereby resolves

to approve the financial statements of UnipolSai at 31 December 2023, accompanied by the Management Report, recording profit for the year of \in 624,483,965.45, of which \in 431,682,686.45 relating to the Non-Life business and \in 192,801,279.00 relating to the Life business."

Proposed approval of the allocation of profit for the year

"The Ordinary Shareholders' Meeting of UnipolSai Assicurazioni S.p.A. ("UnipolSai" or the "Company"),

- having approved the financial statements of the Company at 31 December 2023, which closed with profit for the year of €624,483,965.45 (the "Profit for the Year"), of which €431,682,686.45 relating to the Non-Life business and €192,801,279.00 relating to the Life business;
- having acknowledged that the legal reserve existing in the financial statements at 31 December 2023 and unchanged at the current date, has already reached the limit of 20% of the share capital;
- having also acknowledged that at today's date, UnipolSai directly owns 73,589 treasury shares,

hereby resolves

- to approve the proposed allocation of the Profit for the year, in compliance with Art. 27 of the By-Laws, as follows:
 - distribution to all Shareholders of the Company of a total of €466,891,224.20, of which €351,295,986.69 relating to the Non-Life business and €115,595,237.51 relating to the Life business, and thus the distribution of a unit dividend, also in consideration of the redistribution pertaining to treasury shares, equal to €0.165 for each ordinary share with voting right, also warning that the possible change in the number of treasury shares in the portfolio of the Company at the time of distribution will have no impact on the amount of the unit dividend as established above, but will increase or decrease the amount allocated to the Extraordinary reserve;
 - allocation of the residual Profit for the year totalling €157,592,741.25 to the Extraordinary reserve posted in the item Other reserves in shareholders' equity, of which €80,386,699.76 attributed to the Non-Life business and €77,206,041.49 attributed to the Life business;
- to set the dividend payment date as 22 May 2024 (ex-dividend date of 20 May 2024 and record date of 21 May 2024)."

Effects on the shareholders' equity

Below, separately for the Life and Non-Life businesses, are the statements regarding the amount of each immovable property under items A.I to A.X of the Statement of Financial Position - Liabilities and Shareholders' equity updated on the basis of the profit allocation proposal resulting from the financial statements.

Breakdown of Non-Life Shareholders' Equity

Retained profit (loss) Profit (loss) for the year Negative reserve for treasury shares Dividend distribution	431,683 (2,229)	(431,683)	(2,229)
Profit (loss) for the year		(431,683)	(2,229)
	431,683	(431,683)	
Retained profit (loss)			
Other reserves	1,556,601	80,387	1,636,988
Reserve for shares of the holding company	2,861		2,861
Statutory reserve			
Legal reserve	305,703		305,703
Revaluation reserves	96,559		96,559
Share premium reserve	147,888		147,888
Share capital	1,528,514		1,528,514
s in €k	Balances at 31 December 2023	Allocation of profit and dividend distribution	Post-resolution balances
	Share capital Share premium reserve Revaluation reserves Legal reserve Statutory reserve Reserve for shares of the holding company	sin €k 31 December 2023 Share capital 1,528,514 Share premium reserve 147,888 Revaluation reserves 96,559 Legal reserve 305,703 Statutory reserve Reserve for shares of the holding company 2,861	Share capital 1,528,514 Share premium reserve 147,888 Revaluation reserves 96,559 Legal reserve 305,703 Statutory reserve 1 Reserve for shares of the holding company 2,861

Breakdown of Life Shareholders' Equity

Amoun	ts in €k	Balances at 31 December 2023	Allocation of profit and dividend distribution	Post-resolution balances
I	Share capital	502,943		502,943
	Share premium reserve	259,368		259,368
	Revaluation reserves			
IV	Legal reserve	100,589		100,589
V	Statutory reserve			
VI	Reserve for shares of the holding company			
VII	Other reserves	1,215,712	77,206	1,292,918
VIII	Retained profit (loss)			
IX	Profit (loss) for the year	192,801	(192,801)	
Х	Negative reserve for treasury shares			
	Dividend distribution		115,595	
	Total	2,271,412		2,155,817

Bologna, 21 March 2024

The Board of Directors



4

TABLES APPENDED TO THE NOTES TO THE FINANCIAL STATEMENTS Tables appended to the Notes to the Financial Statements

Company UnipolSai Assicurazioni S.p.A.

Share capital Subscribed € 2,031,456,338 Paid-up € 2,031,456,338

Registered Office at

BOLOGNA - Via Stalingrado 45

Annexes to the Notes to the Financial Statements

Amounts in K€

	7 11/100			1	
1 Statement of Financial Position -Non-Life business 1 2 Statement of branckino rife position -Life business 1 3 Statement of branckino rife business 1 4 Assets - Changes in the year in intrangble assets (term B) and land and buildings (term C.I) 1 5 Assets - Changes in the year in investments in group companies and other investees: shares and holdings (term C.II.1) bonds (term C.II.2) and loans (term C.II.3) 1 6 Assets - Statement with information relating to investmeets 1 7 Assets - Statement of changes in investments in group companies and other investees: shares and holdings. 1 9 Assets - Changes in the year in investment sin star shard yr financial investments (terms C.III.2, 3, 5, 7) 1 9 Assets - Statement of assets relating to benefits linked to investment stares and holdings. mutual investment fund units, bonds and other fixed-yield securities, mutual investment units and sundyr financial investments (term S.III.2, 3, 5, 7) 10 10 Assets - Statement of assets relating to benefits linked to investment funds and market indices (item D.I) 3 12 Assets - Statement of assets relating to benefits linked to investment funds and market indices (item D.I) 3 12 Labilities - Changes in the year in provision for risks and charges (item D.I) 3					*Non-Life
2 Statement of Financial Position - Life business 1 3 Statement of breaddown of the profit (loss) for the year between the Non-Life business and the Life business 1 4 Assets - Changes in the year in intrangible assets (Item B) and land and buildings (Item C.I) 1 6 Assets - Statement with information relating to investees 1 7 Assets - Statement with information relating to investees 1 8 Assets - Statement with information relating to investees 1 9 Assets - Statement with information relating to investees 2 9 Assets - Statement of information relating to investees 2 9 Assets - Statement with ong-lived use: shares and holdings, mutual investment fund units, bonds and the fived yield securities mutual investments (Items CIIII, 2, 3, 5, 7) 1 10 Assets - Statement of assets relating to benefits linked to investment fund and market indices (Item D.I) 3 11 Assets - Statement of assets and ing from pension fund management (Item D.I) 3 12 Assets - Statement of assets and ing from pension fund management (Item D.I) 3 13 Liabilities - Non-Life business - Changes in the year in provision (Item C.I.1) and claims provision (Item C.I.2) 1 14 Liabilities - Statement	N.	DESCRIPTION *N	on-Life	*Life	and Life
3 Statement of breakdown of the profit (loss) for the year between the Non-Life business and the Life business 4 4 Assets - Changes in the year in intragbile assets (tem B) and land and buildings (tem C.I) 5 5 Assets - Changes in the year in intrastments in group companies and other investees: shares and holdings (tem C.II.) bonds (tem C.II.2) and loans (tem C.II.3) 6 6 Assets - Statement of changes in investments in group companies and other investees: shares and holdings. 6 7 Assets - Statement of changes in investment sits and sundry financial investments (tems C.III.2, 3, 5, 7) 6 9 Assets - Changes in the year in other financial investments with long-live due scheres and holdings, mutual investment fund units, bonds and other fixed-yield securities, mutual investment units and sundry financial investments (tems C.III.2, 3, 5, 7) 6 9 Assets - Changes in the year in other financial investment funds and market indices (tem D.I) 3 10 Assets - Statement of assets relating to bonefits linked to investment funds and market indices (tem D.I) 3 12 Assets - Statement of assets relating to bonefits linked to investment funds and market indices (tem D.I) 3 12 Assets - Statement of assets arising from pension fund management (tem C.I.I) and claims provision (tem C.I.2) 1 1 Liabilities - Changes	1	Statement of Financial Position - Non-Life business	1		
4 Assets - Changes in the year in intangible assets (item B) and land and buildings (item C.I.) 5 5 Assets - Changes in the year in investments in group companies and other investees: shares and holdings (item C.II.1) bonds (item C.II.2) and loans (item C.I.3) 6 6 Assets - Statement with information relating to investees 7 7 Assets - Statement of changes in investments in group companies and other investees: shares and holdings. 6 8 Assets - Changes in the year in other financial investments shares and holdings. 1 9 Assets - Changes in the year in other financial investment shares and holdings. 1 9 Assets - Statement of assets relating to benefits linked to investment funds and market indices (item D.I) 3 11 Assets - Statement of assets relating to benefits linked to investment funds and market indices (item D.I) 3 12 Assets - Statement of assets relating to provision (item C.I.I) and provision (item C.I.2) 1 13 Liabilities - Non-Life business - Changes in the year in premium provision (item C.I.I) and provision for profit sharing and reversals (item C.II.4) 1 14 Liabilities - Changes in the year in most mation and market investees 1 15 Liabilities - Changes in the year in more indure dinge dinge for the year in prov	2	Statement of Financial Position - Life business		1	
5 Assets - Changes in the year in investments in group companies and other investees: shares and holdings (item C.II.i), bonds (item C.II.i2) and loans (item C.II.i3) 6 Assets - Statement with information relating to investees 7 Assets - Statement with information relating to investments: shares and holdings, mutual investment fund units, bonds and other fixed-yield securities, mutual investment timest and subdy financial investment fund units, bonds and other fixed-yield securities, mutual investment units and suddy financial investments (items C.III.), 2, 3, 5, 7) 9 Assets - Changes in the year in horas and bank deposits (items C.III.4, 2, 3, 5, 7) 10 Assets - Changes in the year in horas and bank deposits (items C.III.4, 6) 11 Assets - Statement of assets relating to benefits linked to investment funds and market indices (item D.I) 3 12 Assets - Statement of assets relating to benefits linked to investment fund and market indices (item C.II.2) 1 13 Liabilities - Non-Life business - Changes in the year in provision (item C.I.1) and toxison for provision (item C.I.2) 1 14 Liabilities - Changes in the year in norvisions of rrisks and charges (item E) and post-employment benefits (item G.VII) 1 15 Liabilities - Changes in the year in provisions of prisks and charges (item E) and post-employment benefits (item G.VII) 1 16 Details of assets and liabilities relatang tO scompanies and other investees 1	3	Statement of breakdown of the profit (loss) for the year between the Non-Life business and the Life business			1
(tem C.I.2) and loans (tem C.I.2) Image: intervent in the information relating to investments: ingroup companies and other investees: shares and holdings Image: intervent information relating to investments: shares and holdings, mutual investment fund units, bonds and other fixed-yield securities, mutual investments; ishares and holdings, mutual investment fund units, bonds and other fixed-yield securities, mutual investments; items C.III.2, 23, 5, 7) 9 Assets - Changes in the year in other financial investments; items C.III.2, 23, 5, 7) 10 Assets - Changes in the year in other financial investment funds and market indices (item D.I) 3 11 Assets - Statement of assets relating to benefits linked to investment funds and market indices (item D.I) 3 12 Assets - Statement of assets relating to benefits linked to investment funds and market indices (item D.I) 3 12 Assets - Statement of assets arising from pension fund management (item D.I) 25 13 Liabilities - Changes in the year in premium provision (item C.I.1) and provision for profit sharing and reversals (item C.II.4) 1 15 Liabilities - Changes in the year in anthematical provision (item C.I.1) and provision for profit sharing and reversals (item G.II.4) 1 16 Details of assets and liabilities relating to Group companies and other investees 1 17 Information on Ural end the memorandum accounts' 1 18 Stateme	4	Assets - Changes in the year in intangible assets (item B) and land and buildings (item C.I)			1
7 Assets - Statement of changes in investments in group companies and other investees: shares and holdings 8 8 Assets - Breakdown based on the use of other financial investments: shares and holdings, mutual investment fund units, bonds and other fixed-yield securities, mutual investment units and soundy financial investment (times CLIII, 2, 3, 5, 7) 9 9 Assets - Changes in the year in other financial investment units and soundy financial investments (thems CLIII, 2, 3, 5, 7) 1 10 Assets - Changes in the year in lonas and bank deposits (terms CLIII, 4, 6, 6) 1 11 Assets - Statement of assets relating to benefits linked to investment funds and market indices (item D.I) 3 12 Assets - Statement of assets arising from pension fund management (item C.II) and claims provision (item C.I.2) 1 14 Liabilities - Non-Life business - Changes in the year in premium provision (item C.I.1) and provision for more sals (tem C.II.4) 1 14 Liabilities - Changes in the year in previsions for risks and charges (item D.I) 1 14 Liabilities - Changes in the year in provision for risks and charges (item C.II.1) 1 15 Liabilities - Changes in the year in prevision of rive strent set and provision for provisi having and reversals (tem C.II.4) 1 16 Details of assets and liabilities relating to Group companies and other investees 1	5				1
8 Assets - Breakdown based on the use of other financial investments: shares and holdings, mutual investment fundunits, bonds and other fixed-yield securities, mutual investments (Items C.III.2, 2, 5, 7) 9 Assets - Scharges in the year in other financial investments with long-fived use: shares and holdings, mutual investment fund units, bonds and other fixed-yield securities, mutual investment fund units, bonds and other fixed-yield securities, mutual investment fund sand starts of assets relating to benefits linked to investment funds and market indices (Item D.I) 3 10 Assets - Statement of assets relating to benefits linked to investment funds and market indices (Item D.I) 3 12 Assets - Statement of assets relating to benefits linked to investment fund and rarket indices (Item D.I) 3 13 Liabilities - Changes in the year in premium provision (Item C.I.I) and claims provision (Item C.I.2) 1 14 Liabilities - Changes in the year in provision for risks and charges (Item B and post-employmet benefits (Item G.VII) 1 15 Liabilities - Changes in the year in provision of derivative contracts 1 16 Details of assets and liabilities relating to Group companies and other investees 1 17 Information on Nun-Life business regarding premiums and the rinsurace balance 1 19 Summarised information on Life business regarding premiums and the rinsurace balance 1 21 Gains on	6	Assets - Statement with information relating to investees			1
other fixed-yield securities, mutual investments with long-lived use: shares and holdings, mutual investment fund units, bonds and other fixed-yield securities, mutual investment units and sundry financial investments (Item S CIII.1, 2, 3, 5, 7) 10 Assets - Changes in the year in loans and bank deposits (Items C.III.4, 6) 1 11 Assets - Statement of assets relating to benefits linked to investment funds and market indices (Item D.I) 3 12 Assets - Statement of assets arising from pension fund management (Item D.II) 25 13 Liabilities - Changes in the year in premium provision (Item C.I.I) and claims provision (Item C.I.2) 1 14 Liabilities - Changes in the year in premium provision for profit sharing and reversals (Item C.II.4) 1 15 Liabilities - Changes in the year in provisions for risks and charges (Item E) and post-employment benefits (Item G.VII) 1 16 Details of assets and liabilities relating to Group companies and other investees 1 17 Information on juarantees, commitments and other memorandum accounts' 1 18 Statement of commitments for transactions on derivative contracts 1 19 Summarised information on Non-Life business regarding premiums and the reinsurance balance 1 21 Gains on investiments for transactions on derivative contracts	7				1
units, bonds and other fixed-yield securities, mutual investment units and sundry financial investments (items CIII.1, 2, 3, 5, 7) 10 Assets - Changes in the year in loans and bank deposits (items CIII.4, 6) 3 11 Assets - Statement of assets relating to benefits linked to investment funds and market indices (item D.I) 3 12 Assets - Statement of assets arising from pension fund management (item C.I.1) and claims provision (item C.I.2) 1 14 Liabilities - Changes in the year in provisions for risks and charges (item E) and post-employment benefits (item G.VII) 1 15 Liabilities - Changes in the year in provisions for risks and charges (item E) and post-employment benefits (item G.VII) 1 16 Details of assets and liabilities relating to Group companies and other investees 1 17 Information on 'guarantees, commitments and other memorandum accounts' 1 18 Statement of commitments for transactions on derivative contracts 1 20 Summarised information on Non-Life business regarding premiums and the reinsurance balance 1 21 Informe and unrealised gains relating to investments benefiting policyholders that bear the risk and investments arising from pension fund management (item II.3) 1 23 Asset and financial charges (items II.9 and III.5) 1	8	other fixed-yield securities, mutual investment units and sundry financial investments (items C.III.1, 2, 3, 5, 7)			1
11 Assets - Statement of assets relating to benefits linked to investment funds and market indices (item D.I) 3 12 Assets - Statement of assets arising from pension fund management (item D.II) 25 13 Liabilities - Non-Life business - Changes in the year in premium provision (item C.I.1) and claims provision (item C.I.2) 1 14 Liabilities - Changes in the year in mathematical provision (item C.I.1) and provision for profit sharing and reversals (item C.II.4) 1 15 Liabilities - Changes in the year in provisions for risks and charges (item B) and post-employment benefits (item G.VII) 1 16 Details of assets and liabilities relating to Group companies and other investees 1 17 Information on 'guarantees, commitments and other memorandum accounts' 1 18 Statement of commitments for transactions on derivative contracts 1 20 Summarised information on Non-Life business technical account 1 21 Gains on investments (items II.2 and III.3) 1 22 Income and unrealised gains relating to investments benefiting policyholders that bear the risk and investments arising from pension fund maagement (item III.3) 1 23 Asset and financial charges (items II.9 and III.5) 1 24 Charges and unrealised losses relating to investments benefiting poli	9	units, bonds and other fixed-yield securities, mutual investment units and sundry financial investments (items C.III.1, 2, 3, 5, 7)			1
12 Assets - Statement of assets arising from pension fund management (item D.II) 25 13 Liabilities - Non-Life business - Changes in the year in premium provision (item C.I.1) and claims provision (item C.I.2) 1 14 Liabilities - Changes in the year in provisions for risks and charges (item E) and post-employment benefits (item G.VII) 1 15 Liabilities - Changes in the year in provisions for risks and charges (item E) and post-employment benefits (item G.VII) 1 16 Details of assets and liabilities relating to Group companies and other investees 1 17 Information on 'guarantees, commitments and other memorandum accounts' 1 18 Statement of commitments for transactions on derivative contracts 1 20 Summarised information on Non-Life business regarding premiums and the reinsurance balance 1 21 Gains on investments (items II.2 and III.3) 1 22 Asset and financial charges (items II.9 and III.5) 1 23 Asset and financial charges fuels account of all Non-Life classes - Italian portfolio 1 23 Asset and financial charges (items II.9 and III.5) 1 24 Charges and unrealised losses relating to investments benefiting policyholders that bear the risk and investments arising from pension fund management (item III.0) 1 <td>10</td> <td>Assets - Changes in the year in loans and bank deposits (items C.III.4, 6)</td> <td></td> <td></td> <td>1</td>	10	Assets - Changes in the year in loans and bank deposits (items C.III.4, 6)			1
13 Liabilities - Non-Life business - Changes in the year in premium provision (item C.I.1) and claims provision (item C.I.2) 1 14 Liabilities - Changes in the year in mathematical provision (item C.I.1) and provision for profit sharing and reversals (item C.II.4) 1 15 Liabilities - Changes in the year in provisions for risks and charges (item E) and post-employment benefits (item G.VII) 1 16 Details of assets and liabilities relating to Group companies and other investees 1 17 Information on guarantees, commitments and other memorandum accounts' 1 18 Statement of commitments for transactions on derivative contracts 1 20 Summarised information on Non-Life business technical account 1 21 Gains on investments (items II.2 and III.3) 1 22 Income and unrealised gains relating to investments benefiting policyholders that bear the risk and investments arising from pension fund management (item II.3) 1 23 Asset and financial charges (items II.9 and III.5) 1 24 Charges and unrealised losses relating to investments benefiting policyholders that bear the risk and investments arising from pension fund management (item II.3) 1 25 Non-Life business - Summary of technical accounts by individual class - Italian portfolio 1 26 Sum	11			3	
14 Liabilities - Changes in the year in mathematical provision (item C.II.1) and provision for profit sharing and reversals (item C.II.4) 1 15 Liabilities - Changes in the year in provisions for risks and charges (item E) and post-employment benefits (item G.VII) 1 16 Details of assets and liabilities relating to Group companies and other investees 1 17 Information on 'guarantees, commitments and other memorandum accounts' 1 18 Statement of commitments for transactions on derivative contracts 1 19 Summarised information on Non-Life business technical account 1 20 Summarised information on Non-Life business regarding premiums and the reinsurance balance 1 21 Gains on investments (items II.2 and III.3) 1 22 Income and unrealised gains relating to investments benefiting policyholders that bear the risk and investments arising from pension fund management (item II.3) 1 23 Asset and financial charges (items II.9 and III.5) 1 24 Charges and unrealised losses relating to investments benefiting policyholders that bear the risk and investments arising from pension fund management (item II.10) 1 25 Non-Life business - Summary of technical accounts by individual class - Italian portfolio 1 26 Summary of the condensed techni	12	Assets - Statement of assets arising from pension fund management (item D.II)		25	
15 Liabilities - Charges in the year in provisions for risks and charges (item E) and post-employment benefits (item G.VII) 1 16 Details of assets and liabilities relating to Group companies and other investees 1 17 Information on 'guarantees, commitments and other memorandum accounts' 1 18 Statement of commitments for transactions on derivative contracts 1 19 Summarised information on Non-Life business technical account 1 20 Summarised information on Life business regarding premiums and the reinsurance balance 1 21 Gains on investments (items IL2 and IIL3) 1 22 Income and unrealised gains relating to investments benefiting policyholders that bear the risk and investments arising from pension flud management (item IL3) 1 23 Asset and financial charges (items IL9 and IIL5) 2 24 Charges and unrealised losses relating to investments benefiting policyholders that bear the risk and investments arising from pension flud management (item II.10) 1 25 Non-Life business - Summary of technical account of all Non-Life classes - Italian portfolio 1 26 Summary of the condensed technical account of all Non-Life classes - Italian portfolio 1 27 Life business - Summary of technical account of all Non-Life classes - Italian portfo	13	Liabilities - Non-Life business - Changes in the year in premium provision (item C.I.1) and claims provision (item C.I.2)	1		
16 Details of assets and liabilities relating to Group companies and other investees 1 17 Information on 'guarantees, commitments and other memorandum accounts' 1 18 Statement of commitments for transactions on derivative contracts 1 19 Summarised information on Non-Life business technical account 1 20 Summarised information on Life business regarding premiums and the reinsurance balance 1 21 Gains on investments (items II.2 and III.3) 1 22 Income and unrealised gains relating to investments benefiting policyholders that bear the risk and investments arising from pension fund management (item II.3) 1 23 Asset and financial charges (items II.9 and III.5) 1 24 Charges and unrealised losses relating to investments benefiting policyholders that bear the risk and investments arising from pension fund management (item II.10) 1 25 Non-Life business - Summary of technical accounts by individual class - Italian portfolio 1 26 Summary of the condensed technical account of all Non-Life classes - Italian portfolio 1 27 Life business - Summary of technical account of all Life classes - Italian portfolio 1 27 Life business - Summary of technical account of all Life classes - Italian portfolio 1	14	Liabilities - Changes in the year in mathematical provision (item C.II.1) and provision for profit sharing and reversals (item C.II.4)		1	
17 Information on 'guarantees, commitments and other memorandum accounts' Image: Commitments of transactions on derivative contracts 18 Statement of commitments for transactions on derivative contracts 1 20 Summarised information on Non-Life business technical account 1 21 Gains on investments (items II.2 and III.3) 1 22 Income and unrealised gains relating to investments benefiting policyholders that bear the risk and investments arising from pension fund management (item II.3) 1 23 Asset and financial charges (items II.9 and III.5) 1 24 Charges and unrealised losses relating to investments benefiting policyholders that bear the risk and investments arising from pension fund management (item II.10) 1 25 Non-Life business - Summary of technical accounts by individual class - Italian portfolio 1 26 Summary of the condensed technical account of all Non-Life classes - Italian portfolio 1 27 Life business - Summary of technical account of all Life classes - Italian portfolio 1 27 Life business - Summary of technical account s by individual class - Italian portfolio 1 28 Summary of the condensed technical account s - Foreign portfolio 1 29 Summary of the Non-Life and Life technical account s - Foreign portfolio	15	Liabilities - Changes in the year in provisions for risks and charges (item E) and post-employment benefits (item G.VII)			1
18 Statement of commitments for transactions on derivative contracts 1 19 Summarised information on Non-Life business technical account 1 20 Summarised information on Life business regarding premiums and the reinsurance balance 1 21 Gains on investments (items II.2 and III.3) 1 22 Income and unrealised gains relating to investments benefiting policyholders that bear the risk and investments arising from pension fund management (item II.3) 1 23 Asset and financial charges (items II.9 and III.5) 1 24 Charges and unrealised losses relating to investments benefiting policyholders that bear the risk and investments arising from pension fund management (item II.10) 1 25 Non-Life business - Summary of technical accounts by individual class - Italian portfolio 1 26 Summary of the condensed technical account of all Non-Life classes - Italian portfolio 1 27 Life business - Summary of technical account of all Life classes - Italian portfolio 1 28 Summary of the condensed technical account of all Life classes - Italian portfolio 1 28 Summary of the condensed technical account of all Life classes - Italian portfolio 1 29 Summary of the Non-Life and Life technical accounts - Foreign portfolio 1	16	Details of assets and liabilities relating to Group companies and other investees			1
19 Summarised information on Non-Life business technical account 1 20 Summarised information on Life business technical account 1 21 Gains on investments (items II.2 and III.3) 1 22 Income and unrealised gains relating to investments benefiting policyholders that bear the risk and investments arising from pension fund management (item II.3) 1 23 Asset and financial charges (items II.9 and III.5) 1 24 Charges and unrealised losses relating to investments benefiting policyholders that bear the risk and investments arising from pension fund management (item II.10) 1 25 Non-Life business - Summary of technical accounts by individual class - Italian portfolio 1 26 Summary of the condensed technical account of all Non-Life classes - Italian portfolio 1 27 Life business - Summary of technical account of all Life classes - Italian portfolio 1 28 Summary of the condensed technical account of all Life classes - Italian portfolio 1 28 Summary of the condensed technical account s - Foreign portfolio 1 29 Summary of the Non-Life and Life technical accounts - Foreign portfolio 1 30 Relations with group companies and other investees 1	17	Information on 'guarantees, commitments and other memorandum accounts'			1
20 Summarised information on Life business regarding premiums and the reinsurance balance 1 21 Gains on investments (items II.2 and III.3) 22 Income and unrealised gains relating to investments benefiting policyholders that bear the risk and investments arising from pension fund management (item II.3) 1 23 Asset and financial charges (items II.9 and III.5) 1 24 Charges and unrealised losses relating to investments benefiting policyholders that bear the risk and investments arising from pension fund management (item II.10) 1 25 Non-Life business - Summary of technical accounts by individual class - Italian portfolio 1 26 Summary of the condensed technical account of all Non-Life classes - Italian portfolio 1 27 Life business - Summary of technical account of all Life classes - Italian portfolio 1 28 Summary of the condensed technical account of all Life classes - Italian portfolio 1 29 Summary of the Non-Life and Life technical accounts - Foreign portfolio 1 29 Relations with group companies and other investees 1	18	Statement of commitments for transactions on derivative contracts			1
21Gains on investments (items II.2 and III.3)Image: Comparison of the second sec	19	Summarised information on Non-Life business technical account	1		
22 Income and unrealised gains relating to investments benefiting policyholders that bear the risk and investments arising from 1 23 Asset and financial charges (items II.9 and III.5) 1 24 Charges and unrealised losses relating to investments benefiting policyholders that bear the risk and investments arising from pension fund management (item II.10) 1 25 Non-Life business - Summary of technical accounts by individual class - Italian portfolio 1 26 Summary of the condensed technical account of all Non-Life classes - Italian portfolio 1 27 Life business - Summary of technical accounts by individual class - Italian portfolio 1 27 Life business - Summary of technical account of all Non-Life classes - Italian portfolio 1 28 Summary of the condensed technical account of all Life classes - Italian portfolio 1 28 Summary of the condensed technical account of all Life classes - Italian portfolio 1 29 Summary of the Non-Life and Life technical accounts - Foreign portfolio 1 30 Relations with group companies and other investees — —	20	Summarised information on Life business regarding premiums and the reinsurance balance		1	
22 pension fund management (item II.3) 1 23 Asset and financial charges (items II.9 and III.5) 1 24 Charges and unrealised losses relating to investments benefiting policyholders that bear the risk and investments arising from pension fund management (item II.10) 1 25 Non-Life business - Summary of technical accounts by individual class - Italian portfolio 1 26 Summary of the condensed technical account of all Non-Life classes - Italian portfolio 1 27 Life business - Summary of technical accounts by individual class - Italian portfolio 1 28 Summary of the condensed technical account of all Life classes - Italian portfolio 1 28 Summary of the condensed technical account of all Life classes - Italian portfolio 1 29 Summary of the Non-Life and Life technical accounts - Foreign portfolio 1 30 Relations with group companies and other investees 1	21				1
24 Charges and unrealised losses relating to investments benefiting policyholders that bear the risk and investments arising from 1 25 Non-Life business - Summary of technical accounts by individual class - Italian portfolio 1 26 Summary of the condensed technical account of all Non-Life classes - Italian portfolio 1 27 Life business - Summary of technical accounts by individual class - Italian portfolio 1 28 Summary of the condensed technical account of all Life classes - Italian portfolio 1 28 Summary of the condensed technical account of all Life classes - Italian portfolio 1 29 Summary of the Non-Life and Life technical accounts - Foreign portfolio 1 30 Relations with group companies and other investees 0	22			1	
pension fund management (item II.10) 1 25 Non-Life business - Summary of technical accounts by individual class - Italian portfolio 1 26 Summary of the condensed technical account of all Non-Life classes - Italian portfolio 1 27 Life business - Summary of technical accounts by individual class - Italian portfolio 1 28 Summary of the condensed technical account of all Life classes - Italian portfolio 1 28 Summary of the condensed technical account of all Life classes - Italian portfolio 1 29 Summary of the Non-Life and Life technical accounts - Foreign portfolio 1 30 Relations with group companies and other investees Image: Company of the company and the company an	23	Asset and financial charges (items II.9 and III.5)			1
26 Summary of the condensed technical account of all Non-Life classes - Italian portfolio 1 27 Life business - Summary of technical accounts by individual class - Italian portfolio 1 28 Summary of the condensed technical account of all Life classes - Italian portfolio 1 28 Summary of the condensed technical account of all Life classes - Italian portfolio 1 29 Summary of the Non-Life and Life technical accounts - Foreign portfolio 1 30 Relations with group companies and other investees 1	24			1	
27 Life business - Summary of technical accounts by individual class - Italian portfolio 1 28 Summary of the condensed technical account of all Life classes - Italian portfolio 1 29 Summary of the Non-Life and Life technical accounts - Foreign portfolio 1 30 Relations with group companies and other investees 1	25	Non-Life business - Summary of technical accounts by individual class - Italian portfolio	1		
28 Summary of the condensed technical account of all Life classes - Italian portfolio 1 29 Summary of the Non-Life and Life technical accounts - Foreign portfolio 1 30 Relations with group companies and other investees 1	26	Summary of the condensed technical account of all Non-Life classes - Italian portfolio	1		
28 Summary of the condensed technical account of all Life classes - Italian portfolio 1 29 Summary of the Non-Life and Life technical accounts - Foreign portfolio 1 30 Relations with group companies and other investees 1	27	Life business - Summary of technical accounts by individual class - Italian portfolio		1	
29 Summary of the Non-Life and Life technical accounts - Foreign portfolio Image: Comparison of the Non-Life and Life technical accounts - Foreign portfolio 30 Relations with group companies and other investees Image: Comparison of the Non-Life and Life technical accounts - Foreign portfolio	28			1	
30 Relations with group companies and other investees	29				1
31 Summary of direct business written premiums	30	Relations with group companies and other investees			1
	31	Summary of direct business written premiums			1
32 Statement of charges regarding human resources, directors and statutory auditors	32	Statement of charges regarding human resources, directors and statutory auditors			1

State the number of forms and annexes actually filled in. Put 0 if the annex, though required, was not filled in as the items are null. Put n.a. if the company is not obliged to fill in the annex.

STATEMENT OF FINANCIAL POSITION - NON-LIFE BUSINESS

ASSETS

		_			Amounts fo	r the year			
Α.	SUBSCRIBED CAPITAL, UNPAID							1	
	of which called			2					
В.	INTANGIBLE ASSETS								
	1. Acquisition commissions to be amortised			4	15,833				
	2. Other acquisition costs			6					
	3. Start-up and expansion costs			7					
	4. Goodwill			8	215,797				
	5. Other long-term costs			9	405,558			10	637,188
C.	INVESTMENTS								
	I - Land and buildings								
	1. Property for corporate business			11	496,300				
	2. Property for use by third parties			12	604,398				
	3. Other property			13	9,223				
	4. Other property rights			14	2,279				
	5. Fixed assets in progress and payments on account			15		16	1,112,200		
	II - Investments in group companies and other investees								
	1. Shares and holdings in:								
	a) holding companies	17	2,861						
	b) subsidiaries	18	2,404,397						
	c) affiliates	19	46,635						
	d) associates	20	31,132						
	e) other	21	444,487	22	2,929,513				
	2. Bonds issued by								
	a) holding companies	23							
	b) subsidiaries	24							
	c) affiliates	25							
	d) associates	26							
	e) other	27	10,500	28	10,500				
	3. Loans to:	-/		20					
	a) holding companies	29							
	b) subsidiaries	30	836,813						
	c) affiliates	31	5-15						
	d) associates	32	6,015						
	e) other	33	-,5	34	842,828	35	3,782,841		
					rried forward		51713-11		637,188

			Amounts for	the previous	year		
						181	
		182					
		184	16,059				
		186					
		187					
		188	245,683				
		189	358,827			190	620,569
		191	458,726				
		192	640,024				
		193	9,096				
		194	2,279				
		195		196	1,110,125		
197	2,561						
	2,378,237						
199	46,635						
200	31,154						
201	333,045	202	2,791,633				
203							
204							
205							
206							
207	10,500	208	10,500				
			-				
209							
210	336,813						
211							
212	8,324						
213		214	345,136	215	3,147,269		
		1	ied forward				620,569

STATEMENT OF FINANCIAL POSITION - NON-LIFE BUSINESS ASSETS

				Amounts fo	r the year		
			amount ca	arried forward			637,188
C. INVESTMENTS (continued)							
III - Other financial investments							
1. Shares and holdings							
a) Listed shares	36	564,649					
b) Unlisted shares	37	147,145					
c) Holdings	38		39	711,794			
2. Mutual investment fund units	5.		40	2,099,700			
3. Bonds and other fixed-yield securities							
a) listed	41	6,467,274					
b) unlisted	42	187,550					
c) convertible bonds	43		44	6,654,824			
4. Loans	15						
a) collateralised loans	45						
b) loans on policies	46						
c) other loans	47	10,779	48	10,779			
5. Mutual investment units	0		49				
6. Bank deposits			50	9,364			
7. Sundry financial investments			51	22,413	52 9,508,874		
IV - Deposits with ceding companies			5.		_	54	14,781,482
D. bis TECHNICAL PROVISIONS - REINSURERS' SHARE					55 0,7,6 7	51	
I - NON-LIFE BUSINESS							
1. Premium provision			58	89,599			
2. Claims provision			59	846,983			
3. Provision for profit sharing and reversals			60				
4. Other technical provisions			61			62	936,581
				ied forward			16,355,252

	Amour	its for	the previo	ous year		
	amount carried forward					620,569
216 926,845						
217 148,908						
218		75,754				
	220 2,34	8,926				
221 6,638,408						
222 193,493						
223 2	224 6,8	31,903				
225						
226						
227 10,015		10,015				
	229					
		19,097		10 225 552		
	231	9,858		10,325,553		14 777 5 4 2
			233	194,596	234	14,777,543
	238 8	35,952				
		12,588				
	239 4	,)00				
	240				242	498,539
	to be carried forward				242	15,896,651
	to be carried for Wallu		I		1	.5,858,051

STATEMENT OF FINANCIAL POSITION - NON-LIFE BUSINESS

ASSETS

					Amounts fo	r the yea	r		
				amount c	arried forward				16,355,252
E.	RECEIVABLES								
	I - Receivables relating to direct insurance business from:								
	1. Policyholders								
	a) for premiums for the year	71	542,945						
	b) for premiums for previous years	72	2,936	73	545,881				
	2. Insurance intermediaries			74	820,900				
	3. Insurance company current accounts			75	12,265				
	4. Policyholders and third parties for amounts to be collected			76	165,453	77	1,544,498		
	II - Receivables relating to reinsurance business, from:								
	1. Insurance and reinsurance companies			78	210,459				
	2. Reinsurance intermediaries			79	6	80	210,465		
	III - Other receivables			15		81	2,143,700	82	3,898,664
F.	OTHER ASSETS								
	I - Property, plant and equipment and inventories:								
	1. Office furniture and machines and internal means of transport			83	49,858				
	2. Movable assets entered in public registers			84	13/-3-				
	3. Plant and equipment			85	21,446				
	4. Inventories and sundry goods			86	4,380	87	75,683		
	II - Cash and cash equivalents			00	113	0/	1313		
	1. Bank deposits and post office accounts			88	325,136				
	2. Cheques and cash in hand			89	21	90	325,157		
	IV - Other assets			0,5		50	5 5, 5,		
	1. Transitory reinsurance accounts			92					
	2. Sundry assets			93	745,770	94	745,770	95	1,146,610
	of which Account connecting the Life business			901	7,060	57	, 13,77-	55	, , , , , , , , , , , , , , , , , , , ,
G.	ACCRUALS AND DEFERRALS			52.					
	1. Interest					96	115,431		
	2. Rental income					97	3,509		
	3. Other accruals and deferrals					98	30,401	99	149,342
T0	TAL ASSETS						0.11	100	21,549,868

	Amounts for	the previous year	
	amount carried forward		15,896,651
251 488,623			
252 2,916	253 491,539		
	254 847,778		
	255 11,646		
	256 132,659	257 1,483,622	
	258 38,854		
	259 6	260 38,860	
		261 1,479,040	262 3,001,523
	263 48,783		
	264		
	265 17,591		
	266 4,380	267 70,753	
	202.022		
	268 282,923 269 18	292.0.41	
	269 18	270 282,941	
	²⁷² 273 779,980	274 779,980	275 1,133,674
		2/4 //9,900	2/5 1,133,0/4
	903 10,546		
	<u> </u>	276 86,051	<u> </u>
		277 3,696	
		277 3,090 278 28,896	279 118,643
		2/0 20,090	280 20,150,491
	I	1	200 20,130,491

STATEMENT OF FINANCIAL POSITION - NON-LIFE BUSINESS

LIABILITIES AND SHAREHOLDERS' EQUITY

		Amounts for the year							
A.	SHAREHOLDERS' EQUITY								
	I - Subscribed capital or equivalent provision			101	1,528,514				
	II - Share premium reserve			102	147,888				
	III - Revaluation reserves			103	96,559				
	IV - Legal reserve			104	305,703				
	V - Statutory reserve			105					
	VI - Reserve for shares of the holding company			400	2,861				
	VII - Other reserves			107	1,556,601				
	VIII - Retained profit (loss)			108					
	IX - Gains (losses) in the year			109	431,683				
	X - Negative reserve for treasury shares			401	(2,229)	110	4,067,580		
В.	SUBORDINATED LIABILITIES					111	1,022,500		
C.	TECHNICAL PROVISIONS								
	I - NON-LIFE BUSINESS								
	1. Premium provision	112	3,194,193						
	2. Claims provision	113	11,377,081						
	3. Provision for profit sharing and reversals	114	3,524						
	4. Other technical provisions	115	752						
	5. Equalisation provisions	116	49,882			117	14,625,432		
		to be	carried forward				19,715,512		

Amounts fo	r the p	revious year		
	281	1,528,514		
	282	147,888		
	283	96,559		
	284	305,703		
	285			
	500	2,561		
	287	1,692,799		
	288			
	289	204,749		
	501	(2,488)	290	3,976,285
			291	1,076,500
292 3,099,8 4				
293 9,864,01				
294 3,70				
295 46				
296 95,64	5		297	13,063,676
to be carried forward				18,116,461

STATEMENT OF FINANCIAL POSITION - NON-LIFE BUSINESS

LIABILITIES AND SHAREHOLDERS' EQUITY

		amount ca	rried forward				19,715,512
E.	PROVISIONS FOR RISKS AND CHARGES						
	1. Post-employment benefits and similar obligations			128	1,553		
	2. Provisions for taxes			129	10,583		
	3. Other provisions			130	444,738	131	456,874
F.	DEPOSITS RECEIVED FROM REINSURERS					132	122,610
G.	PAYABLES AND OTHER LIABILITIES						
	 Payables arising from direct insurance business, to: 						
	1. Insurance intermediaries	133	34,028				
	2. Insurance company current accounts	134	12,084				
	3. Policyholders for guarantee deposits and premiums	135	30,597				
	4. Guarantee funds in favour of the policyholders	136	112	137	76,820		
	II - Payables arising from reinsurance business, to:						
	1. Insurance and reinsurance companies	138	64,184				
	2. Reinsurance intermediaries	139	3,486	140	67,671		
	III - Bond loans			141			
	IV - Payables to banks and financial institutions			142			
	V - Collateralised payables			143			
	VI - Sundry loans and other financial payables			144			
	VII - Post-employment benefits			145	24,445		
	VIII - Other payables						
	1. Policyholders' tax due	146	149,383				
	2. Sundry tax payables	147	18,874				
	3. Social security charges payable	148	31,938				
	4. Sundry payables	149	156,803	150	356,999		
	IX - Other liabilities						
	1. Transitory reinsurance accounts	151					
	2. Commissions for premiums under collection	152	119,740				
	3. Sundry liabilities	153	582,676	154	702,416	155	1,228,350
	of which Liaison account wtih Life business	902					
Н.	ACCRUALS AND DEFERRALS						
	1. Interest			156	25,727		
	2. Rental income			157	31		
	3. Other accruals and deferrals			158	764	159	26,522
TO	TAL LIABILITIES AND SHAREHOLDERS' EQUITY					160	21,549,868

	e previous ye	ounts for t	An	
18,116,461			carried forward	amoun
	1,409	308		
	22,111	309		
537,586	514,066	310		
117,240				
			24,374	313
			8,682	314
			27,678	315
	61,094	317	360	316
			61,606	318
	61,946	320	340	319
		321		
		322		
		323		
	2,593	324		
	36,787	325		
			152,590	326
			23,624	327
			34,713	328
	539,882	330	328,954	329
				331
			87,425	332
1,352,556	650,254	334	562,829	333
				904
	26,345	336		
	15	337		
26,648	288	338		

STATEMENT OF FINANCIAL POSITION - LIFE BUSINESS

ASSETS

		Amounts for the year						
Α.	SUBSCRIBED CAPITAL, UNPAID				1			
	of which called		2					
В.	INTANGIBLE ASSETS							
	1. Acquisition commissions to be amortised		3 68,373					
	2. Other acquisition costs		6					
	3. Start-up and expansion costs		7					
	4. Goodwill		8 33,351					
	5. Other long-term costs		9 11,455		10 113,178			
C.	INVESTMENTS							
	I - Land and buildings							
	1. Property for corporate business		11 27,296					
	2. Property for use by third parties		12 1,353					
	3. Other property		13					
	4. Other property rights		14					
	5. Fixed assets in progress and payments on account		15	16 28,649				
	II - Investments in group companies and other investees							
	1. Shares and holdings in:							
	a) holding companies	17						
	b) subsidiaries	18 724,29	9					
	c) affiliates	¹⁹ 16,70						
	d) associates	20 49,50						
	e) other	21 55,64						
	2. Bonds issued by							
	a) holding companies	23						
	b) subsidiaries	24						
	c) affiliates	25						
	d) associates	26						
	e) other	27 59,88	1 28 59,884					
	3. Loans to:							
	a) holding companies	29						
	b) subsidiaries	30						
	c) affiliates	31						
	d) associates	32						
	e) other	33	34	35 906,035				
			to be carried forward		113,178			

Amounts for the previous year									
				181					
	182								
	183	65,503							
	186								
	187								
	188	43,170							
	189	8,538		190	117,210				
	191	27,934							
	192	1,388							
	193								
	194								
	195		196 2	9,322					
197									
198 971,3	52								
199 16,7									
200									
	0 202	988,348							
203									
204									
205									
206									
207 21,8	27 208	21,827							
209									
210									
211									
212									
213	214		215 1,01	0,174					
		rried forward			117,210				
	10 00 00	an construction		I	,,210				

STATEMENT OF FINANCIAL POSITION - LIFE BUSINESS

ASSETS

		Amounts for the year					
					113,178		
C.	INVESTMENTS (continued)			amount carried forward			
	III - Other financial investments						
	1. Shares and holdings						
	a) Listed shares	36	482,308				
	b) Unlisted shares	37	100,001				
	c) Holdings	38	·	39 582,309			
	2. Mutual investment fund units			40 2,874,257			
	3. Bonds and other fixed-yield securities:						
	a) listed	41	22,469,430				
	b) unlisted	42	341,113				
	c) convertible bonds	43		44 22,810,543			
	4. Loans						
	a) collateralised loans	45					
	b) loans on policies	46	10,361				
	c) other loans	47	333	48 10,695			
	5. Mutual investment units			49			
	6. Bank deposits			50			
	7. Sundry financial investments			51 1,027	52 26,278,830		
	IV - Deposits with ceding companies				53 599	54	27,214,114
D.	INVESTMENTS BENEFITING LIFE BUSINESS POLICYHOLDERS THAT BEAR THE RISK AND INVESTMENTS ARISING FROM PENSION FUND MANAGEMENT						
	 Investments relating to benefits linked to investment funds and market indices 				55 1,274,330		
	II - Investments arising from pension fund management				56 6,087,096	57	7,361,426
D.	bis TECHNICAL PROVISIONS - REINSURERS' SHARE II - LIFE BUSINESS						
	1. Mathematical provisions			63 12,327			
	2. Premium provision from supplementary insurance			64			
	3. Provision for amounts payable			65 2,336			
	4. Provision for profit sharing and reversals			66			
	5. Other technical provisions			67			
	6. Technical provisions where the investment risk			6,			
	is borne by policyholders and provisions arising from pension fund management			68		69	14,663
				to be carried forward		05	34,703,382

	ious year	r the prev	Amounts for		
117,210			t carried forward	ä	
				612,635	216
				100,022	217
			712,657	:	218
			2,758,736	1	
				22,650,568	221
				338,992	222
			22,989,559	:	223
					225
				11,598	226
			11,901	303	227
				2	
				:	
	26,472,852	232		:	
	570	233			
	1,139,935	235			
	4,644,464	236			
5,					
			12,269	:	
				:	
			2,045		
		1			
249 14,314				:	
33,428,841			arried forward	t	

STATEMENT OF FINANCIAL POSITION - LIFE BUSINESS

ASSETS

		Amounts for the year					
			amount carried forward		34,703,382		
E.	RECEIVABLES						
	 Receivables relating to direct insurance business from: 						
	1. Policyholders						
	a) for premiums for the year	71 99,19	1				
	b) for premiums for previous years	72	73 99,191				
	2. Insurance intermediaries		74 138,885				
	3. Insurance company current accounts		75 6,230				
	4. Policyholders and third parties for amounts to be collected		76	77 244,306			
	II - Receivables relating to reinsurance business, from:						
	1. Insurance and reinsurance companies		78 1,549				
	2. Reinsurance intermediaries		79	80 1,549			
	III - Other receivables			81 1,226,806	82 1,472,661		
F.	OTHER ASSETS						
	I - Property, plant and equipment and inventories:						
	 Office furniture and machines and internal means of transport 		83				
	2. Movable assets entered in public registers		84				
	3. Plant and equipment		85				
	4. Inventories and sundry goods		86	87			
	II - Cash and cash equivalents						
	1. Bank deposits and post office accounts		88 212,206				
	2. Cheques and cash in hand		89	90 212,206			
	IV - Other assets						
	1. Transitory reinsurance accounts		92				
	2. Sundry assets		93 133,211	94 133,211	95 345,417		
	of which Liaison account with Non-Life business		901				
G.	ACCRUALS AND DEFERRALS						
	1. Interest			96 232,134			
	2. Rental income			97			
	3. Other accruals and deferrals			98 2,069	99 234,203		
TO	TAL ASSETS				100 36,755,662		

Amounts for the previous year							
	amount carried forward		33,428,841				
<u> </u>							
251 84,64							
252	253 84,643						
	254 151,285						
	255 9,879	_					
	256	257 245,807					
	170						
	258 1,733						
	259	260 1,733 261 1,027,558					
		201 1,027,550	202 1,2/3,090				
<u> </u>	263						
<u> </u>	264						
	265						
	266	267					
	268 178,402						
	269	270 178,402					
	272 273 166,579	274 166,579	275 344,981				
		274 166,579	275 344,981				
	903	1					
	1	276 222,614					
		277					
		278 2,767	279 225,381				
	l l		280 35,274,301				

STATEMENT OF FINANCIAL POSITION - LIFE BUSINESS

LIABILITIES AND SHAREHOLDERS' EQUITY

		-		Amount	s for the year		
A.	SHAREHOLDERS' EQUITY						
	I - Subscribed capital or equivalent provision			101	502,943		
	II - Share premium reserve			102	259,368		
	III - Revaluation reserves			103			
	IV - Legal reserve			104	100,589		
	V - Statutory reserve			105			
	VI - Reserve for shares of the holding company			400			
	VII - Other reserves			107	1,215,712		
	VIII - Retained profit (loss)			108			
	IX - Profit (loss) for the year			109	192,801		
	X - Negative reserve for treasury shares			401		110	2,271,412
В.	SUBORDINATED LIABILITIES					111	727,500
C.	TECHNICAL PROVISIONS						
	II - LIFE BUSINESS						
	1. Mathematical provisions	118	25,744,524				
	2. Premium provision from supplementary insurance	119	646				
	3. Provision for amounts payable	120	259,660				
	4. Provision for profit sharing and reversals	121	5,200				
	5. Other technical provisions	122	98,597			123	26,108,628
D.	TECHNICAL PROVISIONS WHERE THE INVESTMENT RISK IS BORNE BY POLICYHOLDERS AND INVESTMENTS ARISING FROM PENSION FUND MANAGEMENT						
	 Provisions relating to contracts connected to investment funds and market indices 			125	1,274,330		
	II - Provisions arising from pension fund management			126	6,087,096	127	7,361,426
		 to be carrie	d forward				36,468,966

Ап	ounts for the previous y	ear	
	281 502,943		
	282 259,368		
	283		
	284 100,589		
	285		
	500		
	287 1,387,822		
	288		
	289 (60,018)		
	501	290	2,190,703
		291	753,500
298 25,849,265			
299 675			
300 250,133			
301 5,909			
302 98,005		303	26,203,987
	305 1,139,935		
	306 4,644,464	307	5,784,398
to be carried forward			34,932,588

STATEMENT OF FINANCIAL POSITION - LIFE BUSINESS

LIABILITIES AND SHAREHOLDERS' EQUITY

			Amounts for the year				
		amount carri	ed forward				36,468,966
E.	PROVISIONS FOR RISKS AND CHARGES						
	1. Post-employment benefits and similar obligations			128			
	2. Provisions for taxes			129	2,886		
	3. Other provisions			130	19,015	131	21,90
F.	DEPOSITS RECEIVED FROM REINSURERS					132	6,755
G.	PAYABLES AND OTHER LIABILITIES						
	 Payables arising from direct insurance business, to: 						
	1. Insurance intermediaries	133	949				
	2. Insurance company current accounts	134					
	3. Policyholders for guarantee deposits and premiums	135	59				
	4. Guarantee funds in favour of the policyholders	136		137	1,008		
	II - Payables arising from reinsurance business, to:						
	1. Insurance and reinsurance companies	138	5,396				
	2. Reinsurance intermediaries	139		140	5,396		
	III - Bond loans			141			
	IV - Payables to banks and financial institutions			142			
	V - Collateralised payables			143			
	VI - Sundry loans and other financial payables			144	2,290		
	VII - Post-employment benefits			145	2,163		
	VIII - Other payables			145	1.0		
	1. Policyholders' tax due	146	207				
	2. Sundry tax payables	147	13,307				
	3. Social security charges payable	148	5,5 - 7				
	4. Sundry payables	149	24,173	150	37,687		
	IX - Other liabilities	- 		1,50	3/14 4/		
	1. Transitory reinsurance accounts	151					
	2. Commissions for premiums under collection	152	1,406				
	3. Sundry liabilities	153	185,173	154	186,579	155	235,123
	of which Account connecting the Non-Life business	902	7,060	104		-55	
H.	ACCRUALS AND DEFERRALS	502	,,= 30	1			
	1. Interest			156	22,918		
	2. Rental income			157	,510		
	3. Other accruals and deferrals			158		159	22,918
то	TAL LIABILITIES AND SHAREHOLDERS' EQUITY					160	36,755,662

Amounts for the previous yea						
amount carried forward		34,932,588				
		0 1100 1011				
	308					
	309 5,798	3				
	310 24,776					
		312 8,096				
313 1,590)					
314						
315 15						
316	317 1,742	2				
318 7,030)					
319	320 7,030)				
	321					
	322					
	323					
	324 3,038	3				
	325 2,95	1				
326 230)					
327 5,964	ļ.					
328						
329 67,602	2 330 73,79	7				
331						
332 1,262						
333 189,556		3 ₃₃₅ 279,376				
904 1 0,5 4	5					
	336 23,66	7				
	337					
	338	339 23,667				
		340 35,274,301				

Statement of breakdown of the profit (loss) for the year between the Non-Life business and the Life business

			Non-Life business	Life business		Total
Technical result		1	428,015	21 205,307	41	633,321
Gains on investments	+	2	991,757		42	991,757
Assets and financial charges	-	3	355,212		43	355,212
Share of profits on investments transferred from the Life business technical account	+			24 94,094	44	94,094
Share of profits on investments transferred to the Non-Life business technical account	_	5	455,511		45	455,511
Interim operating result		6	609,049	²⁶ 299,401	46	908,450
Other income	+	7	190,253	²⁷ 49,776	47	240,029
Other charges	-	8	274,626	28 74,562	48	349,188
Extraordinary income	+	9	64,194	²⁹ 3,059	49	67,253
Extraordinary expenses	-	10	40,092	30 21,334	50	61,426
Pre-tax profit (loss)		11	548,779	³¹ 256,339	51	805,117
Income tax for the year	-	12	117,096	³² 63,537	52	180,633
Profit (loss) for the year		13	431,683	³³ 192,801	53	624,484

Annex 4

Assets - Changes in the year in intangible assets (item B) and land and buildings (item C.I)

		Intangible assets B		Land and buildings C.I
Gross opening balance	+	1 2,833,318	31	1,532,937
Increases in the year	+	2 130,361	32	44,717
for: purchases or increases		3 127,717	33	
reversals of impairment losses		4	34	
write backs		5	35	
other changes		6 2,644	36	44,717
Decreases in the year	-	7 1,680	37	8,200
for: sales or decreases		8 1,680	38	8,200
write-downs		9	39	
other changes		10	40	
Gross closing balance (a)		11 2,961,999	41	1,569,454
Amortisation/depreciation:				
Opening balance	+	12 2,095,540	42	393,489
Increases in the year	+	13 117,774	43	36,689
for: amount of amortisation for the year		14 117,774	44	36,689
other changes		15	45	
Decreases in the year	-	16 1,680	46	1,574
for: decreases for disposals		17 1,680	47	1,574
other changes		18	48	
Closing balance amortisation/depreciation (b)		¹⁹ 2,211,633	49	428,604
Carrying amount (a - b)		20 750,366	50	1,140,849
Current value			51	1,353,128
Total write-backs		22	52	68,965
Total write-downs		23	53	95,848

Assets - Changes in the year in investments in group companies and other investees: shares and holdings (item C.II.1), bonds (item C.II.2) and loans (item C.II.3)

			Shares and holdings C.II.1		Bonds C.II.2		Loans C.II.3
Opening balance	+	1	3,779,981	21	32,327	41	345,136
Increases in the year:	+	2	741,893		38,057		508,000
for: purchases, subscriptions or lending		3	230,784	23	37,906	43	508,000
reversals of impairment losses		4	19	24	140	44	
write-backs		5					
other changes		6	511,090	26	11	46	
Decreases in the year	-	7	746,209	27		47	10,308
for: sales or repayments		8	11,784	28		48	2,308
write-downs		9	47,656	29		49	
other changes		10	686,770	30		50	8,000
Carrying amount		11	3,775,665	31	70,384	51	842,828
Current value		12	3,965,453	32	72,782	52	842,828
Total write-backs		13	40,783				
Total write-downs		14	1,041,782	34		54	129

Item C.II.2 includes

Listed bonds	61	68,884
Unlisted bonds	62	1,500
Carrying amount	63	70,384
of which convertible bonds	64	

Assets - Statement with information relating to investees (*)

Ord.		Listed	Business		
No.(**)	Type (1)	unlisted (2)	conducted	Name and registered office	Currency
2	а	L	2	Unipol Gruppo Spa-Bologna-IT	242
3	b	NL	9	Gruppo Una Spa-Milano-IT	242
4	b	NL	9	Unipolservice S.P.ATorino-IT	242
6	b	NL	1	Bim Vita Spa (Ex Vitasi)-Torino-IT	242
7	b	NL	9	Casa Di Cura Villa Donatello-Firenze-IT	242
8	b	NL	9	Centro Oncol. F.No Casa Di Cura In Liquidazione-Sesto Fiorentino-IT	242
9	b	NL	1	Ddor Novi Sad Ord Eur-Novi Sad-RS	242
12	b	NL	2	Finsai International Sa-Luxembourg-LU	242
13	b	NL	2	Unipolsai Nederland B.V. In Liquidatie-Amsterdam-NL	242
17	b	NL	1	Incontra Assicurazioni Spa (Ex Capitalia Ass.)-Milano-IT	242
21	b	NL	4	Nuove Iniziative Toscane Srl-Firenze-IT	242
26	С	NL	6	Unipolsai Investimenti Sgr (Ex Sai Investimenti)-Torino-IT	242
28	b	NL	8	Tenute Del Cerro S.P.A. (Ex Saiagricola)-Montepulciano (Si)-IT	242
31	b	NL	9	Unipolsai Servizi Previdenziali Srl-Firenze-IT	242
35	d	NL	2	Fin. PrivMilano-IT	242
39	e	NL	6	Acomea Sgr (Ex Sai Asset Management Sgr)-Milano-IT	242
40	e	NL	9	Compagnia Aerea Italiana Spa Ex Alitalia-Fiumicino-IT	242
41	e	NL	3	Banca Popolare Etica Scarl-Padova-IT	242
42	е	NL	9	Città Studi Spa -Biella-IT	242
46	e	NL	4	Ex Var Scs-Luxembourg-LU	242
48	e	NL	3	Banca Dell'Elba Credito Cooperativo-Portoferraio-IT	242
49	е	NL	9	Istituto Europeo Di Oncologia-Milano-IT	242
52	d	NL	7	Uci - Ufficio Centrale Italiano-Milano-IT	242
55	b	NL	4	Midi Srl-Bologna-IT	242
57	d	NL	9	Hotel Villaggio Cdm Spa In Liquidazione-Modena-IT	242
60	е	NL	1	Syneteristiki Insurance Sa-Atene-GR	242
61	e	NL	1	The Co-Operators Group Sa-Guelph-CA	242
62	e	NL	3	Banca Di Bologna Spa-Bologna-IT	242
64	e	NL	9	Cooptech Scarl-Roma-IT	242
65	e	NL	9	Fondazione Unipolis-Bologna-IT	242
66	e	NL	9	Inforcoop Scarl-Roma-IT	242
68	e	NL	7	Consorzio Energia Fiera District-Bologna-IT	242
69	b	NL	2	Unipolsai Finance Spa-Bologna-IT	242
70	e	NL	4	Euromilano Spa-Milano-IT	242
81	b	NL	9	Irma S.R.LBologna-IT	242

(*) The group companies and the other companies in which an interest is held directly, also via a trust company or a third party, must be listed. (**) The order number must be higher than "O"

(1) Type

4

a = Holding companies b = Subsidiaries c = Affiliates d = Associates e = Others (3) Business conducted1 = Insurance company2 = Financial company

3 = Bank

4 = Real Estate company

- 5 = Trust company
- 6 = Management company distributing mutual investment funds 7 = Consortium

(2) Enter L for securities traded on regulated markets and NL for the others

- 8 = Industrial company
- 9 = Other company or entity

(4) Amounts in original

(5) Specify the entire stake held

Share car	Share capital			Portion held (5)			
			Profit or loss				
Amount (4)	Number of shares	Shareholders' equity (***)	of the year (***) (4)	Direct %	Indirect %	Total %	
3,365,292,407	717,473,508			0.08		0.08	
37,817,599	37,817,599	64,689,827	25,255,798	100.00		100.00	
2,619,061	2,619,061	9,126,675	2,042,083	100.00		100.00	
11,500,000	11,500,000	26,792,831	2,764,326	50.00		50.00	
361,200	70,000	67,843,941	2,753,227	100.00		100.00	
182,000	350,000	9,498,242	250,350	100.00		100.00	
3,379,089,440	2,246,735	72,401,176	5,281,983	100.00		100.00	
100,000	401,566	114,169	(23,491)	63.85		63.85	
26,000,000	50,000,000	69,904,549	(1,302,840)	100.00		100.00	
3,913,588	3,913,588			49.00		49.00	
66,000,000	66,000,000	78,955,087	1,483,994	100.00		100.00	
104,000	200,000	2,224,357	207,347	100.00		100.00	
20,000	20,000	105,948,406	11,675,452	28.57		28.57	
4,600,000	577,500			8.66		8.66	
3,526,838	82,769,806,291			0.04		0.04	
92,235,308	1,756,863			0.15		0.15	
26,891,947	26,891,947			0.02		0.02	
2,846,689	46,175			1.73		1.73	
80,579,007	80,579,007			14.37		14.37	
522,578	1,024,663	1,793,027	199,230	38.29	0.10	38.39	
112,000,000	112,000,000	147,471,451	2,543,709	100.00		100.00	
7,907,924	26,359,747			18.73		18.73	
26,793,000	345,772			5.78		5.78	
44,419,798	860,182			0.09		0.09	
43,344	84			5.95		5.95	
258,230	1			100.00		100.00	
889,550	889,550			2.44		2.44	
33,000	14			6.67		6.67	
32,000,000	32,000,000	241,078,473	4,411,348	100.00		100.00	
1,356,582	87,492			14.86		14.86	
100,000	100,000	3,736,605	340,101	100.00		100.00	

(****) To be filled in only for subsidiaries and associates

Assets - Statement with information relating to investees (*)

		Listed	Business		
Ord. No.(**)	Type (1)	unlisted (2)		Name and registered office	Currency
82	e	NL	1	Tirrena Assicurazioni Spa-Roma-IT	242
83	d	NL	4	Garibaldi Sca-Luxembourg-LU	242
87	d	NL	4	Isola (Ex Hedf Isola)-Luxembourg-LU	242
94	b	NL	9	Unipoltech S.P.ABologna-IT	242
95	d	NL	4	Borsetto Srl-Torino-IT	242
97	d	NL	9	Funivie Del Piccolo San Bernardo Spa-La Thuile-IT	242
98	b	NL	9	Ital H&R SrI-Bologna-IT	242
99	b	NL	4	Marina Di Loano Spa-Loano (SV)-IT	242
100	b	NL	4	Meridiano Secondo Srl-Milano-IT	242
105	b	NL	1	Siat-Genova-IT	242
108	b	NL	9	Leithà Srl-Bologna-IT	242
110	b	NL	1	Linear Assicurazioni Spa-Bologna-IT	242
111	b	NL	1	Unisalute Spa-Bologna-IT	242
112	b	NL	1	Arca Vita Spa-Verona-IT	242
113	e	L	3	Bper Banca Spa-Modena-IT	242
114	с	NL	2	Unipolrec Spa-Bologna-IT	242
118	b	NL	9	Centri Medici Dyadea Srl-Bologna-IT	242
119	e	NL	4	Visconti Srl-Milano-IT	242
120	b	NL	9	Cambiomarcia Srl-Bologna-IT	242
122	b	NL	9	Unipolrental Spa-Reggio Emilia-IT	242
123	b	NL	9	Berebel S.P.ABologna-IT	242
124	e	NL	6	Nextalia Sgr Spa Cat. B-Milano-IT	242
125	b	NL	2	Unipolpay Spa-Bologna-IT	242
126	b	NL	9	Davinci Healthcare S.R.LMilano-IT	242
127	b	NL	9	I.Car Srl-Zola Predosa (BO)-IT	242
128	b	NL	4	Immobiliare C.S. Srl-Reggio Emilia-IT	242
129	b	NL	9	Unipolsai Motor Partner S.R.LZola Predosa (BO)-IT	242
130	b	NL	9	Tantosvago S.R.L. Società Benefit-Milano-IT	242
131	b	NL	7	Unipolassistance S.C.R.LTorino-IT	242
132	b	NL	9	Unipolhome Spa-Bologna-IT	242
133	b	NL	9	Welbee Spa-Bologna-IT	242
134	e	L	3	Banca Popolare Di Sondrio Spa-Sondrio-IT	242
135	d	NL	1	Cronos Vita Assicurazioni Spa-Milano-IT	242
136	b	NL	1	Ddor Re Ado-Novi Sad-RS	242
138	b	NL	9	Società E Salute Spa-Milano-IT	242

(*) The group companies and the other companies in which an interest is held directly, also via a trust company or a third party, must be listed. (***) The order number must be higher than "0"

(1) Type

a = Holding companies b = Subsidiaries c=Affiliates d = Associates e = Others

(2) Enter L for securities traded on regulated

markets and NL for the others

(3) Business conducted 1 = Insurance company 2 = Financial company 3 = Bank 4 = Real Estate company 5 = Trust company 6 = Management company distributing mutual investment funds

7=Consortium

- 8 = Industrial company
- 9 = Other company or entity

(4) Amounts in original

(5) Specify the entire stake held

Share capit	tal				Portion held (5)	
			Profit or loss			
Amount (4)	Number of shares	Shareholders' equity (***)	of the year (***) (4)	Direct %	Indirect %	Total %
17,850,000	35,000,000			11.14		11.14
5,000,000	5,000,000	93,212,241	4,424,042	100.00		100.00
1,769,660	1,769,660	1,721,008	(48,651)	44.93		44.93
10,713,416	6,121,952	14,745,277	1,407,497	23.55		23.55
13,312	13,312	251,363	45,808	100.00		100.00
5,536,000	5,536	79,570,299	799,849	100.00		100.00
2,000,000	2,000,000	319,714,339	8,427,991	100.00		100.00
38,000,000	38,000,000	69,258,582	6,281,053	94.69		94.69
100,000	100,000	2,516,588	781,594	100.00		100.00
19,300,000	19,300,000	132,054,758	7,712,956	100.00		100.00
78,028,566	78,028,566	273,387,899	81,000,361	98.99		98.99
208,279,080	34,713,180	375,407,852	39,337,805	63.39		63.39
2,104,315,691	1,415,850,518			9.32		9.32
290,122,715	290,122,715			14.76		14.76
5,649,335	5,649,335	12,206,147	(1,278,345)	100.00		100.00
11,000,000	11,000,000			7.60		7.60
250,000	250,000	1,045,956	(13,635,002)	100.00		100.00
31,244,899	31,244,899	163,023,023	26,205,538	80.01		80.01
120,000	120,000	1,344,133	(8,521,686)	100.00		100.00
1,025,000	1,025,000			4.88		4.88
27,350,000	27,350,000	23,512,260	(6,064,648)	100.00		100.00
286,242	286,242	7,305,973	(3,455,033)	77.06		77.06
300,000	300,000	22,738,121	1,156,535	100.00		100.00
100,000	100,000	12,678,844	616,947	100.00		100.00
10,000	10,000	2,227,294	1,562,810	100.00		100.00
163,546	163,546	6,338,102	1,120,378	75.00		75.00
516,000	516,000	3,083,639	441,059	96.05	3.95	100.00
200,000	200,000	7,349,022	(1,309,712)	100.00		100.00
200,000	200,000	320,648	(332,342)	100.00		100.00
1,360,157,331	453,385,777			9.51		9.51
60,000,000	60,000,000	238,908,016	13,912,531	22.50		22.50
575,550,000	50,000	5,517,599	(6,465)	100.00		100.00
2,423,893	1,509,247	1,481,626	5,734,439	100.00		100.00

(****) To be filled in only for subsidiaries and associates

Assets - Statement with information relating to investees (*)

		Listed	Business		
Ord. No.(**)	Type (1)	unlisted (2)	conducted	Name and registered office	Currency
139	b	NL	9	Tenute Del Cerro Wines Srl-Montepulciano (Si)-IT	242
140	b	NL	1	Unipolre Designated Activity Company-Dublino-IE	242

(*) The group companies and the other companies in which an interest is held directly, also via a trust company or a third party, must be listed.

(**) The order number must be higher than "0"

4

(1) Туре	(3) Business conducted	(4) Amounts in original
a = Holding companies	1 = Insurance company	
b = Subsidiaries	2 = Financial company	(5) Specify the entire stake held
c = Affiliates	3=Bank	
d = Associates	4 = Real Estate company	
e = Others	5 = Trust company	
	6 = Management company distributing mutual investment funds	
(2) Enter L for securities traded on regulated	7=Consortium	
markets and NL for the others	8 = Industrial company	

9 = Other company or entity

Share	capital				Portion held (5)	
			Profit or loss			
Amount (4)	Number of shares	Shareholders' equity (***)	of the year (***) (4)	Direct %	Indirect %	Total %
200,000	200,000	239,366	39,366	100.00		100.00

(****) To be filled in only for subsidiaries and associates

Assets - Statement of changes in investments in group companies and other investees: shares and holdings

							Increases in the year	
Ord.					ourchases	0.1		
No(1)	Type (2)		Name	Quantity	Value	Other increase		
2	a	D		500,000	2,576	1		
3	b	D	Gruppo Una Spa					
3	b	V	Gruppo Una Spa					
4	b	D	Unipolservice S.P.A.					
6	b	V	Bim Vita Spa (Ex Vitasi)					
7	b	D	Casa Di Cura Villa Donatello					
8	b	D	Centro Oncol. F.No Casa Di Cura In Liquidazione					
9	b	D	Ddor Novi Sad Ord Eur			1,00		
9	b	V	Ddor Novi Sad Ord Eur			4,01		
12	b	D	Finsai International Sa					
12	b	V	Finsai International Sa					
13	b	D						
13	b	V	Unipolsai Nederland B.V. In Liquidatie					
17	b	D	Incontra Assicurazioni Spa (Ex Capitalia Ass.)					
21	b	D	Nuove Iniziative Toscane Srl			1,10		
26	С	V						
28	b	D	Tenute Del Cerro S.P.A. (Ex Saiagricola)					
28	b	V	Tenute Del Cerro S.P.A. (Ex Saiagricola)					
31	b	D	Unipolsai Servizi Previdenziali Srl					
35	d	D	Fin. Priv.					
39	e	D	Acomea Sgr (Ex Sai Asset Management Sgr)					
39	e	V						
40	e	D	Compagnia Aerea Italiana Spa Ex Alitalia					
41	е	D	Banca Popolare Etica Scarl					
42	e	D	Città Studi Spa					
46	е	D	Ex Var Scs					
			Totals C.II.1		108,006	633,88		
	а		Holding companies		2,576			
	b		Subsidiaries		105,429	417,48		
	с		Affiliates					
	d		Associates			49,50		
	e		Others			166,88		
			Total D.I					
			Total D.II					

(1) It must match the one stated in Annex 6

(2) Type

4

- a = Holding companies b = Subsidiaries c = Affiliates
- d = Associates
- e=Others

(3) State:

- $D\ \ \,$ for the investments allocated to the Non-Life business (item C.II.1)
- $V_{\rm -}$ for the investments allocated to the Life business (item C.II.1)
- V1 for the investments allocated to the Life business (item D.1) V2 for the investments allocated to the Life business (item D.2)
- The interest, also when split, must be
- assigned the same order number

Decr	eases in the year		Carrying am	iount (4)		
For sales	For sales		, 0			
Quantity	Value	Other decreases	Quantity	Value	Cost	Current value
		2,296	556,950	2,861	2,861	2,896
			18,530,624	37,560	121,169	37,560
			19,286,975	34,673	121,785	34,673
			2,619,061	5,754	22,990	5,754
			5,750,000	9,923	9,923	9,923
			70,000	66,346	73,325	66,346
			350,000	8,900	84,365	8,900
			449,376	18,199	54,477	18,199
			1,797,359	72,790	217,891	72,790
			181,679			
			74,704			
		106,887				
		253,880				
2,652,000	11,784					
		1,636	50,000,000	70,003	236,913	70,003
			1,917,658	5,940	5,947	5,940
			61,509,359	66,569	76,606	66,569
			4,490,641	4,900	6,126	4,900
			200,000	762	2,046	762
			5,714	27,446	29,552	27,446
		35	21,007	175	265	175
		48	28,993	242	436	242
			29,589,882		50,000	
			2,600	138	138	138
			5,825	4	18	4
	11,784	734,425		3,775,665	4,817,447	3,965,453
		2,296		2,861	2,861	2,896
	11,784	732,025		3,128,695	3,981,755	3,128,695
				63,342	141,676	63,342
		22		80,632	87,446	80,632
		82		500,134	603,708	689,887

(4) Highlight with a (*) if measured using the equity method (for Type b and D only)

Assets - Statement of changes in investments in group companies and other investees: shares and holdings

				Increases in the year		
Ord.				Forp	ourchases	
No(1)	Type (2)	(3)	Name	Quantity	Value	Other increases
48	е	D	Banca Dell'Elba Credito Cooperativo			
49	e	D	Istituto Europeo Di Oncologia			
52	d	D	Uci - Ufficio Centrale Italiano			
55	b	D	Midi Srl			
57	d	D	Hotel Villaggio Cdm Spa In Liquidazione			
60	e	D	Syneteristiki Insurance Sa			
61	e	D	The Co-Operators Group Sa			
62	e	D	Banca Di Bologna Spa			
64	e	D	Cooptech Scarl			
65	e	D	Fondazione Unipolis			
66	e	D	Inforcoop Scarl			
68	е	D	Consorzio Energia Fiera District			
69	b	D	Unipolsai Finance Spa			
69	b	V	Unipolsai Finance Spa			
70	e	D	Euromilano Spa			
81	b	D	Irma S.R.L.			
82	e	D	Tirrena Assicurazioni Spa			
83	d	V	Garibaldi Sca			
87	d	V	Isola (Ex Hedf Isola)			
94	b	D	Unipoltech S.P.A.			
95	d	D	Borsetto Srl			
97	d	D	Funivie Del Piccolo San Bernardo Spa			
98	b	D	Ital H&R Srl			
99	b	D	Marina Di Loano Spa			
100	b	D	Meridiano Secondo Srl			15,000
105	b	D	Siat			
108	b	D	Leithà Srl			
110	b	D	Linear Assicurazioni Spa			
111	b	D	Unisalute Spa			
112	b	V	Arca Vita Spa			
113	е	D	Bper Banca Spa			
114	С	D	Unipolrec Spa			
114	С	V	Unipolrec Spa			
118	b	D	Centri Medici Dyadea Srl			
119	e	D	Visconti Srl			

(1) It must match the one stated in Annex 6

(2) Type

4

- a = Holding companies
- b = Subsidiaries
- c = Affiliates
- d = Associates e = Others
- e=others

(3) State:

- D for the investments allocated to the Non-Life business (item C.II.1)
- $V_{\rm -}$ for the investments allocated to the Life business (item C.II.1)
- $V\!\!1$ for the investments allocated to the Life business (item D.1)
- V2 for the investments allocated to the Life business (item D.2) The interest, also when split, must be
- assigned the same order number
- assigned the same order number

		ount (4)	Carrying amo		eases in the year	Decre
		0.0	, 0		(For sales
Current value	Cost	Value	Quantity	Other decreases	Value	Quantity
41	41	41	800			
11,881	19,170	11,881	11,581,062			
218	301	218	392,351			
141,527	141,527	141,527	112,000,000			
2,124	2,124	2,124	4,935,943			
1,232	1,232	1,232	20,000			
43	43	43	800			
4	4	4	5			
258	258	258	1			
	22		21,730			
2	2	2	1			
117,362	141,864	117,362	16,000,000			
117,362	135,822	117,362	16,000,000			
200	15,562	200	13,000			
100	980	100	100,000			
	21,175		3,900,000			
90,000	90,000	90,000	5,000,000			
773	3,868	773	795,065	22		
2,695	4,225	2,695	1,441,691			
172	418	172	13,312			
81,709	207,139	81,709	5,536			
322,160	343,519	322,160	2,000,000			
39,809	39,809	39,809	35,983,610			
100	100	100	100,000			
180,000	180,000	180,000	19,300,000			
745,000	745,000	745,000	77,242,993			
475,000	475,000	475,000	22,005,690			
424,010	320,450	311,445	131,975,560			
46,635	114,385	46,635	34,780,915			
10,766	21,345	10,766	8,029,607			
19,142	19,142	19,142	5,649,335			
413	836	413	836,310			

(4) Highlight with a (*) if measured using the equity method (for Type b and D only)

Assets - Statement of changes in investments in group companies and other investees: shares and holdings

				Increases in the year						
Ord.				For pu	ırchases					
No(1)	Type (2)	(3)	Name Quar	tity	Value	Other increases				
120	b	D	Cambiomarcia Srl			13,146				
122	b	D	Unipolrental Spa							
123	b	D	Berebel S.P.A.			5,000				
124	e	D	Nextalia Sgr Spa Cat. B							
125	b	D	Unipolpay Spa			8,400				
125	b	V	Unipolpay Spa			2,800				
126	b	D	Davinci Healthcare S.R.L.	49	3	6,000				
127	b	D	I.Car Srl			6,866				
128	b	D	Immobiliare C.S. Srl							
129	b	D	Unipolsai Motor Partner S.R.L.							
130	b	D	Tantosvago S.R.L. Società Benefit			5,300				
131	b	D	Unipolassistance S.C.R.L.	774	4					
132	b	D	Unipolhome Spa			4,000				
133	b	D	Welbee Spa			750				
134	e	D	Banca Popolare Di Sondrio Spa			111,477				
134	e	V	Banca Popolare Di Sondrio Spa			55,405				
135	d	V	Cronos Vita Assicurazioni Spa			49,500				
136	b	D	Ddor Re Ado			5,131				
138	b	D	Società E Salute Spa 1,509	247	105,422	5,000				
139	b	D	Tenute Del Cerro Wines Srl			186				
139	b	V	Tenute Del Cerro Wines Srl			14				
140	b	D	Unipolre Designated Activity Company			98,890				
140	b	V	Unipolre Designated Activity Company			234,887				

(1) It must match the one stated in Annex $\boldsymbol{6}$

(2) Type

- a = Holding companies b = Subsidiaries c = Affiliates
- d = Associates
- e=Others

(3) State:

 $D_{\rm -}$ for the investments allocated to the Non-Life business (item C.II.1)

V for the investments allocated to the Life business (item C.II.1) V1 for the investments allocated to the Life business (item D.1)

V2 for the investments allocated to the Life business (item D.1)

The interest, also when split, must be

assigned the same order number

Decrea	ses in the year		Carrying a	mount (4)		
For sales	1		, 0			
Quantity	Value	Other decreases	Quantity	Value	Cost	Current value
		30,948	250,000	1,046	31,994	1,046
		4,898	25,000,000	91,194	91,194	91,194
			120,000	15,120	15,120	15,120
			50,000	5,050	5,050	5,050
			20,512,500	28,913	28,913	28,913
			6,837,500	9,638	9,638	9,638
			220,576	14,236	14,236	14,236
			300,000	76,876	76,876	76,876
			100,000	12,620	12,620	12,620
			10,000	3,285	3,285	3,285
			122,659	21,228	21,228	21,228
			495,633	2,494	2,494	2,494
			200,000	9,520	9,520	9,520
			200,000	950	950	950
			28,816,000	111,477	111,477	163,083
			14,310,000	55,405	55,405	80,987
			13,500,000	49,500	49,500	49,500
			49,999	5,131	5,131	5,131
			1,509,247	110,422	110,422	110,422
			186,392	186	186	186
			13,608	14	14	14
		98,890				
		234,887				

(4) Highlight with a (*) if measured using the equity method (for Type b and D only)

Assets - Breakdown based on the use of other financial investments: shares and holdings, mutual investment fund units, bonds and other fixed-yield securities, mutual investment units and sundry financial investments (items C.III.1, 2, 3, 5, 7)

		Long-term u	se p	ortfolio		Short-term u	se po	ortfolio		То	tal	
I - Non-Life business	Car	rying amount	amount Current value		Carrying amount		Current value		Carrying amount			Current value
1. Shares and holdings in:	1	96,994	21	96,994	41	614,800	61	675,545	81	711,794	101	772,539
a) listed shares	2		22		42	564,649	62	625,394	82	564,649	102	625,394
b) unlisted shares	3	96,994	23	96,994	43	50,151	63	50,151	83	147,145	103	147,145
c) holdings	4		24		44		64		84		104	
2. Mutual investment fund units .	5	333,771	25	394,120	45	1,765,929	65	1,979,768	85	2,099,700	105	2,373,888
3. Bonds and other fixed-yield securities	6	4,533,585	26	4,220,222	46	2,121,239	66	2,159,929	86	6,654,824	106	6,380,151
a1) Listed government securities	7	2,660,081	27	2,411,945	47	474,228	67	480,593	87	3,134,308	107	2,892,538
a2) other listed securities	8	1,701,635	28	1,639,894	48	1,631,331	68	1,663,655	88	3,332,966	108	3,303,548
b1) unlisted government securities	9	82,209	29	83,413	49		69		89	82,209	109	83,413
b2) other unlisted securities	10	89,661	30	84,971	50	15,680	70	15,681	90	105,341	110	100,651
c) convertible bonds	11		31		51		71		91		111	
5. Mutual investment units	12		32		52		72		92		112	
7. Sundry financial investments	13		33		53	22,413	73	41,290	93	22,413	113	41,290

		· · · · · · · · · · · · · · · · · · ·										
		Long-term u	se po	rtfolio		Short-term u	se po	rtfolio		То	tal	
ll - Life business	Ca	rrying amount	C	Current value		Carrying amount		urrent value	Carrying amount		Current value	
1. Shares and holdings in:	121		141		161	582,309	181	659,995	201	582,309	221	659,995
a) listed shares	122		142		162	482,308	182	559,994	202	482,308	222	559,994
b) unlisted shares	123		143		163	100,001	183	100,001	203	100,001	223	100,001
c) holdings .	124		144		164		184		204		224	
2. Mutual investment fund units	125	28,347	145	27,822	165	2,845,909	185	3,075,824	205	2,874,257	225	3,103,647
3. Bonds and other fixed-yield securities	126	18,408,767	146	17,057,933	166	4,401,776	186	4,492,574	206	22,810,543	226	21,550,507
a1) Listed government securities	127	13,184,422	147	12,203,708	167	1,928,444	187	1,988,611	207	15,112,866	227	14,192,319
a2) other listed securities	128	4,901,164	148	4,532,649	168	2,455,401	188	2,486,032	208	7,356,565	228	7,018,681
b1) unlisted government securities	129	222,212	149	235,243	169		189		209	222,212	229	235,243
b2) other unlisted securities	130	100,970	150	86,333	170	17,931	190	17,931	210	118,901	230	104,265
c) convertible bonds	131		151		171		191		211		231	
5. Mutual investment units	132		152		172		192		212		232	
7. Sundry financial investments	133		153		173	1,027	193	1,307	213	1,027	233	1,307

Assets - Changes in the year in other financial investments with long-lived use: shares and holdings, mutual investment fund units, bonds and other fixed-yield securities, mutual investment units and sundry financial investments (items C.III.1, 2, 3, 5, 7)

			Shares and holdings C.III.1		Mutual investment fund units C.III.2	E	Bonds and other fixed- yield securities C.III.3		Mutual investment units C.III.5		Sundry financial investments C.III.7
Opening balance	+	1	98,757	21	242,352	41	22,953,162	81		101	
Increases in the year:	+	2	29,522	22	143,045	42	1,082,992	82		102	
for: purchases		3	1,495	23	137,186	43	674,108	83		103	
reversals of impairment losses		4		24		44		84		104	
transfers from the short-term portfolio		5		25		45	106,275	85		105	
other changes		6	28,027	26	5,859	46	302,609	86		106	
Decreases in the year:	-	7	31,285	27	23,278	47	1,093,802	87		107	
for: sales		8		28	1,062	48	953,966	88		108	
write-downs		9		29		49		89		109	
transfers to the short-term portfolio		10		30		50	57,416	90		110	
other changes		11	31,285	31	22,216	51	82,420	91		111	
Carrying amount		12	96,994	32	362,118	52	22,942,352	92		112	
Current value		13	96,994	33	421,942	53	21,278,155	93		113	

Annex10

Assets - Changes in the year in loans and bank deposits (items C.III.4, 6)

			Loans C.III.4	Bank deposits C.III.6
Opening balance	+	1	21,916	21 19,097
Increases in the year:	+	2	7,328	22
for: lending		3	7,328	
reversals of impairment losses		4		
other changes		5		
Decreases in the year:	-	6	7,770	26 9,733
for: repayments		7	7,193	
write-downs		8	577	
other changes		9		
Carrying amount		10	21,474	³⁰ 9,364

Assets - Statement of assets relating to benefits linked to investment funds and market indices (item D.I)

		Curr	ent valu	e	Acquisition cost			
		Year		Previous year		Year		Previous yea
I. Land and buildings	1		21		41		61	
II. Investments in group companies and other investees:								
1. Shares and holdings	2		22		42		62	
2. Bonds	3		23		43		63	
3. Loans	4		24		44		64	
III. Mutual investment fund units	5	1,024,036	25	880,991	45	899,866	65	860,699
IV. Other financial investments:								
1. Shares and holdings	6	4,784	26	566	46	4,908	66	444
2. Bonds and other fixed-yield securities	7	185,242	27	203,643	47	196,606	67	226,717
3. Bank deposits	8		28		48		68	
4. Sundry financial investments	9	223	29	341	49	223	69	34
V. Other assets	10	1,813	30	1,205	50	1,813	70	1,205
VI. Cash and cash equivalents	11	60,564	31	53,279	51	60,564	71	53,279
Payables and expenses	12	(2,331)	32	(90)	52	(2,331)	72	(90
	13		33		53		73	
Total	14	1,274,330	34	1,139,935	54	1,161,650	74	1,142,595

Annex 11/1

Annex11/2

INDEX LINKED

		Curr	ent value	9	Acqu	isition cost			
		Year		Previous year	Year	Previous year			
I. Land and buildings	1		21		41	61			
II. Investments in group companies and other investees:									
1. Shares and holdings	2		22		42	62			
2. Bonds	3		23		43	63			
3. Loans	4		24		44	64			
III. Mutual investment fund units	5		25		45	65			
IV. Other financial investments:									
1. Shares and holdings	6	281	26	281	46 380	66 281			
2. Bonds and other fixed-yield securities	7		27		47 1,004	67 1,103			
3. Bank deposits	8		28		48	68			
4. Sundry financial investments	9	223	29	341	49 223	69 341			
V. Other assets	10		30		50	70			
VI. Cash and cash equivalents	11		31		51	71			
	12		32		52	72			
	13		33		53	73			
Total	14	504	34	621	54 1,607	74 1,725			

UNIT LINKED

		Curr	ent va	lue		Acqu	isition o	ost
		Year		Previous year		Year		Previous year
I. Land and buildings	1		21		41		61	
II. Investments in group companies and other investees:								
1. Shares and holdings	2		22		42		62	
2. Bonds	3		23		43		63	
3. Loans	4		24		44		64	
III. Mutual investment fund units	5	1,024,036	25	880,991	45	899,866	65	860,699
IV. Other financial investments:								
1. Shares and holdings	6	4,503	26	286	46	4,528	66	164
2. Bonds and other fixed-yield securities	7	185,242	27	203,643	47	195,603	67	225,614
3. Bank deposits	8		28		48		68	
4. Sundry financial investments	9		29		49		69	
V. Other assets	10	1,813	30	1,205	50	1,813	70	1,205
VI. Cash and cash equivalents	11	60,564	31	53,279	51	60,564	71	53,279
Payables and expenses	12	(2,331)	32	(90)	52	(2,331)	72	(90)
	13		33		53		73	
Total	14	1,273,827	34	1,139,313	54	1,160,043	74	1,140,871

Assets - Statement of assets arising from pension fund management (item D.II)

		Curren	9		Acquisit	tion cost		
		Year		Previous year		Year		Previous year
I. Investments in group companies and other investees:								
1. Shares and holdings	1		21		41		61	
2. Bonds	2		22		42		62	
II. Other financial investments:								
1. Shares and holdings	3	132,458	23	116,562	43	107,401	63	106,671
2. Bonds and other fixed-yield securities	4	5,110,668	24	3,805,336	44	4,596,098	64	4,120,864
3. Mutual investment fund units	5	634,452	25	540,917	45	577,344	65	537,761
4. Bank deposits	6		26		46		66	
5. Sundry financial investments	7		27		47		67	
III. Other assets	8	69,412	28	78,648	48	48,593	68	78,648
IV. Cash and cash equivalents	9	155,525	29	108,747	49	137,134	69	108,747
Securities to be settled, payables and sundry liabilities	10	(15,420)	30	(5,746)		(9,366)	70	(5,746)
	11		31		51		71	
Total	12	6,087,096	32	4,644,464	52	5,457,205	72	4,946,946

UNIPOLSAI PREVIDENZA FPA

		Curren	tvalue	Acquisition cost				
		Curren	t value	Acquisi	lion cost			
		Year	Previous year	Year	Previous year			
I. Investments in group companies and other investees:								
1. Shares and holdings	1		21	41	61			
2. Bonds	2		22	42	62			
II. Other financial investments:								
1. Shares and holdings	3	132,458	23 116,562	43 107,401	63 106,671			
2. Bonds and other fixed-yield securities	4	409,605	24 374,929	44 432,746	64 426,413			
3. Mutual investment fund units	5	326,443	25 304,075	45 309,004	65 310,837			
4. Bank deposits	6		26	46	66			
5. Sundry financial investments	7		27	47	67			
III. Other assets	8	8,053	28 19,310	48 8,053	68 19,310			
IV. Cash and cash equivalents	9	25,058	29 19,092	49 25,058	69 19,092			
Securities to be settled, payables and sundry liabilities	10	(1,217)	30 (794)	50 (1,217)	70 (794)			
	11		31	51	71			
Total	12	900,399	₃₂ 833,173	₅₂ 881,044	72 881,529			

Annex 12

Annex 12/08

ARCO

	Current value				Acquisition cost		
		Year	Previous yea	r	Year		Previous year
I. Investments in group companies and other investees:							
1. Shares and holdings	1		21	41		61	
2. Bonds	2		22	42		62	
II. Other financial investments:							
1. Shares and holdings	3		23	43		63	
2. Bonds and other fixed-yield securities	4	97,000	24 82,36	1 44	101,406	64	91,566
3. Mutual investment fund units	5	3,393	25 3,094	45	2,871	65	3,040
4. Bank deposits	6		26	46		66	
5. Sundry financial investments	7		27	47		67	
III. Other assets	8	1,146	28 1,749	48	1,146	68	1,749
IV. Cash and cash equivalents	9	2,429	29 2,67	l ₄₉	2,429	69	2,671
Securities to be settled, payables and sundry liabilities	10	(16)	30 33	50	(16)	70	33
	11		31	51		71	
Total	12	103,951	32 89,909	52	107,836	72	99,059

ALIFOND

١.

Current value Acquisition cost Year Previous year Year Previous year Investments in group companies and other investees: 1. Shares and holdings 41 61 2. Bonds 22 42 62 2 II. Other financial investments: 1. Shares and holdings 63 43 198,317 180,302 204,207 2. Bonds and other fixed-yield securities 195,099 44 64 4 3. Mutual investment fund units 21,753 14,371 20,985 65 15,138 45 5 4. Bank deposits 6 26 46 66 5. Sundry financial investments 47 67 III. Other assets 2,361 3,105 2,361 68 3,105 8 48 28 IV. Cash and cash equivalents 4,035 10,749 4,035 10,749 69 9 29 49 Securities to be settled, payables and sundry liabilities (281) (329) (329) (281) 10 70 50 11 51 208,246 52 Total 226,136 32 231,259 72 223,810 12

4

Tables appended to the Notes to the Financial Statements

Annex 12/11

BYBLOS

	Current value				Acquisition cost			
		Year		Previous year		Year		Previous year
I. Investments in group companies and other investees:								
1. Shares and holdings	1		21		41		61	
2. Bonds	2		22		42		62	
II. Other financial investments:								
1. Shares and holdings	3		23		43		63	
2. Bonds and other fixed-yield securities	4	171,398	24	176,301	44	177,453	64	187,133
3. Mutual investment fund units	5	11,606	25	12,317	45	10,640	65	11,919
4. Bank deposits	6		26		46		66	
5. Sundry financial investments	7		27		47		67	
III. Other assets	8	2,523	28	3,186	48	2,523	68	3,186
IV. Cash and cash equivalents	9	19,845	29	732	49	19,845	69	732
Securities to be settled, payables and sundry liabilities	10	(366)	30	(363)	50	(366)	70	(363)
	11		31		51		71	
Total	12	205,007	32	192,174	52	210,096	72	202,607

TELEMACO

	Current value			Acquisition cost		
		Year	Previous year	Year		Previous year
I. Investments in group companies and other investees:						
1. Shares and holdings	1		21	41	61	
2. Bonds	2		22	42	62	
II. Other financial investments:						
1. Shares and holdings	3		23	43	63	
2. Bonds and other fixed-yield securities	4	130,333	24 113,293	44 132,897	64	123,659
3. Mutual investment fund units	5	10,568	25 8,144	45 9,434	65	8,519
4. Bank deposits	6		26	46	66	
5. Sundry financial investments	7		27	47	67	
III. Other assets	8	1,547	28 2,702	48 1,547	68	2,702
IV. Cash and cash equivalents	9	7,999	29 2,706	49 7,999	69	2,706
Securities to be settled, payables and sundry liabilities	10	(118)	30 (103)	50 (118)	70	(103)
	11		31	51	71	
Total	12	150,328	₃₂ 126,743	₅₂ 151,758	72	137,483

Annex 12/16

FONDAPI

		Curren	t value		Acquisition cost		
		Year	Previous yea	r	Year		Previous year
I. Investments in group companies and other investees:							
1. Shares and holdings	1		21	41		61	
2. Bonds	2		22	42		62	
II. Other financial investments:							
1. Shares and holdings	3		23	43		63	
2. Bonds and other fixed-yield securities	4	121,102	24 111,90	1 44	119,077	64	120,001
3. Mutual investment fund units	5	9,052	25 7,55	2 45	6,190	65	6,190
4. Bank deposits	6		26	46		66	
5. Sundry financial investments	7		27	47		67	
III. Other assets	8	1,235	28 2,02	9 48	1,235	68	2,029
IV. Cash and cash equivalents	9	1,768	29 5	7 49	1,768	69	57
Securities to be settled, payables and sundry liabilities	10	(563)	30 (53) 50	(563)	70	(531)
	11		31	51		71	
Total	12	132,595	32 121,00	3 52	127,708	72	127,746

FONTE

		Curren	t value	Acquisition cost			
		Year	Previous year	Year	Previous year		
I. Investments in group companies and other investees:							
1. Shares and holdings	1		21	41	61		
2. Bonds	2		22	42	62		
II. Other financial investments:							
1. Shares and holdings	3		23	43	63		
2. Bonds and other fixed-yield securities	4	714,365	24 634,702	44 751,464	64 719,519		
3. Mutual investment fund units	5	109,682	25 101,021	45 101,319	65 89,185		
4. Bank deposits	6		26	46	66		
5. Sundry financial investments	7		27	47	67		
III. Other assets	8	8,649	28 14,592	48 8,649	68 14,592		
IV. Cash and cash equivalents	9	18,215	29 23,615	49 18,215	69 23,615		
Securities to be settled, payables and sundry liabilities	10	(939)	30 (1,133)	50 (939)	70 (1,133)		
	11		31	51	71		
Total	12	849,971	32 772,797	₅₂ 878,708	72 845,778		

Tables appended to the Notes to the Financial Statements

PERSEO SIRIO GAR.

			T			
	Current value			Acquisit	tion cost	
		Year	Previous year	Year	Previous year	
I. Investments in group companies and other investees:						
1. Shares and holdings	1		21	41	61	
2. Bonds	2		22	42	62	
II. Other financial investments:						
1. Shares and holdings	3		23	43	63	
2. Bonds and other fixed-yield securities	4	330,063	24 235,178	44 335,554	64 248,550	
3. Mutual investment fund units	5	12,450	25 5,328	45 10,841	₆₅ 5,061	
4. Bank deposits	6		26	46	66	
5. Sundry financial investments	7		27	47	67	
III. Other assets	8	3,475	28 3,415	48 3,475	68 3,415	
IV. Cash and cash equivalents	9	17,321	29 15,249	49 17,321	69 15,249	
Securities to be settled, payables and sundry liabilities	10	(716)	30 (200)	50 (716)	70 (200)	
	11		31	51	71	
Total	12	362,593	32 258,970	₅₂ 366,476	72 272,074	

F.DO PENS. PREV. COOPERATIVA GAR.

		Current value			Acquisition cost		
		Year	Previous year	· Yea	r	Previous year	
I. Investments in group companies and other investees:							
1. Shares and holdings	1		21	41	61		
2. Bonds	2		22	42	62		
II. Other financial investments:							
1. Shares and holdings	3		23	43	63		
2. Bonds and other fixed-yield securities	4	459,083	24 437,065	i 44 449,02	5 64	454,167	
3. Mutual investment fund units	5		25	45	65		
4. Bank deposits	6		26	46	66		
5. Sundry financial investments	7		27	47	67		
III. Other assets	8	1,790	28 3,463	48 1,79	D 68	3,463	
IV. Cash and cash equivalents	9	680	29 368	49 68	D 69	368	
Securities to be settled, payables and sundry liabilities	10	(626)	30 (583)	50 (626) 70	(583)	
	11		31	51	71		
Total	12	460,926	32 440,313	52 450,86	3 72	457,415	

Annex 12/21

Annex 12/23

F.DO PENS CARIPLO GAR.

		Curren	t value	Acquisition cost		
		Year	Previous year	Year		Previous year
I. Investments in group companies and other investees:						
1. Shares and holdings	1		21	41	61	
2. Bonds	2		22	42	62	
II. Other financial investments:						
1. Shares and holdings	3		23	43	63	
2. Bonds and other fixed-yield securities	4	6,387	24 5,849	44 6,382	64	6,098
3. Mutual investment fund units	5	262	25 263	45 224	65	274
4. Bank deposits	6		26	46	66	
5. Sundry financial investments	7		27	47	67	
III. Other assets	8	30	28 69	48 30	68	69
IV. Cash and cash equivalents	9	27	29 101	49 27	69	101
Securities to be settled, payables and sundry liabilities	10	(11)	30 (10)	50 (11)	70	(10)
	11		31	51	71	
Total	12	6,696	32 6,271	52 6,653	72	6,531

F.DO PENS. MEDIAFOND GAR.

		Current	t value	Acquisit	ion cost
		Year	Previous year		Previous year
I. Investments in group companies and other investees:					
1. Shares and holdings	1		21	41	61
2. Bonds	2		22	42	62
II. Other financial investments:					
1. Shares and holdings	3		23	43	63
2. Bonds and other fixed-yield securities	4	5,521	24 4,875	44 5,432	64 5,343
3. Mutual investment fund units	5	197	25 218	45 162	65 212
4. Bank deposits	6		26	46	66
5. Sundry financial investments	7		27	47	67
III. Other assets	8	46	28 70	48 46	68 70
IV. Cash and cash equivalents	9	98	29 9	49 98	69 9
Securities to be settled, payables and sundry liabilities	10	(5)	30 (5)	50 (5)	70 (5)
	11		31	51	71
Total	12	5,858	32 5,167	52 5,734	72 5,630

Annex 12/25

F.DO PENS. PREVEDI SICUREZZA GAR

			A 1.444			
		Curren	t value	Acquisition cost		
		Year	Previous year	Year	Previous year	
I. Investments in group companies and other investees:						
1. Shares and holdings	1		21	41	61	
2. Bonds	2		22	42	62	
II. Other financial investments:						
1. Shares and holdings	3		23	43	63	
2. Bonds and other fixed-yield securities	4	156,765	24 126,526	44 161,783	64 137,524	
3. Mutual investment fund units	5	6,377	25 4,666	45 5,633	65 4,845	
4. Bank deposits	6		26	46	66	
5. Sundry financial investments	7		27	47	67	
III. Other assets	8	1,470	28 2,280	48 1,470	68 2,280	
IV. Cash and cash equivalents	9	8,131	29 4,539	49 8,131	69 4,539	
Securities to be settled, payables and sundry liabilities	10	(82)	30 (66)	50 (82)	70 (66)	
	11		31	51	71	
Total	12	172,660	₃₂ 137,944	52 176,934	72 149,122	

F.DO PENS. AGRIFONDO GAR

		Current value			Acquisition cost		
					1		
		Year	Previous year	Year	Previous year		
I. Investments in group companies and other investees:							
1. Shares and holdings	1		21	41	61		
2. Bonds	2		22	42	62		
II. Other financial investments:							
1. Shares and holdings	3		23	43	63		
2. Bonds and other fixed-yield securities	4	90,744	24 70,945	44 92,493	64 77,740		
3. Mutual investment fund units	5	2,962	25 3,010	45 2,388	65 2,797		
4. Bank deposits	6		26	46	66		
5. Sundry financial investments	7		27	47	67		
III. Other assets	8	915	28 1,483	48 915	68 1,483		
IV. Cash and cash equivalents	9	242	29 11,511	49 242	69 11,511		
Securities to be settled, payables and sundry liabilities	10	(78)	30 (76)	50 (78)	70 (76)		
	11		31	51	71		
Total	12	94,786	32 86,873	₅₂ 95,960	72 93,454		

Annex 12/28

Annex 12/29

231

F.DO PENS. CONCRETO GAR.

		Curren	it value		Acquisition cost			
		Year		Previous year		Year		Previous year
I. Investments in group companies and other investees:								
1. Shares and holdings	1		21		41		61	
2. Bonds	2		22		42		62	
II. Other financial investments:								
1. Shares and holdings	3		23		43		63	
2. Bonds and other fixed-yield securities	4	29,863	24	27,242	44	30,637	64	29,879
3. Mutual investment fund units	5	1,503	25	1,137	45	1,330	65	1,163
4. Bank deposits	6		26		46		66	
5. Sundry financial investments	7		27		47		67	
III. Other assets	8	395	28	626	48	395	68	626
IV. Cash and cash equivalents	9	1,669	29	589	49	1,669	69	589
Securities to be settled, payables and sundry liabilities	10	(49)	30	(24)	50	(49)	70	(24)
	11		31		51		71	
Total	12	33,382	32	29,571	52	33,981	72	32,234

F.DO PENS. ESPERO GAR.

		Curren	t value		Acquisition cost		
		Year	Previous y	rear	Year		Previous year
I. Investments in group companies and other investees:							
1. Shares and holdings	1		21	41		61	
2. Bonds	2		22	42		62	
II. Other financial investments:							
1. Shares and holdings	3		23	43		63	
2. Bonds and other fixed-yield securities	4	236,669	24 210,	349 44	242,040	64	228,694
3. Mutual investment fund units	5	10,885	25 8	774 45	9,544	65	9,043
4. Bank deposits	6		26	46		66	
5. Sundry financial investments	7		27	47		67	
III. Other assets	8	3,252	28 4,	893 48	3,252	68	4,893
IV. Cash and cash equivalents	9	1,186	29 2	610 ₄₉	1,186	69	2,610
Securities to be settled, payables and sundry liabilities	10	(192)	30 (*	86) ₅₀	(192)	70	(186)
	11		31	51		71	
Total	12	251,801	₃₂ 226,	439 52	255,830	72	245,053

Annex 12/30

Tables appended to the Notes to the Financial Statements

F.DO PENS. GR. BANCO POP GAR.

		Curren	t value		Acquisition cost			
		Year		Previous year		Year		Previous year
I. Investments in group companies and other investees:								
1. Shares and holdings	1		21		41		61	
2. Bonds	2		22		42		62	
II. Other financial investments:								
1. Shares and holdings	3		23		43		63	
2. Bonds and other fixed-yield securities	4	427,944	24	408,398	44	436,197	64	442,918
3. Mutual investment fund units	5	20,099	25	18,267	45	17,568	65	18,808
4. Bank deposits	6		26		46		66	
5. Sundry financial investments	7		27		47		67	
III. Other assets	8	6,137	28	9,607	48	6,137	68	9,607
IV. Cash and cash equivalents	9	5,604	29	4,585	49	5,604	69	4,585
Securities to be settled, payables and sundry liabilities	10	(401)	30	(394)	50	(401)	70	(394)
	11		31		51		71	
Total	12	459,383	32	440,462	52	465,105	72	475,524

F.DO PENS. UBI LINEA A GARANZIA

Current value Acquisition cost Year Previous year Year Previous year Investments in group companies and other investees: 1. Shares and holdings 41 61 21 2. Bonds 22 42 62 2 II. Other financial investments: 1. Shares and holdings 63 3 23 43 2. Bonds and other fixed-yield securities 22,120 23,213 24 64 4 44 1,825 3. Mutual investment fund units 1,780 5 65 25 45 4. Bank deposits 6 66 26 46 5. Sundry financial investments 7 27 47 67 III. Other assets 242 242 8 28 48 68 IV. Cash and cash equivalents 1,056 1,056 9 29 49 69 Securities to be settled, payables and sundry liabilities (38) (38) 10 30 50 70 11 31 71 51 Total 25,160 52 26,298 12 32 72

Annex 12/33

F.DO ISTITUTO SAN PAOLO GAR.

		Current value			Acquisition cost			
		Year	Previo	us year		Year		Previous year
I. Investments in group companies and other investees:								
1. Shares and holdings	1		21		41		61	
2. Bonds	2		22		42		62	
II. Other financial investments:								
1. Shares and holdings	3		23		43		63	
2. Bonds and other fixed-yield securities	4	596,693	24 4	438,410	44	590,792	64	454,217
3. Mutual investment fund units	5	57,269	25	26,509	45	55,394	65	27,659
4. Bank deposits	6		26		46		66	
5. Sundry financial investments	7		27		47		67	
III. Other assets	8	3,154	28	4,314	48	3,154	68	4,314
IV. Cash and cash equivalents	9	19,393	29	8,245	49	19,393	69	8,245
Securities to be settled, payables and sundry liabilities	10	(1,973)	30	(737)	50	(1,973)	70	(737)
	11		31		51		71	
Total	12	674,536	32	476,741	52	666,760	72	493,699

F.DO PENS. GOMMAPLASTICA GAR.

		Curren	t value	Acquisition cost		
		Year	Previous year	Year		Previous year
I. Investments in group companies and other investees:						
1. Shares and holdings	1		21	41	61	
2. Bonds	2		22	42	62	
II. Other financial investments:						
1. Shares and holdings	3		23	43	63	
2. Bonds and other fixed-yield securities	4	170,374	24 144,590	44 167,992	64	149,131
3. Mutual investment fund units	5	9,327	25 20,392	45 8,601	65	21,247
4. Bank deposits	6		26	46	66	
5. Sundry financial investments	7		27	47	67	
III. Other assets	8	1,203	28 1,514	48 1,203	68	1,514
IV. Cash and cash equivalents	9	3,037	29 264	49 3,037	69	264
Securities to be settled, payables and sundry liabilities	10	(651)	30 (257)	50 (651)	70	(257)
	11		31	51	71	
Total	12	183,289	32 166,503	52 180,181	72	171,900

Annex 12/34

F.DO PENS. PEGASO GAR.

4

		Curren	t value	Acquisition cost		
		Year	Previous year	Year	Previous year	
I. Investments in group companies and other investees:						
1. Shares and holdings	1		21	41	61	
2. Bonds	2		22	42	62	
II. Other financial investments:						
1. Shares and holdings	3		23	43	63	
2. Bonds and other fixed-yield securities	4	161,780	24	44 158,522	64	
3. Mutual investment fund units	5	6,092	25	45 5,216	65	
4. Bank deposits	6		26	46	66	
5. Sundry financial investments	7		27	47	67	
III. Other assets	8	1,213	28	48 1,213	68	
IV. Cash and cash equivalents	9	397	29	49 397	69	
Securities to be settled, payables and sundry liabilities	10	(1,034)	30	50 (1,034)	70	
	11		31	51	71	
Total	12	168,449	32	52 164,315	72	

F.DO PENS. FONDEMAIN GAR.

		Curren	t value	Acquisition cost		
		Year	Previous year	Year	Previous year	
I. Investments in group companies and other investees:						
1. Shares and holdings	1		21	41	61	
2. Bonds	2		22	42	62	
II. Other financial investments:						
1. Shares and holdings	3		23	43	63	
2. Bonds and other fixed-yield securities	4	29,778	24	44 29,003	64	
3. Mutual investment fund units	5	1,207	25	45 1,034	65	
4. Bank deposits	6		26	46	66	
5. Sundry financial investments	7		27	47	67	
III. Other assets	8	117	28	48 117	68	
IV. Cash and cash equivalents	9	90	29	49 90	69	
Securities to be settled, payables and sundry liabilities	10	(188)	30	50 (188)	70	
	11		31	51	71	
Total	12	31,004	32	₅₂ 30,056	72	

Annex 12/36

F.DO PENS. FOPEN GAR.

		Curren	t value	Acquisition cost				
		Year	Previous year	Year	Previous year			
I. Investments in group companies and other investees:								
1. Shares and holdings	1		21	41	61			
2. Bonds	2		22	42	62			
II. Other financial investments:								
1. Shares and holdings	3		23	43	63			
2. Bonds and other fixed-yield securities	4	232,258	24	44 226,576	64			
3. Mutual investment fund units	5	10,391	25	45 9,542	65			
4. Bank deposits	6		26	46	66			
5. Sundry financial investments	7		27	47	67			
III. Other assets	8	1,826	28	48 1,826	68			
IV. Cash and cash equivalents	9	1,172	29	49 1,172	69			
Securities to be settled, payables and sundry liabilities	10	(1,387)	30	50 (1,387)	70			
	11		31	51	71			
Total	12	244,260	32	52 237,730	72			

F.DO PENS. PREVAER GAR.

		Curren	t value	Acquisition cost		
		Year	Previous year	Year	Previous year	
I. Investments in group companies and other investees:						
1. Shares and holdings	1		21	41	61	
2. Bonds	2		22	42	62	
II. Other financial investments:						
1. Shares and holdings	3		23	43	63	
2. Bonds and other fixed-yield securities	4	80,037	24	44 77,622	64	
3. Mutual investment fund units	5	2,933	25	45 2,762	65	
4. Bank deposits	6		26	46	66	
5. Sundry financial investments	7		27	47	67	
III. Other assets	8	525	28	48 525	68	
IV. Cash and cash equivalents	9	107	29	49 107	69	
Securities to be settled, payables and sundry liabilities	10	(468)	30	50 (468)	70	
	11		31	51	71	
Total	12	83,134	32	₅₂ 80,549	72	

Annex 12/38

Annex 12/40

F.DO PENS. FONCHIM GAR.

		Curren	t value	Acquisition cost			
		Year	Previous year	Year	Previous year		
I. Investments in group companies and other investees:							
1. Shares and holdings	1		21	41	61		
2. Bonds	2		22	42	62		
II. Other financial investments:							
1. Shares and holdings	3		23	43	63		
2. Bonds and other fixed-yield securities	4	254,590	24	44 252,169	64		
3. Mutual investment fund units	5		25	45	65		
4. Bank deposits	6		26	46	66		
5. Sundry financial investments	7		27	47	67		
III. Other assets	8	18,352	28	48 18,352	68		
IV. Cash and cash equivalents	9	17,022	29	49 17,022	69		
Securities to be settled, payables and sundry liabilities	10	(4,011)	30	50 (4,011)	70		
	11		31	51	71		
Total	12	285,953	32	₅₂ 283,532	72		

Liabilities - Non-Life business - Changes in the year in premium provision (item C.I.1) and claims provision (item C.I.2)

Туре		Year	Previous year		Change
Premium provision:					
Provision for unearned premiums	1	3,178,498	11 3,076,725	21	101,773
Provision for unexpired risks	2	15,695	12 23,124	22	(7,428)
Carrying amount	3	3,194,193	13 3,099,84 8	23	94,345
Claims provision:					
Provision for compensations and direct expenses	4	9,661,658	14 8,191,066	24	1,470,593
Provision for settlement expenses	5	650,299	15 612,063	25	38,236
Provision for claims incurred but not reported	6	1,065,123	16 1,060,884	26	4,239
Carrying amount	7	11,377,081	¹⁷ 9,864,013	27	1,513,068

Annex14

Liabilities - Changes in the year in mathematical provision (item C.II.1) and provision for profit sharing and reversals (item C.II.4)

Туре		Year	Previous year		Change
Mathematical provision for pure premiums	1	25,454,924	11 25,554,230	21	(99,306)
Premiums carried forward	2	84,532	12 86,757	22	(2,226)
Mortality risk provision .	3	9,187	13 13,180	23	(3,993)
Supplementing provisions	4	195,881	14 195,097	24	783
Carrying amount	5	25,744,524	¹⁵ 25,849,265	25	(104,741)
Provision for profit sharing and reversals	6	5,200	16 5,909	26	(709)

Annex 15

Liabilities - Changes in the year in provisions for risks and charges (item E) and post-employment benefits (item G.VII)

			Provisions for pensions and similar obligations		Provisions for taxes		Other provisions		Post-employment benefits
Opening balance	4	+ 1	1,409	11	27,909	21	538,843	31	39,737
Provisions in the year	4	2	314	12	40	22	15,906	32	37,168
Other increases	4	+ 3		13		23	315	33	212
Uses in the year	-	4	170	14	14,480	24	84,169	34	50,395
Other decreases	-	5		15		25	7,141	35	114
Carrying amount		6	1,553	16	13,469	26	463,753	36	26,608

Details of assets and liabilities relating to Group companies and other investees

I: Assets

		Holding										
		companies		Subsidiaries		Affiliates		Associates		Others		Total
Shares and holdings	1	2,861	2	3,128,695	3	63,342	4	80,632	5	500,134	6	3,775,665
Bonds	7		8		9		10		11	70,384	12	70,384
Loans	13		14	836,813	15		16	6,015	17		18	842,828
Mutual investment units	19		20		21		22		23		24	
Bank deposits	25		26		27		28		29	9,364	30	9,364
Sundry financial investments	31		32		33		34		35		36	
Deposits with ceding companies	37		38	251,697	39		40		41		42	251,697
Investments relating to benefits linked to investment funds and market indices	43		44		45		46		47		48	
Investments arising from pension fund												
management	49		50		51		52		53		54	
Receivables relating to direct insurance business	55		56	20,156	57		58	3	59	49,904	60	70,064
Receivables relating to reinsurance business	61		62	4,375	63		64		65		66	4,375
Other receivables	67	18,594	68	59,500	69	2,694	70	3,694	71	23,479	72	107,961
Bank deposits and post office accounts	73		74		75		76		77	528,358	78	528,358
Sundry assets	79	9	80		81		82		83	10,927	84	10,936
Total	85	21,464	86	4,301,236	87	66,036	88	90,345	89	1,192,549	90	5,671,631
of which subordinated assets	91		92		93		94		95		96	

II: Liabilities

	Holding		A COltanta a	A	0.1	Tatal
	companies	Subsidiaries	Affiliates	Associates	Others	Total
Subordinated liabilities	97	98	99	100	101	102
Deposits received from reinsurers	103	104	105	106	107	108
Payables arising from						
direct insurance business	109	110 221	111	112	113 5,714	114 5,935
Payables arising from						
reinsurance business	115	116 4,419	117	118	119	120 4,419
Payables to banks and financial institutions	121	122	123	124	125	126
Collateralised payables	127	128	129	130	131	132
Other loans and other financial payables	133	134	135	136	137	138
Sundry payables	139 52,856	140 42,626	141 24	142	143 1,768	144 97,274
Sundry liabilities	145 12,322	146 30,413	147 5	148	149 3,763	150 46,503
Total	151 65,178	152 77,679	153 29	154	155 11,245	156 154,131

Information on "guarantees, commitments and other memorandum accounts"

		•	
		Year	Previous year
I. Guarantees given:			
a) sureties and endorsements given in the interest of		C	
holding companies, subsidiaries and affiliates	1	6,137 3	47,951
b) sureties and endorsements given in the interest of associates and other investees	2	1,091,121 ₃	2
c) sureties and endorsements given in the interest of third parties	3	13,129 3	3 13,129
d) other personal guarantee given in the interest of holding companies, subsidiaries and affiliates	4	3	4
e) other personal guarantee given in the interest of associates and other investees	5	3	5 300
f) other personal guarantees given in the interest of third parties	6	281 3	6 281
g) collateral for bonds of holding companies, subsidiaries and affiliates	7	3	7
h) collateral for bonds of associates and other investees	8	3	8
i) collateral for bonds of third parties	9	357 з	9 357
l) guarantees given for company bonds	10	247,463 4	155,938
m) assets deposited for inwards reinsurance operations	11	2,008 4	1,772
Total	12	1,360,496 4	2 219,728
II. Guarantees received:			
a) group companies, associates and other investees	13	2,800 4	3
b) third parties	14	115,200 4	4 115,764
Total	15	11 8,000 4	5 115,764
III. Guarantees given by third parties in the interest of the company:			
a) group companies, associates and other investees	16	8,548 4	6 64,217
_b) third parties	17	101,294 4	7 51,150
Total	18	109,842 4	8 115,367
IV. Commitments:			
a) commitments for purchases with resale obligation	19	4	9
b) commitments for sales with repurchase obligation	20	5	0
c) other commitments	21	6,346,905 5	6,544,502
Total	22	6,346,905 5	² 6,544,502
V. Assets attributable to pension funds managed in the name and on behalf of third parties	23	647,206 5	3 579,113
VI. Securities deposited with third parties	24	46,359,620 5	45,392,173
Total	25	47,006,826 5	5 45,971,286

Statement of commitments for transactions on derivative contracts

			Year										Previou	ls yea	ir		
			Purchase				Sale				Purcl		Sale				
Deriva	ative contracts	(1)			(2)		(1)		(2)		(1)		(2)	(1)			(2)
Futures	on shares	1	8,615	101		21		121		41		141		61		161	
	on bonds	2		102		22		122		42		142		62		162	
	on currencies	3		103		23		123		43		143		63		163	
	onrates	4		104		24		124		44		144		64		164	
	other	5		105		25		125		45		145		65		165	
Options	on shares	6	781,405	106	41,313	26		126		46	607,399	146	57,056	66	194,220	166	(2,593)
	on bonds	7		107		27		127		47		147		67		167	
	on currencies	8		108		28		128		48		148		68		168	
	onrates	9	100,000	109	(194)	29	100,000	129	1,284	49		149		69		169	
	other	10		110		30		130		50		150		70		170	
Swaps:	on currencies	11	24,887	111	(2,047)	31		131		51	25,783	151	(3,038)	71		171	
	on rates	12	3,049,700	112	(84,263)	32		132		52	2,981,700	152	16,782	72		172	
	other	13		113		33		133		53		153		73		173	
Other tra	ansactions	14	11,507	114	(22)	34	896,621	134	15,798	54	56,252	154	(758)	74	1,396,749	174	54,600
Total		15	3,976,113	115	(45,213)	35	996,621	135	17,082	55	3,671,134	155	70,041	75	1,590,969	175	52,007

Only the transactions on derivative contracts in place at the time of preparation of the financial statements that imply commitments for the company must be entered.

If the contract does not exactly match the figures described or if the typical elements of more than one case merge, this contract must be included in the most similar contractual category. Netting is not allowed, unless this refers to purchase/sale transactions referred to the same contract type (same content, maturity, underlying assets, etc.)

The contracts that require the swap of two currencies must be posted once, conventionally referring to the currency to be purchased. The contracts that require the swap of both interest rates and currencies must be posted only under the contracts on currencies.

The derivative contracts that require the swap of interest rates are conventionally classified as "purchases" or "sales" depending on whether they imply the purchase or sale of the fixed rate for the insurance company.

(1) For the derivative contracts that imply or may imply forward equity swaps, their settlement price must be stated; in all the other cases, the nominal value of the reference capital must be specified

(2) Enter the fair value of the derivative contracts

Summarised information on Non-Life business technical account

			1		1		r		1	
		Gross premiums written		Gross premiums earned		Gross charges relating to claims	Op	perating expenses		Reinsurance balance
Direct insurance business:						Ŭ				
Accident and Health (classes 1 and 2)	1	735,728	2	775,054	3	429,266	4	273,997	5	(5,564)
Land Vehicle TPL (class 10)	6	2,801,128	7	2,817,191	8	1,938,988	9	634,522	10	(12,063)
Land Vehicle Hulls (class 3)	11	890,309	12	871,048	13	724,287	14	254,427	15	9,183
Sea, air and transport insurance (classes 4, 5, 6, 7, 11 and 12)	16	39,563	17	38,753	18	21,709	19	16,729	20	(1,553)
Fire and Other damage to property (classes 8 and 9)	21	1,282,103	22	1,217,026	23	1,775,561	24	429,808	25	405,023
General TPL (class 13)	26	780,020	27	779,872	28	194,734	29	255,775	30	(16,361)
Credit and bonds (classes 14 and 15)	31	56,265	32	55,471	33	(2,003)	34	24,487	35	(19,858)
Misc pecuniary losses (class 16)	36	74,534	37	75,133	38	13,708	39	25,463	40	(4,841)
Legal expenses (class 17)	41	80,884	42	83,518	43	15,018	44	31,584	45	(3,384)
Assistance (class 18)	46	211,128	47	218,305	48	102,866	49	85,780	50	
Total direct insurance business	51	6,951,661	52	6,931,370	53	5,214,135	54	2,032,574	55	350,582
Indirect insurance business	56	432,834	57	396,060	58	268,118	59	122,161	60	(9,748)
Total Italian portfolio	61	7,384,495	62	7,327,430	63	5,482,253	64	2,154,735	65	340,834
Foreign portfolio	66	55,172	67	39,774	68	41,046	69	8,277	70	(6,493)
Grand total	71	7,439,667	72	7,367,204	73	5,523,299	74	2,163,012	75	334,342

Summarised information on Life business regarding premiums and the reinsurance balance

		Direct business	Indirect business		Total
Gross premiums:	1	3,810,867	11 158	21	3,811,025
a) 1. for individual policies	2	1,490,629	12	22	1,490,629
2. for collective policies	3	2,320,238	13 158	23	2,320,396
b) 1. periodic premiums	4	657,357	14 158	24	657,515
2. single premiums	5	3,153,510	15	25	3,153,510
c) 1. for contracts with no profit sharing	6	1,869,600	16 19	26	1,869,619
2. for contracts with profit sharing	7	4,514	17 140	27	4,653
 for contracts when the investment risk is borne by policyholders and 					
for pension funds	8	1,936,753	18	28	1,936,753
Reinsurance balance	9	(5,824)	19 59	29	(5,765)

Gains on investments (item II.2 and III.3)

		Non-Life business		Life business		Total
Gains arising from shares and holdings:						
Dividends and other income from shares and holdings of group companies and investees	1	83,906	41	34,218	81	118,125
Dividends and other income from shares and holdings of other companies	2	61,443	42	37,425	82	98,868
Total	3	145,350	43	71,643	83	216,993
Gains arising from investments in land and buildings	4	39,426	44	154	84	39,580
Gains on other investments:						
Gains on bonds of group companies and investees	5	840	45	1,976	85	2,816
Interests on loans to group companies and investees	6	17,689	46		86	17,689
Gains arising from mutual investment fund units	7	66,804	47	85,143	87	151,946
Gains on bonds and other fixed-yield securities	8	277,009	48	804,156	88	1,081,166
Interest on loans	9	183	49	336	89	520
Gains on mutual investment units	10		50		90	
Interest on bank deposits	11		51		91	
Gains on sundry financial investments	12	32,898	52	30,651	92	63,549
Interest on deposits with ceding companies	13	858	53	15	93	872
Total	14	396,281	54	922,277	94	1,318,558
Reversals of value adjustments on investments regarding:						
Land and buildings	15		55		95	
Shares and holdings in group companies and investees	16	955	56	510	96	1,466
Bonds issued by group companies and investees	17		57	140	97	140
Other shares and holdings	18	15,142	58	5,589	98	20,731
Other bonds	19	19,132	59	62,418	99	81,550
Other financial investments	20	17,814	60	14,842	100	32,657
Total	21	53,044	61	83,500	101	136,544
Gains on realisation of investments:						
Capital gains on the disposal of land and buildings	22		62		102	
Gains on shares and holdings in group companies and investees	23		63		103	
Gains on bonds issued by group companies and investees	24		64		104	
Gains on other shares and holdings	25	74,887	65	70,196	105	145,083
Gains on other bonds	26	23,051	66	6,990	106	30,041
Gains on other financial investments	27	259,719	67	16,225	107	275,945
Total	28	357,658	68	93,411	108	451,069
GRAND TOTAL	29	991,757	69	1,170,986	109	2,162,743

Income and unrealised gains relating to investments benefiting policyholders that bear the risk and investments arising from pension fund management (item II.3)

l. Investments relating to benefits linked to investment funds and market indices			Amounts
Income from:			
Land and buildings		1	
Investments in group companies and other investees		2	
Mutual investment fund units		3	7,116
Other financial investments		4	4,408
- of which income from bonds	5	2,844	
Other assets		6	471
Total		7	11,995
Gains on realisation of investments			
Capital gains on the disposal of land and buildings		8	
Gains on investments in group companies and investees		9	
Gains on mutual investment funds		10	27,706
Gains on other financial investments		11	1,491
- of which bonds	12	1,491	
Other income		13	133
Total		14	29,330
Unrealised gains		15	120,602
GRAND TOTAL		16	161,927

II. Investments arising from pension fund management				Amounts
Income from:				
Investments in group companies and other investees			21	
Other financial investments			22	79,849
- of which income from bonds	23	63,897		
Other assets			24	2,142
Total			25	81,991
Gains on realisation of investments				
Gains on investments in group companies and investees			26	
Gains on other financial investments			27	39,657
- of which bonds	28	25,547		
Other income			29	
Total			30	39,657
Unrealised gains			31	231,940
GRAND TOTAL			32	353,589

Asset and financial charges (items II.9 and III.5)

		Non-Life business		Life business		Total
Investment management expenses and other expenses						
Expenses regarding shares and holdings	1	5,042	31	3,622	61	8,664
Expenses regarding investments in land and buildings	2	37,591	32	687	62	38,278
Expenses regarding bonds	3	19,930	33	60,503	63	80,433
Expenses regarding mutual investment fund units	4	971	34	1,429	64	2,400
Expenses regarding mutual investment units	5		35		65	
Expenses regarding sundry financial investments	6	50,478	36	36,788	66	87,266
Interest on deposits received from reinsurers	7	2,210	37	200	67	2,410
Total	8	116,223	38	103,229	68	219,452
Value adjustments to investments regarding:						
Land and buildings	9	35,763	39	927	69	36,689
Shares and holdings in group companies and investees	10	37,075	40	10,581	70	47,656
Bonds issued by group companies and investees	11		41		71	
Other shares and holdings	12	27,686	42	8,975	72	36,662
Other bonds	13	12,725	43	15,652	73	28,377
Other financial investments	14	48,649	44	29,573	74	78,221
Total	15	161,897	45	65,708	75	227,605
Losses on realisation of investments						
Capital losses on the disposal of land and buildings	16		46		76	
Losses on shares and holdings	17	19,728		26,703	77	46,431
Losses on bonds	18	22,617	48	2,232	78	24,849
Losses on other financial investments	19	34,748	49	51,252	79	86,000
Total	20	77,093		80,187	80	157,280
GRAND TOTAL	21	355,212	51	249,125	81	604,337

Charges and unrealised losses relating to investments benefitting policyholders that bear the risk and investments arising from pension fund management (item II.10)

I. Investments relating to benefits linked to investment funds and market indices		Amounts
Operating expenses arising from:		
Land and buildings	1	
Investments in group companies and investees	2	
Mutual investment fund units	3	
Other financial investments	4	278
Other assets	5	21,694
Total	6	21,972
Losses on realisation of investments		
Capital losses on the disposal of land and buildings	7	
Losses on investments in group companies and investees	8	3
Losses on mutual investment funds	9	3,037
Losses on other financial investments	10	355
Other charges	11	
Total	12	3,395
Unrealised losses	13	1,937
GRAND TOTAL	14	27,304
II. Investments arising from pension fund management		Amounts
Operating expenses arising from:		
Investments in group companies and investees	21	
Other financial investments	22	3,336
Other assets	23	76,727
Total	24	80,063
Losses on realisation of investments		
Losses on investments in group companies and investees	25	
Losses on other financial investments	26	5,851
Other charges	27	
Total	28	5,851
Unrealised losses	29	7,115
GRAND TOTAL	30	93,029

Non-Life business - Summary of technical accounts by individual class - Italian portfolio

			-		r –	
				Class code 1		Class code 2
				Accident		Health
				(name)		(name)
Direct business gross of reinsurance			1			
Written premiums		+	1	608,258	1	127,471
Change in premium provision (+ or -)		-	2	(4,538)	2	(34,787)
Charges relating to claims		-	3	313,507	3	115,759
Change in sundry technical provisions (+ or -)		-	4	190	4	(450)
Balance of other technical items (+ or -)		+	5	(4,132)	5	(3,823)
Operating expenses		-	6	241,389		32,608
Technical balance of direct business (+ or -)	A		7	53,579	<u> </u>	10,518
Outwards reinsurance (+ or -)	В	-	8	(5,476)		(88)
Indirect business net result (+ or -)	C		9	6,986	9	(3,230)
Change in equalisation provisions (+ or -)	D		10	42	-	
Investment income transferred from the non-technical account	E		11	21,753		13,191
Technical result (+ or -)	(A + B + C - D + E)		12	76,800	12	20,390
				Class code 7 Goods in transit		Class code 8 Fire
				(name)		(name)
				(name)		lineitoj
Direct business gross of reinsurance Written premiums		+		18,693		642,664
Change in premium provision (+ or -)		- -	1	376	1	
Charges relating to claims		-	2	6,198	2	49,167
Charge in sundry technical provisions (+ or -)		-	3	0,190	3	1,247,999
Balance of other technical items (+ or -)		+	4	(353)	4	(8,589)
		+	5	7,820	5	· · · · · ·
Operating expenses Technical balance of direct business (+ or -)	٨	_	6	3,945	-	212,011
Outwards reinsurance (+ or -)	A B		7	(3,939)	1	(875,102)
Indirect business net result (+ or -)	C		8	(3,939)	8	412,291 (1,576)
Change in equalisation provisions (+ or -)			9	56		(48,924)
Investment income transferred from the non-technical account	E		10 11	440	1	55,553
Technical result (+ or -)	(A+B+C-D+E)		12	379		
	(A+B+C-D+E)		12	3/9	12	(359,909)
				Class code 13		Class code 14
				General TPL		Credit
				(name)		(name)
Direct business gross of reinsurance						
Written premiums		+	1	780,020	1	200
Change in premium provision (+ or -)		-	2	148	2	(21)
Charges relating to claims		-	3	194,734	3	209
Change in sundry technical provisions (+ or -)		-	4		4	
Balance of other technical items (+ or -)		+	5	(8,259)	5	
Operating expenses		-	6	255,775	6	36
Technical balance of direct business (+ or -)	A		7	321,103	7	(23)
Outwards reinsurance (+ or -)	В		8	(16,361)	8	(1)
Indirect business net result (+ or -)	C		9	2,232	9	
Change in equalisation provisions (+ or -)	D		10		10	(24)
Investment income transferred from the non-technical account	E		11	95,269	11	93
Technical result (+ or -)	(A+B+C-D+E)		12	402,242	12	93

Class code 6		Class code 5	Class code 4	Class code 3	
Marine vessels		Aircraft	Railway rolling stock	Land Vehicle Hulls	
(name)		(name)	(name)	(name)	
. ,			. ,	. ,	
6,065	1	1,904	1,002 1	890,309	1
73	2	(67)	242 2	19,261	2
2,642	2	1,420	(1,657) 3	724,287	
2,042	3	1,420	(1,037) 3	/24,20/	3
(49)	4	(133)	4	(2,165)	4
2,045	6	825	175 6	254,427	5
1,255	ь -	(407)	2,242 7	(109,831)	
(68)	8	(104)	(61) 8	9,183	7
(5)		(104)			
(5)	9		9	(877) (2,517 1	9
	10	76		_	10
2 <u>32</u> 1,414	11	(435)	97 11 2,278 12	27,627 (76,416)	1
1,414	12	(435)	2,2/0 12	(/0,410) [1	12
Class code 12		Class code 11	Class code 10	Class code 9	
Marine TPL		Aircraft TPL	Land Vehicle TPL	er damage to property	Oth
(name)		(name)	(name)	(name)	
9,910	1	1,989	2,801,128 1	639,439	1
98	2	89	(16,064) 2	15,910	2
8,839	3	4,266	1,938,988 3	527,562	
	4	U ***	4	5 115	
(38)	5	17	(65,907) 5	(5,109)	
5,048	6	817	634,522 6	217,797	6
(4,112)	7	(3,166)	177,774 7	(126,939)	7
(97)	8	2,714	(12,063) 8	(7,268)	8
(0))	9		(1,683) 9	15	9
	10		10	545	
682	11	55	198,532 11	24,073	
(3,528)	12	(397)	362,559 12	(110,664)	12
(0,0)	12	(557)	0	(,,,-,-,-,-,-,-,-,-,-,-,-,-,-,-,	
Class code 18		Class code 17	Class code 16	Class code 15	
Assistance		Legal expenses	Pecuniary losses	Bonds	
(name)		(name)	(name)	(name)	
211,128	1	80,884	74,534 1	56,065	1
(7,177)	1	(2,634)	(599) ₂	816	2
102,866	3	15,018	13,708 3	(2,211)	3
	4		4		4
(699)	5	(660)	(439) 5	(246)	5
85,780	6	31,584	25,463 6	24,451	6
28,959	7	36,255	35,523 7	32,764	7
	8	(3,384)	(4,841) 8	(19,857)	8
(10)	9	124	38 9	(7,120)	9
	10		10	1	10
3,753	11	2,048	1,440 11	6,413	
32,702		35,044	32,160 12	12,201	12

Summary of the condensed technical account of all Non-Life classes - Italian portfolio

			Direct insu	iranc	e risks		Indirect ins	urance risks	Retained risks	
			Direct risks		Ceded risks	Ac	cepted risks	Retroceded risks		Total
			1		2		3	4		5=1-2+3-4
Written premiums	+	1	6,951,661	11	278,896	21	432,834	31 936	41	7,104,664
Change in premium provision (+ or -)	-	2	20,291	12	2,333	22	36,775	32 (502)	42	55,234
Charges relating to claims	-	3	5,214,135	13	576,580	23	268,118	33 (8,137)	43	4,913,810
Change in sundry technical provisions (+ or -)	-	4	(260)	14		24	367	34	44	107
Balance of other technical items (+ or -)	+	5	(100,586)	15	30,209	25	(784)	35 182	45	(131,761)
Operating expenses	-	6	2,032,574	16	80,773	26	122,161	36 9	46	2,073,953
Technical result (+ or -)		7	(415,665)	17	(350,582)	27	4,630	37 9,748	47	(70,200)
Change in equalisation provisions (+ or -)	-								48	(45,788)
Investment income transferred from the non-technical account	+	9	441,398			29	9,930		49	451,328
Technical result (+ or -)		10	25,733	20	(350,582)	30	14,560	40 9,748	50	426,916

Life business - Summary of technical accounts by individual class - Italian portfolio

		Class code	1	Class code	П	Class code	Ш
			nd term life				vest. funds
		vinote a		IVIdi I U	age-birth		
	<u> </u>	Т	(name)		(name)		(name)
Direct business gross of reinsurance							
Written premiums	+	1	1,708,703	1		1	149,106
Charges relating to claims	-	2	1,938,085	2		2	102,577
Change in mathematical provisions and sundry technical provisions (+ or -)	-	3	141,422	3		3	178,523
Balance of other technical items (+ or -)	+	4	(39,487)	4		4	14,817
Operating expenses	-	5	131,958	5		5	13,973
Income from investments net of the share transferred to the non-technical account (*)	+	6	695,382	6		6	135,679
Direct business result, gross of reinsurance (+ or -) A		7	153,133	7		7	4,529
Outwards reinsurance result (+ or -) B		8	(3,285)	8		8	
Indirect business net result (+ or -) C		9	50	9		9	
_Technical result (+ or -) (A + B + C)		10	149,899	10		10	4,529

		Class code	IV	Class code	V	Class code	VI
			Health		Capitalisation		Pension fund
		-	(name)		(name)		(name
Direct business gross of reinsurance							
Written premiums	+	1	14,146	1	151,265	1	1,787,647
Charges relating to claims	-	2	200	2	548,168	2	597,769
Change in mathematical provisions and sundry technical provisions (+ or -)	-	3	3,167	3	(301,711)	3	1,450,058
Balance of other technical items (+ or -)	+	4	(606)	4	(6,174)	4	26,658
Operating expenses	-	5	4,861	5	5,927	5	2,950
Income from investments net of the share transferred to the non-technical account (*)	+	6	223	6	130,718	6	260,92
Direct business result, gross of reinsurance (+ or -) A		7	5,535	7	23,425	7	24,450
Outwards reinsurance result (+ or -) B		8	(2,540)	8		8	
Indirect business net result (+ or -) C		9		9		9	
Technical result (+ or -) (A + B + C)		10	2,995	10	23,425	10	24,450

(*) Algebraic sum of the entries regarding class and Italian portfolio included in the items II.2, II.3, II.9, II.10 and II.12 of the Income Statement.

Summary of the condensed technical account of all Life classes Italian portfolio

			Dir	ect i	nsurance risks		Indirect insurance risks				Retained risks
			Direct risks		Ceded risks		Accepted risks	Ret	roceded risks		Total
			1		2		3		4		5=1-2+3-4
Written premiums	+	1	3,810,867	11	8,183	21	20	31	9	41	3,802,696
Charges relating to claims	-	2	3,186,800	12	3,394	22	(120)	32	(93)	42	3,183,378
Change in mathematical provisions and other technical provisions (+ or -)	-	3	1,471,458	13	58	23	(8)	33		43	1,471,391
Balance of other technical items (+ or -)	+	4	(4.793)	14	1,591	24	(3)	34		44	(6,387)
Operating expenses	-	5	159,669	15	497	25	15	35	1	45	159,186
Investment income transferred to the non-technical account (*)	+	6	1,222,924			26	20			46	1,222,944
Technical result (+ or -)		7	211,072	17	5,824	27	151	37	101	47	205,297

(*) Algebraic sum of the entries regarding the Italian portfolio included in the items II.2, II.3, II.9, II.10 and II.12 of the Income Statement.

Annex 29

Summary of the Non-Life and Life technical accounts - foreign portfolio

Section I: Non-Life				
Direct business gross of reinsurance				Total Non-Life
Written premiums		+	1	
Change in premium provision (+ or -)		-	2	
Charges relating to claims		-	3	
Change in sundry technical provisions (+ or -)		-	4	
Balance of other technical items (+ or -)		+	5	
Operating expenses		-	6	
Technical balance of direct business (+ or -)	А		7	
Outwards reinsurance result (+ or -)	В	-	8	
Indirect business net result (+ or -)	с		9	(3,060)
Change in equalisation provisions (+ or -)	D		10	24
Investment income transferred from the non-technical account	Е		11	4,183
Technical result (+ or -)	(A + B + C - D + E)		12	1,099
Section II: Life		1		
Direct business gross of reinsurance				Total Non-Life
			1	

		TOTALNOI-LITE
	+	1
	-	2
	-	3
	+	4
	-	5
	+	6
А		7
В		8
с		9 9
(A + B + C)		10 9
	C	

(1) Algebraic sum of the entries regarding the foreign portfolio included in the items II.2, II.3, II.9, II.10 and II.12 of the Income Statement.

Annex 30

Relations with group companies and other investees

l: Income		Holding companies		Subsidiaries		Affiliates		Associates		Others		Tota
Income from investments												
Income from land and buildings	1	289	2	11,469	3		4		5	3,559	6	15,317
Dividends and other income from shares and holdings	7	22	8	96,012	9	2,876	10	3,336	11	15,878	12	118,125
Gains on bonds	13		14		15		16		17	2,816	18	2,816
Interest on loans	19		20	17,687	21		22	2	23		24	17,689
Gains on other financial investments	25		26	15,395	27		28		29		30	15,395
Interest on deposits with ceding companies	31		32	846	33		34		35		36	846
Total	37	311	38	141,409	39	2,876	40	3,337	41	22,253	42	170,187
Income and unrealised gains on investments benefiting policyholders that bear the risk and arising from pension fund management	43		44		45		46		47		48	
Other income												
Interest on loans	49		50	2	51		52		53	29,658	54	29,660
Recovery of expenses and administrative charges	55	5,185	56	52,859	57	5,692	58	46	59	171	60	63,954
Other gains and amounts recovered	61		62	1,458	63	100	64	1	65	3,540	66	5,098
Total	67	5,185	68	54,319		5,792	70	47	71	33,369	72	98,712
Gains on realisation of investments (*)	73		74		75		76		77		78	
Extraordinary income	79		80	2	81		82		83		84	2
GRAND TOTAL	85	5,496	86	195,731	87	8,669	88	3,384	89	55,622	90	268,902

	ŀ	lolding						
II: Charges	com	panies	Subsidiaries	Affiliates	Associates	Others		Total
Investment management expenses and								
interest expense:								
Investment charges	91		92 484	₉₃ 46	94	95 27,946	96	28,477
Interest on subordinated liabilities	97		98	99	100	101	102	
Interest on deposits received from reinsurers	103		104 296	105	106	107	108	296
Interest on payables arising from								
direct insurance business	109		110	111	112	113	114	
Interest on payables arising from								
reinsurance business	115		116	117	118	119	120	
Interest on payables to banks and financial institutions	121		122	123	124	125	126	
Interest on collateralised payables	127		128 4	129	130	131	132	4
Interest on other payables	133		134	135	136	137 3	138	3
Impairment losses on receivables	139		140	141	142	143	144	
Administrative charges and third-party expenses	145		146 114	147	148	149	150	114
Sundry charges	151	246	152 666	153 13	154	155 1,001	156	1,926
_Total	157	246	158 1,565	159 59	160	161 28,951	162	30,821
Charges and unrealised losses on investments benefiting								
policyholders that bear the risk and arising from pension fund management	163		164	165	166	167 3	168	3
Losses on realisation of investments (*)	163		170	165	172			
Extraordinary expenses	-		176		178	173	174 180	
GRAND TOTAL	175	246		177 182 50	1/8	179 185 28,954		30,823
	101	240	102 I,303	103 39	104	105 20,934	100	50,025

(*) With reference to the counterparty in the transaction

Annex 31

Summary of direct business written premiums

	Non-Lif	e business		Life bu	isiness	To	otal	
	Establishment	F.o.S		Establishment	F.o.S	Establishment	F.c).S
Written premiums:								
in Italy	1 6,921,076	5	1	3,809,588	15	10,730,665	25	
in other Member States of the European	2	6 17	,517 1	12	16 496	22	26	18,013
in other countries	3	7 13,	067 1	13	17 783	23	27	13,850
Total	4 6,921,076	5 ₈ 30,	585 1	14 3,809,588	18 1,279	24 10,730,665	28	31,863

4

Annex 32

Statement of charges regarding human resources, directors and statutory auditors

l: Personnel expenses		Non-Life business		Life business		Total
Employment expenses:						
Italian portfolio:						
-Remuneration	1	374,007	31	51,183	61	425,190
- Social security contributions	2	99,140	32	13,566	62	112,707
 Allocation to the post-employment benefits and similar obligations 	3	24,955	33	3,378	63	28,333
- Sundry personnel expenses	4	62,361	34	8,268	64	70,629
Total	5	560,463	35	76,396	65	636,859
Foreign portfolio:						
-Remuneration	6		36		66	
- Social security contributions	7		37		67	
- Sundry personnel expenses	8		38		68	
Total	9		39		69	
Comprehensive total	10	560,463	40	76,396	70	636,859
Self-employment expenses:						
Italian portfolio	11	283,724	41	778	71	284,502
Foreign portfolio	12		42		72	
Total	13	283,724	43	778	73	284,502
Total self-employment expenses	14	844,187	44	77,174	74	921,361
II: Breakdown of personnel expenses		Non-Life business		Life business		Total
Investment management expenses	15	14,801	45	7,299	75	22,100
Charges relating to claims	16	432,644	46	3,622	76	436,265
Other acquisition costs	17	121,206	47	20,169	77	141,376
Other administrative expenses	18	232,401	48	41,788	78	274,189
Administrative charges and third-party expenses	19	43,135	49	4,296		47,430
Other charges	20		50		80	
Total	21	844,187	51	77,174	81	921,361

Number
91 1 7 4
₉₂ 6,594
93
94 1
₉₅ 6,769

IV: Directors and Statutory Auditors		Number		Fees due
Directors	96	15	98	3,760
Statutory Auditors	97	3	99	250

The undersigned declare that these financial statements are truthful and comply with the records.

(**)


Legal representatives of the Company (*)

The Chairman

Carlo Cimbri

(*) For foreign companies, a signature of the general representative for Italy is required.

(**) Specify the office of the party signing



ADDITIONAL TABLES APPENDED TO THE NOTES TO THE FINANCIAL STATEMENTS

5

Reclassification statement of financial position at 31 December 2023 and at 31 December 2022

	ounts in €k		
ASS		2023	2022
	scribed capital, unpaid		
Intar	ngible assets		
	Acquisition costs being amortised	84,205	81,562
	Start-up costs, goodwill and other long-term costs	666,161	656,218
	Total intangible assets	750,366	737.779
Inve	stments and cash and cash equivalents		
	Land and buildings	1,140,849	1,139,447
	Investments in group companies and other investees		
	Shares and holdings	3,775,665	3,779,981
	Bonds	70,384	32,327
	Loans	842,828	345,136
	Other financial investments		
	Shares and holdings	1,294,103	1,788,410
	Mutual investment fund units	4,973,956	5,107,662
	Bonds	29,465,367	29,821,462
	Loans	21,474	21,916
	Mutual investment units		
	Sundry financial investments	32,804	58,955
IV	Deposits with ceding companies	378,167	195,166
V	Cash and cash equivalents	537,363	461,343
	Total investments and cash and cash equivalents	42,532,959	42,751,804
Inve	stments benefiting life business policyholders that bear		
the r	risk arising from pension fund management		
	Linked to investment funds and market indices	1,274,330	1,139,935
	Arising from pension fund management	6,087,096	4,644,464
	Total	7,361,426	5,784,398
Rece	eivables		
1	Arising from direct insurance and reassurance business		
	Policyholders for premiums	645,072	576,182
	Intermediaries	959,791	999,070
	Insurance and reinsurance companies	230,503	62,112
	Policyholders and third parties for amounts to be collected	165,453	132,659
	Other receivables	3,370,506	2,506,598
	Total receivables	5,371,324	4,276,621
Othe	er assets		
	Tangible assets and inventories	75,683	70,753
	Other assets	1,262,527	1,290,584
	Total other assets	1,338,210	1,361,337
	TOTAL ASSETS	57,354,286	54,911,939

Statement A

LIAE	BILITIES AND SHAREHOLDERS' EQUITY	2023	2022
Sha	reholders' equity		
	Share capital	2,031,456	2,031,456
	Equity reserves and unallocated profit	3,685,281	3,993,289
	Retained profit (loss)		
	Profit (loss) for the year	624,484	144,73
	Negative reserve for treasury shares	(2,229)	(2,488
	Total shareholders' equity	6,338,992	6,166,988
Sub	ordinated liabilities	1,750,000	1,830,000
Tec	hnical provisions, net of the quotas ceded and retroceded		
	Non-Life premium provision	3,104,594	3,013,897
	Non-Life claims provision	10,530,098	9,451,425
	Other Non-Life business provisions	54,158	99,815
	Life business mathematical provisions	25,732,197	25,836,996
	Life business provision for amounts payable	257,324	248,088
	Other Life business provisions	104,443	104,588
	Total technical provisions	39,782,815	38,754,809
Net	technical provisions when investment risk is borne by		
poli	cyholders and provisions arising from pension fund management		
	Contracts linked to investment funds and market indices	1,274,330	1,139,935
	Arising from pension fund management	6,087,096	4,644,464
	Total	7,361,426	5,784,398
Prov	visions for risks and charges		
	Post-employment benefits and similar obligations	1,553	1,409
	Provisions for taxes	13,469	27,909
	Other provisions	463,753	538,843
	Total provisions for risks and charges	478,776	568,160
Paya	ables and other liabilities		
	Arising from direct insurance and reinsurance business		
	Intermediaries	38,463	26,304
	Insurance and reinsurance company current accounts	81,664	77,318
	Insurance and reinsurance company deposit accounts	129,365	125,337
	Sundry payables	30,768	28,190
	Sundry loans and other financial payables	2,290	5,632
	Post-employment benefits	26,608	39,732
IV	Other payables		
	Policyholders' tax due	149,590	152,820
	Sundry tax payables	32,181	29,589
-	Sundry payables	212,914	431,269
V	Other liabilities	938,434	891,387
	Total payables and other liabilities	1,642,277	1,807,58
	TOTAL LIABILITIES AND SHAREHOLDERS' EQUITY	57,354,286	54,911,939

Statement B

Reclassified income statement

Amounts in €k

		2023			2022	
TECHNICAL ACCOUNT	Life	Non-Life	Total	Life	Non-Life	Total
Direct business gross of reinsurance						
(+) Written premiums	3,810,867	6,951,661	10,762,528	3,392,497	6,883,054	10,275,551
(-) Change in technical provisions and premium provision	1,472,499	(22,665)	1,449,834	722,833	88,974	811,807
(-) Charges relating to claims	3,186,800	5,214,135	8,400,935	2,599,491	4,195,778	6,795,268
(+) Balance of other technical items	(3,752)	(97,494)	(101,246)	(7,805)	(84,462)	(92,266)
(-) Operating expenses	159,669	2,032,574	2,192,243	157,893	2,080,218	2,238,111
(+) Net income from investments (1)	1,222,950	455,511	1,678,461	(27,481)	120,602	93,122
Direct business gross result	211,098	85,633	296,731	(123,005)	554,226	431,221
Outwards reinsurance result	(5,824)	350,582	344,758	(3,604)	(124,924)	(128,528)
Indirect business net result	33	(8,201)	(8,168)	(211)	4,576	4,365
Technical account result	205,307	428,015	633,321	(126,820)	433,878	307,058
NON-TECHNICAL ACCOUNT						
(+) Income from investments (2)	94,094	181,035	275,129		49,879	49,879
(+) Other income	49,776	190,253	240,029	16,804	152,026	168,830
(-) Other charges	74,562	274,626	349,188	65,129	250,568	315,697
Profit (loss) from ordinary operations	274,614	524,676	799,291	(175,146)	385,216	210,070
(+) Extraordinary income	3,059	64,194	67,253	135,552	21,585	157,136
(-) Extraordinary expenses	21,334	40,092	61,426	39,668	181,535	221,203
Pre-tax profit (loss)	256,339	548,779	805,117	(79,262)	225,265	146,003
(-) Taxes	63,537	117,096	180,633	(19,244)	20,516	1,272
NET PROFIT (LOSS)	192,801	431,683	624,484	(60,018)	204,749	144,731

(1) Included for the Life business is the income net of the share transferred to the non-technical account.

Included for the Non-Life business is the income transferred from the non-technical account.

(2) Included for the Life business is the income transferred from the technical account.

Included for the Non-Life business is the income net of the share transferred to the technical account.

Statement C

Statement of changes in shareholders' equity occurred during the years ended 31 December 2023 and 31 December 2022

			Equit	y reserves an	d unallocated	d profit		1		
Amounts in €k	Share Capital	Share premium reserve	Revaluation reserve	Legal reserve	Statutory reserve	Reserve for holding company shares	Other reserve	Profit for the year	Negative reserve for treasury shares	Total
Balances at 31 december 2021	2,031,456	407,256	96,559	406,291		309	2,972,189	648,138	(288)	6,561,910
Allocation profit 2021										
- Legal reserve										
- Extraordinary reserve							110,679	(110,679)		
- Shareholders' dividend								(537,459)		(537,459)
Expired dividends							5			5
Operations involving treasury shares									(2,199)	(2,199)
Operations involving shares of the Holding company						2,252	(2,252)			
Profit for 2022								144,731		144,731
Balances at 31 december 2022	2,031,456	407,256	96,559	406,291		2,561	3,080,621	144,732	(2,487)	6,166,988
Allocation profit 2022										
- Legal reserve							(0 0)			(
- Extraordinary reserve							(308,008)			(308,008)
- Shareholders' dividend								(1 4 4 701)		(1 4 4 701)
Expired dividends Operations involving treasury								(144,731)		(144,731)
shares									259	259
Operations involving shares of the Holding company						300	(300)			
Profit for 2023								624,484		624,484
Balances at 31 december 2023	2,031,456	407,256	96,559	406,291		2,861	2,772,313	624,485	(2,229)	6,338,992

Statement D

Analysis of the shareholders' equity pursuant to Art. 2427, number 7 bis of the Civil Code

Amounts in €k

—				
Nature/Description	Amount	Possibility of use	Available portion	
Capital	2,031,456	Possibility of use	portion	
Capital reserves:	1,603,508		1,600,646	<u> </u>
Share premium reserve	407,256	A,B,C	407,256	(2)
Revaluation reserves Italian Legislative Decree 185/2008	96,559	A,B,C	96,559	(3)
Merger by incorporation surplus reserve - La Fondiaria (cancellation)	31,148	A,B,C	31,148	(5)
Merger by incorporation surplus reserve - La Fondiaria (cancellation)	38,697	A,B,C	38,697	(3)
Merger surplus reserve - Fonsai (swap transaction/cancellation)	1,079,014	A,B,C	1,079,014	(5)
				-
2015 Merger surplus reserve	5	A,B,C A,B,C	5	<u> </u>
Share premium reserve for disposal of option rights that were not exercised	5		5	
Dividend equalisation reserve	826	A,B,C	826	
Reserve for holding company shares	2,861	-	-	
Reserve for holding company shares to be purchased	-	A,B,C	-	<u> </u>
Extraordinary reserve	15,640	A,B,C	15,640	
Reserve for difference on sale of treasury shares (negative capital reserve)	(66,275)		(66,275)	(4)
Negative reserve for treasury shares (negative capital reserve)	(2,229)		(2,229)	(4)
Income-related reserves:	2,079,544		1,673,253	
Legal reserve	406,291	В		
Extraordinary reserve	684,940	A,B,C	684,940	
Merger surplus - Fonsai (from swap transaction/cancellation)	619,860	A,B,C	619,860	
2015 Merger surplus reserve	44,256	A,B,C	44,256	
2015 merger reserve subject to suspended taxation	94	A,B,C	94	(3)
Tax realignment reserve ex Decree Law 104/2020	323,931	A,B,C	323,931	(3)
Reserve for holding company shares	-	-		
Reserve for holding company shares to be purchased	-	-		
Merger by incorporation surplus reserve - La Fondiaria (cancellation)	174	A,B,C	174	
Total	5,714,508		3,273,899	
Non-distributable portion (5)			84,205	
Residual distributable portion			3,189,694	

(1) Key:

A: for share capital increase

B: to cover losses

C: for distribution to shareholders

(2): Distributable only if the legal reserve meets the limit imposed by art. 2430 of the Civil Code

(3) Taxable in the event of distribution

(4) This is a negative reserve for unavailable trasury shares recognised as a reduction of shareholders' equity, pursuant to Regulation 22/2008

(5) Includes the portion intended to cover multiannual costs not amortised

Statement E

Statement of cash flows at 31 December 2023

	31/12/20	23	31/12/20)22
SOURCES OF FINANCING				
CASH FLOWS GENERATED BY OPERATIONS				
Profit (loss) for the year		624,484		144,731
Increase (decrease) in reserves		2,605,033		805,339
premium reserves and other Non-Life technical provisions	45,041		95,374	
Non-Life claims provisions	1,078,673		(17,722)	
Life technical provisions	1,481,319		727,687	
Increase (decrease) in funds		68,680		345,089
Accumulated amortisation/depreciation	171,194		197,994	
Provisions for risks and charges	(102,514)		147,095	
Investments		1,086,910		1,863,896
Value adjustments of bonds and other fixed income securities	37,280		345,115	
Value adjustments of equity investments and holdings	153,636		363,337	
Decrease in investments in bonds and other fixed income securities	363,334		926,873	
Decrease in investments in shares and holdings	532,660			
Decrease in investments in property				
Decrease in class D investments				
Decrease in loans			228,571	
(Increase) decrease in the change in receivables and other assets net of payables and other liabilities		(1,219,509)		(844,174)
Increase (decrease) in subordinated liabilities		(80,000)		(80,000
Increase (decrease) in deposits received from reinsurers		4,028		3,176
Decrease in bank deposits		9,733		99,000
Decrease in other commitments				
OTHER SOURCES OF FINANCING				
Expired dividens				5
TOTAL SOURCES		3,099,359		2,337,062
USES OF CASH				
Investments:		2,247,338		1,514,914
Increase in investments in bonds and other fixed income securities				
Increase in investments in shares and holdings				
Increase in investments in property	36,517		1,036,336	
Write-backs of bonds and other fixed income securities	82,576		34,629	
Write-backs of equity investments and holdings	53,968		5,129	
Increase in class D investments	1,577,028		55,912	
Increase in loans	497,250		382,907	
Increase in bank deposits				
Other cash commitments		323,262		219,702
Dividends distributed		452,739		537,459
TOTAL USES		3,023,339		2,272,074
Increase (decrease) in cash and cash equivalents		76,020		64,988
TOTAL		3,099,359		2,337,062
Bank accounts/cash available at the start of the year		461,343		396,354
Bank accounts/cash available at the end of the year		537,363		461,343

Statement F

Statement summarising write-backs

Amounts in €k

	Property for corporate business	Property for use by third parties	Other property	Total
Law 74/1952	2,191	1,119		3,310
Law 823/73	582	66		648
Law 576/75	280	334		614
Law 295/178 and subs. Amend.	1,132	369		1,501
Law 72/83	1,483	612		2,095
Law 413/91	3,257	2,551		5,808
DECREE LAW 185/08	45,102	9,887		54,988
Total	54,027	14,938		68,965 (*)

(*) net of accumulated depreciation.

Statement of changes in property, plant and equipment and intangible assets

TANGIBLE ASSETS	2022	Increases	Decreases	2023
Office furniture and machines	48,783	14,679	13,604	49,858
Motor vehicles				
Plant and equipment	17,591	10,236	6,381	21,446
Inventories and sundry goods	4,380			4,380
Total tangible assets	70,753	24,915	19,985	75,683
INTANGIBLE ASSETS				
Acquisition commissions	81,562	28,257	25,613	84,205
Other acquisition costs				
Start-up and expansion costs				
Goodwill	288,853		39,705	249,148
Other multiannual costs	367,364	127,717	78,069	417,012
Total intangible assets	737.779	155,974	143,386	750,366

Subordinated Bonds

Assets that have subordination clauses are listed according to the level of subordination at international level with reference to the sector in which the issuer operates.

Amounts in €k						
lssuer	Currency	Carrying amount 31/12/23	Interest rate	Maturity	Early repayment	Level of subordination
ABANCA CORPORACION BANCARIA SA	EUR	- , , -	FIX TO CMS	1	YES	TIER 2
ABERTIS INFRAESTRUCTURAS FINANCE BV	EUR	1,178	FIX TO CMS	07/04/2030 PERPETUAL	YES	OTHER CLAUSES
ABN AMRO BANK NV	EUR	30,047 10,188	FIX TO CIMIS	16/01/2028	NO	SR NO PREFERRED
ABN AMRO BANK NV	EUR	10,188	FIX TO CMS	21/09/2033	YES	TIER 2
ABN AMRO BANK NV	EUR	901	FIX TO CMS	PERPETUAL	YES	TIER 1
ACHMEA B.V.	EUR	9,319	FIX TO CMS	24/09/2039	YES	TIER 2
ACHIMEA B.V.	EUR	44,371	FIX TO FLOATER	PERPETUAL	YES	TIER 2
AEGON BANK NV	EUR	1,909	FIXED	21/06/2024	NO	SR NO PREFERRED
AEGON NV	EUR	4,604	FIX TO CMS	PERPETUAL	YES	TIER1
AEGONNV	EUR	8,948	FIX TO FLOATER	25/04/2044	YES	TIER 2
AGEAS - EX FORTIS	EUR	15,402	FIX TO FLOATER	02/07/2049	YES	TIER 2
AGEAS INSURANCE SA/NV	EUR	68,473	FIX TO CMS	30/06/2047	YES	TIER 2
AIB GROUP PLC	EUR	11,145	FIX TO CMS	19/11/2029	YES	TIER 2
AIB GROUP PLC	EUR	19,856	FIX TO CMS	30/05/2031	YES	TIER 2
ALLIANZ SE	EUR	34,518	FIX TO CMS	PERPETUAL	YES	TIER 2
ALLIANZ SE	EUR	26,202	FIX TO FLOATER	06/07/2047	YES	TIER 2
ALLIANZ SE	EUR	2,391	FIX TO FLOATER	25/09/2049	YES	TIER 2
ARGENTUM (ZURICH INS)	EUR	9,985	FIX TO FLOATER	01/10/2046	YES	TIER 2
ARGENTUM NETHERLANDS BV SWISS LIFE	EUR	9,905	FIX TO FLOATER	PERPETUAL	YES	TIER 2
AROUNDTOWN SA	EUR	19,825	FIX TO CMS	PERPETUAL	YES	OTHER CLAUSES
ASR NEDERLAND NV	EUR	1,383	FIX TO CMS	02/05/2049	YES	TIER 2
ASR NEDERLAND NV	EUR	6,111	FIX TO CMS	29/09/2045	YES	TIER 2
ASR NEDERLAND NV	EUR	3,985	FIX TO CMS	PERPETUAL	YES	TIER1
ASR NEDERLAND NV	EUR	25,496	FIX TO CMS	PERPETUAL	YES	TIER 2
AT&TINC	EUR	2,923	FIX TO CMS	PERPETUAL	YES	OTHER CLAUSES
ATF NETHERLANDS BV	EUR	2,925	CMS/CMT	PERPETUAL	YES	OTHER CLAUSES
AVIVA PLC	EUR	33,156	FIX TO CMS	03/07/2044	YES	TIER 2
AVIVA PLC	EUR	11,323	FIX TO FLOATER	04/12/2045	YES	TIER 2
AXASA	EUR	72,890	FIX TO CMS	PERPETUAL	YES	TIER 2
AXA SA	EUR	26,155	FIX TO FLOATER	06/07/2047	YES	TIER 2
AXASA	EUR	48,418	FIX TO FLOATER	28/05/2049	YES	TIER 2
BANCO BILBAO VIZCAYA ARGENTARIA SA	EUR	39,999	FIXED	10/02/2027	NO	TIER 2
BANCO BILBAO VIZCAYA ARGENTARIA SA	EUR	1,975	FIXED	14/01/2027	NO	SR NO PREFERRED
BANCO BILBAO VIZCAYA ARGENTARIA SA	EUR	4,922	FIX TO CMS	15/09/2033	YES	TIER 2
BANCO BILBAO VIZCAYA ARGENTARIA SA	EUR	599	FIX TO CMS	PERPETUAL	YES	TIER1
BANCO BILBAO VIZCAYA ARGENTARIA SA	EUR	21,533	FIX TO FLOATER	13/01/2031	YES	SR NO PREFERRED
BANCO BILBAO VIZCAYA ARGENTARIA SA	EUR	8,380	FIX TO FLOATER	14/01/2029	YES	SR NO PREFERRED
BANCO BPM SPA	EUR	1,006	FIXED	18/02/2025	NO	SR NO PREFERRED
BANCO BPM SPA	EUR	29,809	FIX TO CMS	01/10/2029	YES	TIER 2
BANCO BPM SPA	EUR	18,998	FIX TO CMS	19/01/2032	YES	TIER 2
BANCO BPM SPA	EUR	9,000	FIX TO CMS	PERPETUAL	YES	TIER1
BANCO BPM SPA	EUR	994	FIX TO FLOATER	14/06/2028	YES	SR NO PREFERRED
BANCO BPM SPA	EUR	22,433	FIX TO FLOATER	21/01/2028	YES	SR NO PREFERRED
BANCO COMERCIAL PORTUGUES SA	EUR	7,614	FIX TO CMS	05/03/2033	YES	TIER 2
BANCO COMERCIAL PORTUGUES SA	EUR	4,390	FIX TO CMS	17/05/2032	YES	TIER 2
BANCO COMERCIAL PORTUGUES SA	EUR	26,206	FIX TO CMS	27/03/2030	YES	TIER 2
BANCO DE CREDITO SOCIAL COOP	EUR	8,898	FIX TO CMS	27/11/2031	YES	TIER 2
BANCO DE SABADELL SA	EUR	4,616	FIXED	06/05/2026	NO	TIER 2
BANCO DE SABADELL SA	EUR	698	FIXED	10/05/2024	NO	SR NO PREFERRED
BANCO DE SABADELL SA	EUR	1,007	FIXED	27/03/2025	NO	SR NO PREFERRED
					•	·

lssuer	Currency	Carrying amount 31/12/23	Interest rate	Maturity	Early repayment	Level of subordination
BANCO DE SABADELL SA	EUR	22,110	FIX TO CMS	07/02/2029	YES	SR NO PREFERRED
BANCO DE SABADELL SA	EUR	31,991	FIX TO CMS	08/09/2026	YES	SR NO PREFERRED
BANCO DE SABADELL SA	EUR	9,223	FIX TO CMS	16/06/2028	YES	SR NO PREFERRED
BANCO DE SABADELL SA	EUR	22,209	FIX TO CMS	17/01/2030	YES	TIER 2
BANCO SANTANDER SA	EUR	27,460	FIXED	04/04/2026	NO	TIER 2
BANCO SANTANDER SA	EUR	1,314	FIXED	04/11/2031	NO	SR NO PREFERRED
BANCO SANTANDER SA	EUR	4,895	FIXED	05/01/2026	NO	SR NO PREFERRED
BANCO SANTANDER SA	EUR	18,466	FIXED	08/02/2028	NO	TIER 2
BANCO SANTANDER SA	EUR	5,040	FIXED	17/01/2025	NO	SR NO PREFERRED
BANCO SANTANDER SA	EUR	41,742	FIXED	18/03/2025	NO	TIER 2
BANCO SANTANDER SA	EUR	7,414	FIXED	23/06/2027	NO	SR NO PREFERRED
BANCO SANTANDER SA	EUR	9,992	FIX TO CMS	23/08/2033	YES	TIER 2
BANCO SANTANDER SA	EUR	6,630	FIX TO CMS	PERPETUAL	YES	TIER 1
BANK OF IRELAND GROUP PLC	EUR	8,334	FIX TO CMS	11/08/2031	YES	TIER 2
BANK OF IRELAND GROUP PLC	EUR	585	FIX TO CMS	14/10/2029	YES	TIER 2
BANK OF IRELAND GROUP PLC	EUR	500	FIX TO CMS	PERPETUAL	YES	TIER1
BANKINTER SA	EUR	4,962	FIX TO CMS	13/09/2031	YES	SR NO PREFERRED
BANQUE FEDERATIVE DU CREDIT MUTUEL	EUR	1,779	CMS/CMT	PERPETUAL	YES	TIER1
BANQUE FEDERATIVE DU CREDIT MUTUEL	EUR	17,930	FIXED	06/11/2029	NO	SR NO PREFERRED
BANQUE FEDERATIVE DU CREDIT MUTUEL	EUR	14,975	FIXED	11/09/2025	NO	TIER 2
BANQUE FEDERATIVE DU CREDIT MUTUEL	EUR	3,634	FIXED	15/03/2029	NO	SR NO PREFERRED
BANQUE FEDERATIVE DU CREDIT MUTUEL	EUR	9,017	FIXED	19/01/2032	NO	SR NO PREFERRED
BANQUE FEDERATIVE DU CREDIT MUTUEL BANQUE FEDERATIVE DU CREDIT MUTUEL	EUR	4,463	FIXED FIXED	21/02/2031	NO NO	SR NO PREFERRED
BAWAG GROUP AG	EUR	25,112	FIX TO CMS	26/01/2028	YES	SR NO PREFERRED TIER 2
BAWAG GROUP AG BAWAG GROUP AG	EUR	2,238	FIX TO CMS	23/09/2030 24/02/2034	YES	TIER 2
BAYERAG	EUR	5,978 494	FIX TO CMS	01/07/2074	YES	OTHER CLAUSES
BAYERAG	EUR	11,511	FIX TO CMS	12/11/2079	YES	OTHER CLAUSES
BELFIUS BANK SA	EUR	40,038	FIXED	11/05/2026	NO	TIER 2
BELFIUS BANK SA	EUR	6,470	FIX TO CMS	19/04/2033	YES	TIER 2
BELFIUS BANK SA	EUR	2,510	FIX TO CMS	PERPETUAL	YES	TIER1
BHP BILLITON FIN	EUR	200	FIX TO CMS	22/10/2079	YES	OTHER CLAUSES
BNP PARIBAS CARDIF SA	EUR	91,966	FIX TO FLOATER	PERPETUAL	YES	TIER 2
BNP PARIBAS SA	EUR	4,009	FIXED	01/10/2026	NO	TIER 2
BNP PARIBAS SA	EUR	9,187	FIXED	04/09/2026	NO	SR NO PREFERRED
BNP PARIBAS SA	EUR	11,003	FIXED	07/04/2032	NO	SR NO PREFERRED
BNP PARIBAS SA	EUR	14,840	FIXED	11/01/2027	NO	TIER 2
BNP PARIBAS SA	EUR	1,986	FIXED	17/02/2025	NO	TIER 2
BNP PARIBAS SA	EUR	35,000	FIXED	17/11/2041	YES	SR NO PREFERRED
BNP PARIBAS SA	EUR	5,993	FIXED	27/01/2026	NO	TIER 2
BNP PARIBAS SA	EUR	4,535	FIX TO CMS	31/03/2032	YES	TIER 2
BNP PARIBAS SA	EUR	17,382	FIX TO FLOATER	01/09/2028	YES	SR NO PREFERRED
BNP PARIBAS SA	EUR	6,923	FIX TO FLOATER	11/07/2030	YES	SR NO PREFERRED
BNP PARIBAS SA	EUR	10,310	FIX TO FLOATER	13/01/2029	YES	SR NO PREFERRED
BNP PARIBAS SA	EUR	392	FIX TO FLOATER	15/07/2025	YES	SR NO PREFERRED
BPCE SA	EUR	15,723	FIXED	13/07/2028	NO	SR NO PREFERRED
BPCE SA	EUR	14,211	FIXED	14/01/2032	NO	SR NO PREFERRED
BPCE SA	EUR	15,049	FIXED	26/09/2024	NO	SR NO PREFERRED
BPCE SA	EUR	10,197	FIX TO CMS	25/01/2035	YES	TIER 2
BPCE SA	EUR	7,917	FIX TO FLOATER	02/03/2029	YES	SR NO PREFERRED
BPCE SA	EUR	14,928	FIX TO FLOATER	02/03/2030	YES	SR NO PREFERRED
BPCE SA	EUR	5,020	FIX TO FLOATER	15/09/2027	YES	SR NO PREFERRED
BPER BANCA	EUR	9,000	FIX TO CMS	20/01/2033	YES	TIER 2
BPER BANCA	EUR	21,973	FIX TO FLOATER	01/02/2028	YES	SR NO PREFERRED
BPER BANCA	EUR	22,933	FIX TO FLOATER	11/09/2029	YES	SR NO PREFERRED
BRITISH TELECOMMUNICATIONS PLC	EUR	19,052	FIX TO CMS	18/08/2080	YES	OTHER CLAUSES

		Carrying amount			Early	Level of
lssuer	Currency	31/12/23	Interest rate	Maturity	repayment	subordination
CAIXABANK SA	EUR	978	FIXED	12/11/2026	NO	SR NO PREFERRED
CAIXABANK SA	EUR	17,165	FIX TO CMS	15/02/2029	YES	TIER 2
CAIXABANK SA	EUR	14,418	FIX TO CMS	17/04/2030	YES	TIER 2
CAIXABANK SA	EUR	14,981	FIX TO CMS	23/02/2033	YES	TIER 2
CAIXABANK SA	EUR	552	FIX TO CMS	PERPETUAL	YES	TIER 1
CAIXABANK SA	EUR	9,705	FIX TO FLOATER	13/04/2026	YES	SR NO PREFERRED
CAIXABANK SA	EUR	100	FIX TO FLOATER	19/07/2029	YES	SR NO PREFERRED
CAIXABANK SA	EUR	4,986	FIX TO FLOATER	19/07/2034	YES	SR NO PREFERRED
CASINO GUICHARD PERRACHON	EUR	137	FIXED	PERPETUAL	YES	OTHER CLAUSES
CATTOLICA ASSICURAZIONI	EUR	39,002	FIX TO FLOATER	14/12/2047	YES	TIER 2
CENTRICA PLC	EUR	5,604	FIX TO CMS	10/04/2075	YES	OTHER CLAUSES
CNP ASSURANCES	EUR	1,314	CMS SPREAD	PERPETUAL	YES	TIER 1
CNP ASSURANCES	EUR	12,429	FIXED	05/02/2029	NO	TIER 2
CNP ASSURANCES	EUR	2,688	FIX TO CMS	05/06/2045	YES	TIER 2
CNP ASSURANCES	EUR	483	FIX TO CMS	PERPETUAL	YES	TIER 1
CNP ASSURANCES	EUR	31,799	FIX TO CMS	PERPETUAL	YES	TIER 2
CNP ASSURANCES	EUR	29,046	FIX TO FLOATER	10/06/2047	YES	TIER 2
CNP ASSURANCES	EUR	10,174	FIX TO FLOATER	27/07/2050	YES	TIER 2
COMMERZBANK AG	EUR	68,366	FIXED	20/01/2034	NO	SR NO PREFERRED
COMMERZBANK AG	EUR	17,183	FIXED	22/01/2027	NO	SR NO PREFERRED
COMMERZBANK AG	EUR	46,653	FIXED	23/03/2026	NO	TIER 2
COMMERZBANK AG	EUR	13,157	FIXED	30/03/2027	NO	TIER 2
COMMERZBANK AG	EUR	2,989	FIX TO CMS	05/10/2033	YES	TIER 2
COMMERZBANK AG	EUR	27,396	FIX TO CMS	05/12/2030	YES	TIER 2
COMMERZBANK AG	EUR	10,479	FIX TO FLOATER	18/01/2030	YES	SR NO PREFERRED
COMMERZBANK AG	EUR	9,751	FIX TO FLOATER	21/03/2028	YES	SR NO PREFERRED
COMMERZBANK AG	EUR	100	FIX TO FLOATER	25/03/2029	YES	SR NO PREFERRED
COMMERZBANK AG	EUR	4,414	ZERO COUPON	20/11/2026	NO	SR NO PREFERRED
COOPERATIEVE RABOBANK UA	EUR	15,400	FIXED	10/01/2030	NO	SR NO PREFERRED
COOPERATIEVE RABOBANK UA	EUR	528	FIX TO CMS	PERPETUAL	YES	TIER1
COOPERATIEVE RABOBANK UA	EUR	10,198	FIX TO FLOATER	05/05/2028	YES	SR NO PREFERRED
COOPERATIEVE RABOBANK UA	EUR	8,800	FIX TO FLOATER	25/04/2029	YES	SR NO PREFERRED
CPI PROPERTY GROUP SA	EUR	4,733	FIX TO CMS	PERPETUAL	YES	OTHER CLAUSES
CREDIT AGRICOLE ASSURANCES	EUR	25,127	FIX TO CMS	27/09/2048	YES	TIER 2
CREDIT AGRICOLE ASSURANCES	EUR	9,289	FIX TO CMS	29/01/2048	YES	TIER 2
CREDIT AGRICOLE ASSURANCES	EUR	94,883	FIX TO CMS	PERPETUAL	YES	TIER 2
CREDIT AGRICOLE S.A.	EUR	24,936	FIXED	17/03/2027	NO	TIER 2
CREDIT AGRICOLE S.A.	EUR	4,387	FIXED	20/04/2028	NO	SR NO PREFERRED
CREDIT AGRICOLE S.A.	EUR	4,967	FIXED	22/04/2034	NO	SR NO PREFERRED
CREDIT AGRICOLE S.A.	EUR	13,300	FIX TO FLOATER	21/09/2029	YES	SR NO PREFERRED
CREDIT AGRICOLE S.A.	EUR	5,072	FIX TO FLOATER	22/04/2026	YES	SR NO PREFERRED
CREDIT AGRICOLE S.A.	EUR	4,802	FIX TO FLOATER	22/04/2027	YES	SR NO PREFERRED
CREDIT AGRICOLE SA/LONDON	EUR	2,938	FIXED	05/03/2029	NO	SR NO PREFERRED
CREDIT AGRICOLE SA/LONDON	EUR	34,066	FIXED	20/12/2026	NO	SR NO PREFERRED
CREDIT LOGEMENT SA	EUR	8,589	FIX TO CMS	15/02/2034	YES	TIER 2
CREDIT MUTUEL ARKEA	EUR	19,840	FIXED	09/02/2029	NO	TIER 2
CREDIT MUTUEL ARKEA	EUR	12,916	FIXED	11/03/2031	NO	TIER 2
CREDIT MUTUEL ARKEA	EUR	19,524	FIX TO FLOATER	11/06/2029	YES	SR NO PREFERRED
CREDIT SUISSE GROUP AG	EUR		FIX TO CMS	PERPETUAL	YES	TIER1
CREDITO EMILIANO HOLDING SPA	EUR	15,000	FIX TO CMS	05/10/2032	YES	TIER 2
CREDITO EMILIANO HOLDING SPA	EUR	12,581	FIX TO CMS	16/12/2030	YES	TIER 2
CREDITO EMILIANO FIDEDING SI A	EUR	978	FIX TO FLOATER	25/10/2025	YES	SR NO PREFERRED
	EUR				YES	
DANSKE BANK	EUR	8,317 9,878	FIX TO CMS FIX TO CMS	09/06/2029 21/06/2029	YES	SR NO PREFERRED TIER 2
DANSKE BANK	EUR	5,234	FIX TO CMS	21/06/2029	YES	SR NO PREFERRED

		Carrying amount			Early	Level of
lssuer	Currency	31/12/23	Interest rate	Maturity	repayment	subordination
DANSKE BANK	EUR	14,872	FIX TO CMS	27/08/2025	YES	SR NO PREFERRED
DEUTSCHE BANK AG	EUR	64,757	FIXED	17/02/2025	NO	TIER 2
DEUTSCHE BANK AG	EUR	21,672	FIXED	20/01/2027	NO	SR NO PREFERRED
DEUTSCHE BANK AG	EUR	5,521	FIX TO CMS	PERPETUAL	YES	TIER 1
DEUTSCHE BANK AG	EUR	20,445	FIX TO FLOATER	05/09/2030	YES	SR NO PREFERRED
DEUTSCHE BANK AG	EUR	14,175	FIX TO FLOATER	17/02/2027	YES	SR NO PREFERRED
DEUTSCHE BANK AG	EUR	22,436	FIX TO FLOATER	17/02/2032	YES	SR NO PREFERRED
DEUTSCHE BANK AG	EUR	2,425	FIX TO FLOATER	19/11/2025	YES	SR NO PREFERRED
DEUTSCHE BANK AG	EUR	932	FIX TO FLOATER	23/02/2028	YES	SR NO PREFERRED
DEUTSCHE BANK AG	EUR	29,669	ZERO COUPON	15/10/2026	NO	SR NO PREFERRED
DEUTSCHE BANK AG	EUR	20,364	ZERO COUPON	20/01/2032	NO	SR NO PREFERRED
DEUTSCHE BANK AG	EUR	52,107	ZERO COUPON	26/11/2042	YES	SR NO PREFERRED
DEUTSCHE BANK AG LONDON	EUR	86,110	INDEXED	01/02/2033	NO	SR NO PREFERRED
DEUTSCHE PFANDBRIEFBANK AG	EUR	2,011	CMS SPREAD	28/06/2027	YES	TIER 2
DZ BANK AG	EUR	18,617	FIXED	05/08/2032	NO	TIER 2
ELECTRICITE DE FRANCE SA	EUR	72,801	FIX TO CMS	PERPETUAL	YES	OTHER CLAUSES
ELIA GROUP SA/NV	EUR	14,990	FIX TO CMS	PERPETUAL	YES	OTHER CLAUSES
ELM BV (HELVETIA SCHWEIZ)	EUR	9,918	FIX TO FLOATER	29/09/2047	YES	TIER 2
ELM BV (SWISS LIFE)	EUR	9,848	FIX TO FLOATER	PERPETUAL	YES	TIER 2
ENEL SPA	EUR	23,438	FIX TO CMS	PERPETUAL	YES	OTHER CLAUSES
ENERGIAS DE PORTUGAL	EUR	16,500	FIX TO CMS	23/04/2083	YES	OTHER CLAUSES
ENGIE SA	EUR	10,631	FIX TO CMS	PERPETUAL	YES	OTHER CLAUSES
ENISPA	EUR	2,153	FIX TO CMS	PERPETUAL	YES	OTHER CLAUSES
ERSTE GROUP BANK AG	EUR	4,503	FIX TO CMS	15/11/2032	YES	TIER 2
GAS NATURAL FENOSA FINANCE BV	EUR	60,879	FIX TO CMS	PERPETUAL	YES	OTHER CLAUSES
GENERALI SPA	EUR	18,501	FIXED	04/05/2026	NO	TIER 2
GENERALI SPA	EUR	32,818	FIX TO FLOATER	08/06/2048	YES	TIER 2
GENERALI SPA	EUR	16,371	FIX TO FLOATER	27/10/2047	YES	TIER 2
GENERALI SPA	EUR	21,856	FIX TO FLOATER	PERPETUAL	YES	TIER1
GROUPAMA SA	EUR	43,300	FIXED	23/01/2027	NO	TIER 2
GROUPAMA SA	EUR	33,160	FIXED	24/09/2028	NO	TIER 2
GROUPAMA SA	EUR	4,913	FIX TO FLOATER	PERPETUAL	YES	TIER 2
HAMBURG COMMERCIAL BANK AG	EUR	1,000	FIXED	18/11/2024	NO	SR NO PREFERRED
HANNOVER RUECKVERSICHERU-REG	EUR	4,213	FIX TO FLOATER	09/10/2039	YES	TIER 2
HANNOVER RUECKVERSICHERU-REG	EUR	27,667	FIX TO FLOATER	PERPETUAL	YES	TIER 2
HEIMSTADEN BOSTAD AB	EUR	2,146	FIX TO CMS	PERPETUAL	YES	OTHER CLAUSES
HOLCIM FINANCE LUX	EUR	992	FIX TO CMS	PERPETUAL	YES	OTHER CLAUSES
HSBC HOLDINGS PLC	EUR	37,529	FIXED	30/06/2025	NO	TIER 2
HSBC HOLDINGS PLC	EUR	1,337	FIX TO CMS	PERPETUAL	YES	TIER1
IBERCAJA BANCO SA	EUR	17,073	FIX TO CMS	23/07/2030	YES	TIER 2
IBERDROLA INTERNATIONAL BV	EUR	2,394	FIX TO CMS	PERPETUAL	YES	OTHER CLAUSES
IKB DEUTSCHE INDUSTRIEBK	EUR	9,500	CMS/CMT	31/01/2028	YES	TIER 2
ING GROEP NV	EUR	37,979	FIX TO CMS	15/02/2029	YES	TIER 2
ING GROEP NV	EUR	10,246	FIX TO CMS	20/02/2035	YES	TIER 2
ING GROEP NV	EUR	514	FIX TO CMS	26/05/2031	YES	TIER 2
INTESA SANPAOLO SPA	EUR	14,935	FIX TO CMS	12/07/2029	YES	TIER 2
INTESA SANPAOLO VITA SPA	EUR	695	FIX TO FLOATER	PERPETUAL	YES	TIER 2
KBC GROEP NV	EUR	2,563	FIX TO CMS	PERPETUAL	YES	TIER 1
KONINKLIJKE KPN NV	EUR	952	FIX TO CMS	PERPETUAL	YES	OTHER CLAUSES
LA BANQUE POSTALE SA	EUR	12,705	FIXED	09/06/2028	NO	TIER 2
LA BANQUE POSTALE SA	EUR	40,316	FIXED	17/01/2030	NO	SR NO PREFERRED

		Carrying amount			Early	Level of
lssuer	Currency	31/12/23	Interest rate	Maturity	repayment	subordination
LA BANQUE POSTALE SA	EUR	8,686	FIXED	23/06/2031	NO	SR NO PREFERRED
LA BANQUE POSTALE SA	EUR	4,356	FIX TO CMS	02/08/2032	YES	TIER 2
LA BANQUE POSTALE SA	EUR	529	FIX TO CMS	PERPETUAL	YES	TIER1
LA MONDIALE SAM	EUR	3,007	FIXED	20/04/2026	YES	TIER 3
LA MONDIALE SAM	EUR	2,716	FIXED	23/06/2031	YES	TIER 2
LA MONDIALE SAM	EUR	2,651	FIX TO CMS	PERPETUAL	YES	TIER1
LA MONDIALE SAM	EUR	57,522	FIX TO CMS	PERPETUAL	YES	TIER 2
LA POSTE SA	EUR	27,538	FIX TO CMS	PERPETUAL	YES	OTHER CLAUSES
LANDESBANK BADEN-WUERTTEMBERG	EUR	15,985	FIXED	28/09/2026	NO	TIER 2
MACIF	EUR	2,949	FIX TO CMS	PERPETUAL	YES	TIER1
MAPFRE SA	EUR	63,342	FIX TO FLOATER	07/09/2048	YES	TIER 2
MAPFRE SA	EUR	11,250	FIX TO FLOATER	31/03/2047	YES	TIER 2
MEDIOBANCA SPA	EUR	8,662	FIXED	23/04/2025	NO	SR NO PREFERRED
MEDIOBANCA SPA	EUR	10,496	FIX TO CMS	23/11/2030	YES	TIER 2
MEDIOBANCA SPA	EUR	4,724	FIX TO FLOATER	02/11/2028	YES	SR NO PREFERRED
MEDIOBANCA SPA	EUR	595,053	INDEXED	21/07/2027	YES	TIER 2
MERCK KGAA	EUR	9,163	FIX TO CMS	25/06/2079	YES	OTHER CLAUSES
MITSUBISHI UFJ INVESTOR S&B LUX SA	EUR	39,302	INDEXED	15/12/2050	NO	TIER 1
MONTE PASCHI SIENA SPA	EUR	20,837	CMS/CMT	18/01/2028	YES	TIER 2
MONTE PASCHI SIENA SPA	EUR	6,192	FIX TO CMS	10/09/2030	YES	TIER 2
MUNICH RE	EUR	21,835	FIX TO FLOATER	26/05/2049	YES	TIER 2
NATIONWIDE BUILDING SOCIETY	EUR	1,462	FIX TO CMS	25/07/2029	YES	TIER 2
NGG FINANCE PLC	EUR	23,502	FIX TO CMS	05/09/2082	YES	OTHER CLAUSES
NN GROUP NV	EUR	10,005	FIX TO FLOATER	08/04/2044	YES	TIER 2
NN GROUP NV	EUR	45,224	FIX TO FLOATER	PERPETUAL	YES	TIER 2
NORDEA BANK APB	EUR	3,993	FIX TO CMS	23/02/2034	YES	TIER 2
NORDEA BANK APB	EUR	5,378	FIX TO CMS	PERPETUAL	YES	TIER1
NYKREDIT REALKREDIT AS	EUR	9,134	FIXED	17/01/2028	NO	SR NO PREFERRED
NYKREDIT REALKREDIT AS	EUR	606	FIXED	20/01/2027	NO	SR NO PREFERRED
OMV AG	EUR	20,601	FIX TO CMS	PERPETUAL	YES	OTHER CLAUSES
ORANGE SA (EX FRANCE TELECOM)	EUR	19,277	FIX TO CMS	PERPETUAL	YES	OTHER CLAUSES
ORSTED A/S (EX DONG ENERGY)	EUR	3,052	FIX TO CMS	09/12/2150	YES	OTHER CLAUSES
P&V ASSURANCES SCRL	EUR	95,000	FIXED	13/07/2028	NO	TIER 2
PHOENIX GROUP HOLDINGS PLC	EUR	23,837	FIXED	24/01/2029	NO	TIER 2
PRUDENTIAL FINANCIAL INC.	EUR	83	FIX TO FLOATER	15/09/2047	YES	TIER 2
RAIFFEISEN BANK INTERNATIONAL AG	EUR	3,943	FIX TO CMS	17/06/2033	YES	TIER 2
RAIFFEISEN BANK INTERNATIONAL AG	EUR	1,253	FIX TO CMS	PERPETUAL	YES	TIER1
RAIFFEISEN BANK INTERNATIONAL AG	EUR	12,071	FIX TO FLOATER	15/09/2028	YES	SR NO PREFERRED
REPSOL INTERNATIONAL FINANCE BV	EUR	18,635	FIX TO CMS	25/03/2075	YES	OTHER CLAUSES
REPSOL INTERNATIONAL FINANCE BV	EUR	30,122	FIX TO CMS	PERPETUAL	YES	OTHER CLAUSES
ROYAL BANK OF SCOTLAND GROUP PLC	EUR	20,000	FIX TO CMS	28/02/2034	YES	TIER 2
SCOR SA	EUR	20,381	FIX TO CMS	08/06/2046	YES	TIER 2
SCOR SA	EUR	9,737	FIX TO CMS	PERPETUAL	YES	TIER 2
SERVIZI ASS. DEL COMMERCIO ESTERO	EUR	7,380	FIX TO CMS	PERPETUAL	YES	TIER 2
SKANDINAVISKA ENSKILDA BANKEN	EUR	13,034	FIXED	07/02/2028	NO	SR NO PREFERRED
SOCIETE GENERALE	EUR	10,462	FIXED	02/06/2033	NO	TIER 2
SOCIETE GENERALE	EUR	30,559	FIXED	12/06/2030	NO	SR NO PREFERRED
SOCIETE GENERALE	EUR	18,178	FIXED	27/02/2025	NO	TIER 2
SOCIETE GENERALE	EUR	13,609	FIXED	27/09/2028	NO	SR NO PREFERRED

	-			ſ		
lssuer	Currency	Carrying amount 31/12/23	Interest rate	Maturity	Early repayment	Level of subordination
SOCIETE GENERALE	EUR		FIX TO FLOATER		YES	
	EUR	26,977		06/12/2030	YES	SR NO PREFERRED
SOCIETE GENERALE	EUR	7,950	FIX TO FLOATER	21/11/2031	YES	SR NO PREFERRED
SOCIETE GENERALE	EUR	7,668	FIX TO FLOATER	22/09/2028 28/09/2029	YES	SR NO PREFERRED
		12,936	FIX TO FLOATER	1 01 0		SR NO PREFERRED
SOCIETÈ EUROPEENNE SATELLITE SOGECAP SA	EUR EUR	5,814	FIX TO CMS FIX TO CMS	PERPETUAL PERPETUAL	YES YES	OTHER CLAUSES TIER 2
SOGECAP SA	EUR	89,599	FIX TO FLOATER		YES	TIER 2
STANDARD CHARTERED PLC	EUR	4,983 18,196	FIX TO FLOATER	16/05/2044 09/09/2030	YES	TIER 2
STANDARD CHARTERED PLC	EUR	6,248	FIX TO CMS	PERPETUAL	YES	OTHER CLAUSES
	EUR		STEP UP		NO	
SUPERSTRADA PEDEMONTANA VENETA SVENSKA HANDELSBANKEN AB	EUR	14,402	FIXED	30/06/2027	NO	OTHER CLAUSES SR NO PREFERRED
		907		23/02/2029	YES	
SVENSKA HANDELSBANKEN AB	EUR	9,421	FIX TO CMS	01/06/2033		TIER 2 SR NO PREFERRED
SWEDBANK AB	EUR	97	FIXED	05/09/2030	NO	
SWEDBANK AB	EUR	486	FIXED	09/10/2024	NO	SR NO PREFERRED
SWEDBANK AB	EUR	8,172	FIXED	11/07/2028	NO	SR NO PREFERRED
SWEDBANK AB	EUR	2,314	FIXED	17/02/2027	NO	SR NO PREFERRED
SWEDBANK AB	EUR	2,757	FIX TO CMS	20/05/2027	YES	SR NO PREFERRED
SWISS LIFE AG	EUR	213	FIX TO CMS	PERPETUAL	YES	TIER 2
SWISS RE FINANCE UK PLC	EUR	8,779	FIX TO CMS	04/06/2052	YES	TIER 2
SYENSQO SA	EUR	2,363	FIX TO CMS	PERPETUAL	YES	OTHER CLAUSES
SYNETERISTIKI INSURANCE CO. INC.	EUR	1,500	INDEXED	PERPETUAL	YES	TIER1
TALANX AG	EUR	53,909	FIX TO FLOATER	05/12/2047	YES	TIER 2
TELEFONICA EUROPE BV	EUR	70,044	FIX TO CMS	PERPETUAL	YES	OTHER CLAUSES
THE SOUTHERN COMPANY	EUR	13,996	FIX TO CMS	15/09/2081	YES	OTHER CLAUSES
TOTALENERGIES SA	EUR	9,558	FIX TO CMS	PERPETUAL	YES	OTHER CLAUSES
UBS GROUP AG	EUR	590	FIX TO CMS	PERPETUAL	YES	TIER1
UNICAJA BANCO SA	EUR	7,988	FIX TO CMS	11/09/2028	YES	SR NO PREFERRED
UNICAJA BANCO SA	EUR	579	FIX TO CMS	13/11/2029	YES	TIER 2
UNICAJA BANCO SA	EUR	5,117	FIX TO CMS	15/11/2027	YES	SR NO PREFERRED
UNICREDIT SPA	EUR	17,361	FIXED	20/01/2030	NO	SR NO PREFERRED
UNICREDIT SPA	EUR	23,521	FIX TO CMS	15/01/2032	YES	TIER 2
UNICREDIT SPA	EUR	17,896	FIX TO CMS	19/06/2032	YES	TIER 2
UNICREDIT SPA	EUR	35,971	FIX TO CMS	20/02/2029	YES	TIER 2
UNICREDIT SPA	EUR	23,910	FIX TO CMS	PERPETUAL	YES	TIER1
UNICREDIT SPA	EUR	9,939	FIX TO FLOATER	16/02/2029	YES	SR NO PREFERRED
UNICREDIT SPA	EUR	15,976	FIX TO FLOATER	20/01/2026	YES	SR NO PREFERRED
UNICREDIT SPA	EUR	16,724	FIX TO FLOATER	22/07/2027	YES	SR NO PREFERRED
VATTENFALL AB	EUR	30,981	FIX TO CMS	19/03/2077	YES	OTHER CLAUSES
VENETO BANCA SPA	EUR	75	CMS SPREAD	01/12/2025	YES	TIER 2
VEOLIA ENVIRONNEMENT SA	EUR	943	FIX TO CMS	PERPETUAL	YES	OTHER CLAUSES
VITTORIA ASSICURAZIONI SPA	EUR	30,000	FIXED	11/07/2028	NO	TIER 2
VODAFONE GROUP PLC	EUR	15,145	FIX TO CMS	03/01/2079	YES	OTHER CLAUSES
VODAFONE GROUP PLC	EUR	1,354	FIX TO CMS	27/08/2080	YES	OTHER CLAUSES
VODAFONE GROUP PLC	EUR	497	FIX TO CMS	30/08/2084	YES	OTHER CLAUSES
VOLKSWAGEN INT.NAL FINANCE NV	EUR	15,052	FIX TO CMS	PERPETUAL	YES	OTHER CLAUSES
WFD UNIBAIL-RODAMCO NV	EUR	20,723	FIX TO CMS	PERPETUAL	YES	OTHER CLAUSES
ZURICH FINANCE (IRELAND) DAC	EUR		FIX TO FLOATER	17/12/2052	YES	TIER 2
	LUN	1,577	TIXTOTLOATLIN	1//12/2052	1 LJ	HLR 2
Total		5,348,044				

List of properties

inounco in c					
					Write-backs and
Property	Property		Net Carrying amount	Purchases and	reversals of
type (*)	code	Address	31/12/2022	other Increases	impairment losses
2	0345	To - Chieri - Vicolo S.Antonio-Via V.Emanuele li Snc	146		•
2	2035	To - Collegno - Viale Gramsci 24	38		
2	0248	To - Ivrea - Via Monte Stella 6	501		
2	0251	To - Rivarolo Canavese - V.Gallo Pecca 22	176		
2	0178	To - Torino - C.So Turati 74	54		
2	0162	To - Torino - Corso Dante 119	502		
1	0019	To - Torino - Corso Galileo Galilei 12/14	31,672	20,995	
2	0019	To - Torino - Corso Galileo Galilei 12/14	1,886	1,166	
1	7560	To - Torino - Corso Vittorio Emanuele 8, 3	78	3	
2	7560	To - Torino - Corso Vittorio Emanuele 8, 3	497	14	
1	1109	To - Torino - Lungo Dora Firenze 71	26,028	226	
2	1109	To - Torino - Lungo Dora Firenze 71	1,222	9	
2	0303	To - Torino - Via Arsenale 5	7,418	63	
2	3510		16,525	266	
1	0284	To - Torino - Via Carlo Alberto 59	2,658	21	
2	0284	To - Torino - Via Carlo Alberto 59	1,902	10	
1	3511	To - Torino - Via Marenco 15	17,298	723	
2	3511	To - Torino - Via Marenco 15	50	2	
2	0197		53		
2	0206	To - Venaria - Via Tripoli 17	49		
2	0328	Vc - Borgosesia - Via G. Ferrari 15	87		
2	3003		1,030	16	
1	0313		52		
2	0313		83		
2	2254	Al - Alessandria - Via Trotti 44/46	106		
2	0033	Bi - Biella - Via Cova 10/A	79		
3	0525	Im - San Remo - Monte Bignone S.N.C.	22		
2		Ge - Camogli - Fabbricati Non Abitativi Camogli Viale Gaggini 1	85		
3	0543		53		
2	0540		4,946	1	
2	0334		417		
2	0067		65		
3	0542	Ge - Santa Margherita Ligure - Terreni S.Margherita Ligure Snc			
2	3009		37		
1	7365	0	130	5	
2	2259		113	5	
2	1044		166		
2	0151		34		
1		Va - Varese - Via Carcano, 2	175		

Transfers between usage classes	Sales and other decreases	Value adjustments	Depreciation for the year	Net Carrying amount 31/12/2023	Current value 31/12/2023	Total depreciation	Total write-backs	Total write-downs
		,	7	139	187	100		
			2	36	90	20	5	
			16	485	475	149	5	
			8	168	285	94		
			3	52	215	33	40	
			-	502	975	114	308	
-			1,717	50,951	66,748	22,989	2,933	
			103	2,949	4,252	1,449	187	
-			8	73	217	184	37	
-			49	462	1,393	1,177	235	
			782	25,472	20,982	5,692		
			37	1,194	1,018	271		
			209	7,271	7,800	3,151		573
			516	16,275	11,800	2,794		
			212	2,467	4,113	4,615		
			135	1,777	2,367	2,718		
			511	17,511	18,346	4,034		
			1	51	54	12		
			2	51	243	28	42	
			2	47	198	26	36	
			4	83	145	49		
				1,046	1,000	1,176		3,896
			3	49	92	36		
			4	78	138	57		
			5	101	110	59		7
			4	76	310	43	64	
				22	35			
				85	100	4		9
				53	310			
			87	4,860	5,950	4,579		3,762
			8	409	560	35		
			3	61	200	51	43	
				1	1			1
				37	38			99
			10	125	305	222		
			5	108	128	61		
			8	159	315	95		
			2	33	190	19	25	
			7	169	265	58	68	

List of properties

Property	Property		Net Carrying amount	Purchases and	Write-backs and reversals o
type (*)	code		31/12/2022	other Increases	impairment losse
1	0007	Co - Como - Via Innocenzo Xi 13		2	
2	0007	Co - Como - Via Innocenzo Xi 13		5	
2	2037	Co - Como - Via Innocenzo Xi 13	205		
1	8110	Co - Como - Via Innocenzo Xi, 13	1,249		
2	8110	Co - Como - Via Innocenzo Xi, 13	2,494		
2	0264	Mi - Corsico - Via Vittorio Emanuele 10	156		
2	2075	Mi - Legnano - Corso Italia 54	93		
2	0265	Mi - Legnano - Via Porta / Corso Sempione 164	189		
2	0555	Mi - Milano - C.So B. Aires 77-79-Via Doria 56			
1	2122	Mi - Milano - Corso Di Porta Romana 19	38,888	382	
2	2122	Mi - Milano - Corso Di Porta Romana 19	7,566	54	
3	0005	Mi - Milano - Localita Trenno Snc			
3	3072	Mi - Milano - Localita Trenno Snc	808		
2	0005	Mi - Milano - Localita Trenno Snc			
2	0086	Mi - Milano - P.Za Garibaldi 8	48		
1	7701	Mi - Milano - Piazza Missori 2	90		
2	3075	Mi - Milano - Piazza Missori 2	27		
2	7701	Mi - Milano - Piazza Missori 2	2,899		
2	0078	Mi - Milano - Piazza Segesta 4	31		
2	3018	Mi - Milano - Via Brugnatelli / Via Ettore Ponti Snc			
2	3039	Mi - Milano - Via Bugatti 13 - Lotto M14_Edificio P1	289		
2	2097	Mi - Milano - Via Casati, 39	1,664	12	
2	0304	Mi - Milano - Via Castellanza 6/8/10	2,311	19	
2	0239	Mi - Milano - Via Cechov 48	103		
2	2222	Mi - Milano - Via Conservatorio 15	14,717	27	
2	2223	Mi - Milano - Via Conservatorio 17	10,608	127	
2	3042	Mi - Milano - Via G. Sanv Rosselli 1 - Lotto M14 Edificio Q3	205		
2	0545	Mi - Milano - Via Larga 26	8,878	13	
2	0095	Mi - Milano - Via Palmanova 189	60	-	
1	2121	Mi - Milano - Via Pantano 26	585		
2	2121	Mi - Milano - Via Pantano 26	673		
1	2244	Mi - Milano - Via Rasori 2	1		
2	3058		6		
3	3031	Mi - Milano - Via Romano' _Cascina Malghera 42	745		
2	3031	Mi - Milano - Via Romano' _Cascina Malghera 42	364		
2	0006	Mi - Milano - Via Roncaglia 14	5		
2	0298	Mi - Milano - Via Treccani Degli Alfieri 16-18-20-22-24-26	20,499	1,648	
2	3016	Mi - Milano - Via Trenco-Lampugnano Snc	13	1,040	
2		Mi - Milano - Viale Richard-Morimondo-Viale Famagosta Snc	1		
2	2227	Mi - Milano - Viale Hichard Hornor mondo-Viale Parragosta Sinc	9,713	74	
2		Mi - Mitano - Viale Oniona, 70 Mi - Paderno Dugnano - Via Cadorna Ang. Via Pepe,2 (Via Piaggio 2)	9,713	34	

Transfers between usage classes	Sales and other decreases	Value adjustments	Depreciation for the year	Net Carrying amount 31/12/2023	Current value 31/12/2023	Total depreciation	Total write-backs	Total write-downs
1,233			49	1,186	1,446	982		
2,666			100	2,571	2,734	1,840	87	
(203)			2					
(1,233)			16					
(2,463)			31					
			4	151	210	102		
			4	89	390	50	54	
			8	180	390	101		
					19			
991			1,007	39,254	54,392	7,864		55
(991)			203	6,425	7,708	1,309		
1,687				1,687	1,898			129
(808)								
227			4	224	2	24		176
			2	46	153	26	37	
			5	86	244	69	22	
(26)								
26			151	2,774	8,196	2,268	716	
			1	30	30	5		
					1			
	289							
			52	1,623	4,070	378	482	
	258			2,071	2,555	303		
			5	99	170	56		
			329	14,415	30,400	3,178		
			238	10,497	24,600	2,220		
				205	270			20
			395	8,496	14,800	4,688		456
			1	58	160	31	51	
			15	570	670	113		50
			16	656	875	97		59
				1	10	4		
()				6	6			26
(745)								
(362)			2					
			(4	35	5	2	
			620	21,526	36,500	1,956		
				13	20			
						1.000		1,660
			255 9	9,492 187	12,100 300	1,082 110		1,000

List of properties

Property type (*)	Property	Address	Net Carrying amount 31/12/2022	Purchases and other Increases	Write-backs an reversals o impairment losse
		Mi - Pieve Emanuele - Via Dei Platani Snc	- / /	other increases	unpaument tosse
2	3052	Mi - Rozzano - Via Torino 85	220 147		
1	4357	-	92,324	3,456	
2	4357	Mi - San Donato Milanese - Via Dell'Unione Europea 3	54,180	1,617	
2		Bg - Lovere - Via S. Maria 35	72	.,017	
2	2044		56		
2	2143		163		
2	7520		147		
2	0104	Mb - Monza - Via S.Martino 2	112		
2	2018	Bz - Bolzano - Via Perathoner 5	76		
2	3030	Tn - Campo Carlo Magno - Via Cima Tosa	1,916		
2		Vr - Verona - Corso Cavour 35	344		
2	0322		173		
2	0262	Vi - Camisano Vicentino - Via Roma / Via Stadio 7	127		
2	4375	Vi - Vicenza - C.So Felice E Fortunato 300	730		
2	2257	Bl - Belluno - Via Feltre 244	38		
2	0337	Tv - Castelfranco Veneto - Via M. Podgora / Borgo Vicenza 42	176		
1	3204	Tv - Treviso - Via Pennacchi 1	723	21	
2	3204	Tv - Treviso - Via Pennacchi 1	787	19	
2	0512	Tv - Vittorio Veneto - L.Go Med.D'Oro Bortolotto, 1	203		
2	0358	Ro - Ficarolo - Via Giglioli 5/1 - P.Zza Marconi 25	65		
2	0485	Ud - Tarvisio - Via Roma 35	45		
2	0490	Ud - Tolmezzo - Via Roma 9/A	178		
1	0502	Ud - Udine - Via Poscolle,71 - M.Volpe,5	392	25	
1	0533	Ts - Trieste - Via Carducci 29	1,075	2	
2	0533	Ts - Trieste - Via Carducci 29	3,986	11	
2	7731	Ts - Trieste - Via Marconi 6/8	99		
2	0119	Pr - Parma - Via Collegio Nobili 4	80		
2	4378	Pr - Parma - Via Saffi 82/B	2,776	3	
2		Mo - Modena - Piazza Medaglie D'Oro, 1	73		
3	0523	Mo - Modena - Via M.Buonarroti Snc	20		
2	2272	Mo - Modena - Via Rainusso 130	199		
2		Mo - Modena - Via Tabboni 9-11-13 / Viale Fabrizi 21	196		
2	5212	Mo - Modena - Viale Trento E Trieste 13	308		
2	0085		25,215		
1	4359	Bo - Bologna - Piazza Della Costituzione 2	22,445	132	
2		Bo - Bologna - Piazza Della Costituzione 2	43,148	199	
1		Bo - Bologna - Via Calzoni 8	8,632	224	
2	4351		2,790	59	
1		Bo - Bologna - Via Dei Fornacia 27 E 31	8,575	96	
2		Bo - Bologna - Via Dei Fornacia 27 E 31	430	3	
1	4349		3,597	20	
2		Bo - Bologna - Via Del Gomito 1 Bo - Bologna - Via Del Pilastro 52	8,673	41	

	22		Current value 31/12/2023	amount 31/12/2023	Depreciation for the year	Value adjustments	Sales and other decreases	between usage classes
961 588 4	72		220	220				
588 4	رے	79	340	141	7			
4	961	47,659	104,717	92,453	3,327			
	588	21,373	59,783	54,015	1,783			
35		40	110	69	3			
	35	30	154	54	3			
23		71	190	157	7			
	118	263	516	135	12			
84		60	700	107	5			
65 13		41	305	72	3			
357	357	1,145	2,330	1,817	89		11	
		192	545	328 166	16 8			
		97 68	290 211		6			
256			650	121 698				
256		390 21	104	37	32			
12		126	217	167	9			
374		120	830	723	21			
414		172	930	725	22			
		147	256	193	10			
6	6	37	101	62	3			
		26	68	43	2			
		101	300	170	8			
		197	540	398	18			
					12		1,065	
					42		3,956	
1	1	131	350	92	7			
48	48	42	501	76	4			
742		617	2,700	2,727	52			
47	47	39	335	69	3			
			70	20				
		132	350	189	10			
85		79	640	188	8			
82	82	174	435	294	14			
680		13,225	27,800	24,107	1,108			()
39 788		9,780	23,924	21,774	731			(71)
76 1,535		16,205	44,626	42,067	1,352			71
	428	5,103	7,956	8,479	378			
129	129	1,569	2,544	2,728	120			
		1,859 71	5,890 240	8,415 421	256 12			
418 280	418	/1 1,285	3,415	3,503	12			
	1,045	3,176	8,385	8,439	275			
	553	5,524	0, <u>305</u> 14,100	0,4 <u>39</u> 17,308	459			

List of properties

Amounts in e	~				
					Write-backs and
Property type (*)	Property	Address	Net Carrying amount 31/12/2022	Purchases and other Increases	reversals of impairment losses
	code				unpaument losses
2	8100		384	4	
2	7381	Bo - Bologna - Via Delle Lame 114	236		
2	3106		15,957	3	
2	3109	Bo - Bologna - Via Larga 8 - Parcheggio	15,448	8	
2	3108		17,932	953	
1	3105	Bo - Bologna - Via Larga 8 - Torre	18,369	102	
2	3105		75,123	414	
1	3107		3,309	26	
2	3107	Bo - Bologna - Via Larga 8 - Uffici	5,242	29	
2	3103	Bo - Bologna - Via Larga Fronte Strada	1,635	192	
2	4298	Bo - Bologna - Via Marziale 17-19-23-31	1,017	44	
2	4253	Bo - Bologna - Via Mentana 2	2,024	62	
2	0218		172		
2	4310	Bo - Bologna - Via Rolli 7-9	765		
2	0325	Bo - Bologna - Via Savigno 1	197		
1	4081	Bo - Bologna - Via Stalingrado 45-53	64,928	1,062	
2	4081	Bo - Bologna - Via Stalingrado 45-53	7,326	101	
2	2300	Bo - Bologna - Via Ugo Bassi 4-V. Terribilia 4-V. Della Zecca 2	37,074	3,220	
2	4294	Bo - Bologna - Via Zacchi 1-3	535		
2	4257	Bo - Bologna - Via Zago 2/2	615		
2	4356	Bo - Bologna - Viale Majani 2	2,314		
2	4355	Bo - Bologna - Viale Masini 26-56	5,920		
2	0263	Bo - Castel Maggiore - Via Gramsci 192	139	6	
2	4297	Bo - Crespellano - Via 2 Agosto 1980	3,278		
2	0088	Bo - San Lazzaro Di Savena - Via Fantini - Via Palazzetti 1 - Albergo	14,197	531	
2	0052	Ra - Faenza - Corso Mazzini 54/2	64		
2	2165	Ra - Ravenna - Via Cesarea 11	86		
1	4377	Ra - Ravenna - Via Faentina 106	31		
2	4377	Ra - Ravenna - Via Faentina 106	1,847	3	
2	0462	Ra - Ravenna - Via Porta Aurea 14	364		
2	2033	Fc - Cesena - Vicolo Cesuola 14	78		
2	4380	Fc - Forli' - Via Pietro Maroncelli 10	5,611	84	
1	0130	Rn - Rimini - Via Roma 102	35		
2	0130	Rn - Rimini - Via Roma 102	75		
2	2153	Pu - Pesaro - Via Ardizi 14	51		
2	4372		752		
- 1	4138		220	9	
2		An - Ancona - Via Mamiani 4-6	1,249		

Transfers between usage classes	Sales and other decreases	Value adjustments	Depreciation for the year	Net Carrying amount 31/12/2023	Current value 31/12/2023	Total depreciation	Total write-backs	Total write-downs
			25	363	510	575		125
			26	210	825	645	38	
			507	15,453	22,000	5,774		3,082
			495	14,961	15,700	5,426		2,311
			587	18,298	19,500	6,131		2,896
			591	17,879	18,868	6,357		2,659
			2,419	73,119	77,032	25,972		10,854
1,241			142	4,434	4,659	1,570		714
(1,241)			136	3,893	4,841	1,418		672
			46	1,781	2,355	185		
	151		31	879	1,165	84		
			90	1,996	2,200	1,040	517	
			7	164	335	70	6	
			24	740	1,105	73		
			9	188	330	110	67	
			2,900	63,091	78,540	53,070	27,968	
			312	7,115	9,110	5,461	3,226	
			741	39,553	40,800	5,504		15,696
			17	518	710	55		
			20	595	1,390	59		
			99	2,215	2,475	1,086	353	337
			189	5,731	5,940	584		265
			6	139	300	75		
			100	3,178	3,715	2,844	135	
			469	14,259	15,350	5,032		1,156
			3	61	243	35	43	
			4	83	240	46		5
			1	30	32	18		
			83	1,767	2,008	986		
			17	347	407	206		12
			4	75	196	42		
			169	5,526	6,000	2,072		1,082
			2	34	213	19	27	
			3	71	452	40	57	
			2	49	200	28		
			35	717	831	456		403
			16	213	307	337	175	
			37	1,212	1,400	340		447

List of properties

Property type (*)	Property code	Address	Net Carrying amount 31/12/2022	Purchases and other Increases	Write-backs an reversals o impairment losse
2	0027	An - Ancona - Via Rismondo 14	81	25	
2	7555	Ap - San Benedetto Del Tronto - Via De Gasperi 51	21		
2	0356	Fm - Fermo - P.Zza Del Popolo 37	121		
2	0335	Lu - Capannori - Via Delle Poste Snc	157		
2	0449	Pt - Pescia - Via Galeotti 59/61	97		
2	0452	Pt - Pistoia - Via B.Buozzi 18	216		
2	0123	Pt - Pistoia - Via Stadio 6/A	94		
2	0332	Fi - Campi Bisenzio - Via Dei Tintori 11	196		
1	3502	Fi - Firenze - Piazza Della Liberta' 6	63,576	518	
2	3502	Fi - Firenze - Piazza Della Liberta' 6	3,604	25	
4	-	Fi - Firenze - Posti Auto Parterre Via Madanna Della Tosse 9	2,279		
2		Fi - Firenze - Via Benedetto Marcello 2	51		
2	0383	Fi - Firenze - Via L.II Magnifico 2-Via Toscanelli 1-3	6,961	363	
2	0235	Fi - Firenze - Via Lanza 73	125		
1	3501	Fi - Firenze - Via Monaco 6 /Via Ghiacciaie 3	11,403	23	
2	0386	Fi - Firenze - Via Ricasoli, 48	3,368		
2	0402	Fi - Firenze - Viale G. Matteotti 60	8,683	147	
2	0400	Fi - Firenze - Viale Matteotti 50/A	1,233		
2	0376	Fi - Firenze - Viale Matteotti 64 - Via Fra' Bartolomeo 64	5,895	294	
2	0369	Fi - Firenze - Viale S. Lavagnini N. 3-5	1,680	12	
2	0377	Fi - Firenze - Viale S. Lavagnini N. 7	5,686	12	
2	2160	Fi - Pontassieve - Via Roma 10	49		
2	0155	Fi - Sesto Fiorentino - Via Dante 44-46	95		
2	0422	Li - Livorno - Via Grande 110 - P.Za Grande 3	245		
2	2028	Pi - Cascina - Via Tosco Romagnola 248/E	66		
1	0122	Pi - Pisa - Via Manzoni 11	1,213	5	
1	7532	Pi - Pisa - Via Puccini 14	174	3	
2	2162	Pi - Pontedera - Via Aurelio Saffi 4	48		
2	0456	Pi - Pontedera - Via Della Misericordia 22	115		
1	2004	Ar - Arezzo - Via Xxv Aprile 18/34	375	17	
2	0453	Si - Poggibonsi - Via Xx Settembre 58	119		
2	0405	Gr - Follonica - Via Santini N. 7/C	55		
2		Po - Prato - Via Tacca 8	177		
2	0446	Pg - Perugia - Via Cortonese Ang. Via Romeo Gallenga 120	173		
2	0483	Pg - Spoleto - Via Flaminia, 3	118		
2	0129	Ri - Rieti - Via Delle Orchidee 9	66		
3	3029	Rm - Roma - Castelnuovo Di Porto	3,420		
2	0134		237		
1	4361	Rm - Roma - Piazza Esquilino 12 /Via Farini 17	25,524	32	
2	4361	Rm - Roma - Piazza Esquilino 12 /Via Farini 17	11,092	5	
1	4272	Rm - Roma - Piazza Esquilino 5/Via Farini 5	15,543	28	
2	4272	Rm - Roma - Piazza Esquilino 5/Via Farini 5	26,906	14	
2	0089	Rm - Roma - Piazza Priscilla 4	4,399	1,405	

Total write-downs	Total write-backs	Total depreciation	Current value 31/12/2023	Net Carrying amount 31/12/2023	Depreciation for the year	Value adjustments	Sales and other decreases	Transfers between usage classes
	56	40	536	102	4			
					1		20	
11		53	146	116	5			
11		111	226	149	8			
5	5	57	140	93	5			
					9		207	
	70	51	456	90	4			
		110	285	187	9			
		14,222	65,136	62,206	1,887			
		813	3,764	3,522	107			
		350	1,965	2,279				
	41	65	300	48	3			
466		2,315	9,700	7,324				
		55	365	120	5			
		2,270	7,800	11,085	342			
1,222		467	3,790	3,278	90			
469		1,684	10,000	8,645	186			
15		309	1,000	899	29		306	
520		657	6,290	6,051	138			
193		165	1,740	1,650	41			
2,774		431	6,050	5,580	118			
	6	27	143	47	2			
0	75	51	465	90	4			
8		213	265	232	13			
14	21	36	138	63	3			
	21 6	478	1,660	1,169	49			
	38	72 26	140 140	169 46	7			
	14	66	140	110	5			
24	14	131	525	377	15			
24	3	68	245	114	5			
	1	31	98	53	3			
	109	95	580	169	8			
	109	78	240	165	7			
		67	170	113	5			
	43	36	125	63	3			
972	-c-		3,390	3,420	5			
5/2	166	135	550	226	11			
	3,490	15,215	43,845	32,985	975			8,405
	272	876	3,055	2,538	154			(8,405)
	16,758	16,740	49,148	32,913	870			18,212
	4,266	3,792	11,697	8,268	439			(18,212)
		266	5,640	5,651	152			, · · /

List of properties

Amounts in €k

Property type (*)	Property code	Address	Net Carrying amount 31/12/2022	Purchases and other Increases	Write-backs and reversals of impairment losses
2		Rm - Roma - Roma - Via Ciro Menotti 24	761		
2		Rm - Roma - Via Aladino Govoni, 24/43	58,095	1,606	
2	2172	Rm - Roma - Via Castellini, 13	634	1,000	
3	3061	Rm - Roma - Via Della Cesarina 3	3,590		
2	0091	Rm - Roma - Via Paisiello 40	3,680	470	
2	0145	Rm - Roma - Via R.Da Forli' 4	81	<i>U</i> ·	
2	10	Rm - Roma - Via Tevere 31	437	238	
3	-	Rm - Roma - Via Tor Carbone - Parco Appia Antica Snc	8		
3		Rm - Roma - Via Tor Di Quinto Snc	421		
1	0440	Na - Napoli - Centro Direzionale Lotto C2	5,134	50	
2		Na - Napoli - Centro Direzionale Lotto C2	307	16	
3	2213	Sa - Vietri Sul Mare - Via Vietri Snc			
2	0047	Ch - Chieti - Viale Europa 43	65		
2	0077	Le - Lecce - Via Cesare Battisti 28	73		
1	0012	Rc - Reggio Calabria - Via Ibico 1	386	32	
2	4369	Tp - Marsala - Via Salemi 15	78		
2		Me - Messina - Via Xxvii Luglio 195	1,835	2	
1	1004	Ct - Catania - Corso Italia 72	681	5	
2	0338	Ct - Catania - Sicilia 48/56 - Rizzo 29 - Puccini 28	2		
1	0042	Ct - Catania - Via Del Bosco 298/A			
2	0042	Ct - Catania - Via Del Bosco 298/A	54		
1	0233	Ct - Catania - Via G. Castorina 43	69		
1	0002	Ct - Catania - Via Torino 73	554	213	
3	2216	Ct - Vizzini - Podere Maguli Snc	8		
1	1003	Ca - Cagliari - Viale Diaz 29	1,225	14	
2	3020	Ca - Villasimius - Localita' Campulongu Snc	5,123		
2	0486	Ot - Tempio Pausania - Via S. Lorenzo 21	41		
3	0557	Es - Estero - Lago Esperanza De Alicudia			
		GRAND TOTAL	1,139,447	44,717	
		TOTAL PROPERTY FOR CORPORATE BUSINESS	486,659	28,995	
		TOTAL PROPERTY FOR USE BY THIRD PARTIES	641,412	15,722	
		TOTAL OTHER PROPERTY	9,096		
		TOTAL OTHER PROPERTY RIGHTS	2,279		
		FIXED ASSETS IN PROGRESS AND PAYMENTS ON ACCOUNT			

(*) Property type

1 = Property for corporate business

2 = Property for use by third parties

3 = Other property

4 = Other property rights

5 = Fixed assets in progress and payments on account

Transfers between usage classes	Sales and other decreases	Value adjustments	Depreciation for the year	Net Carrying amount 31/12/2023	Current value 31/12/2023	Total depreciation	Total write-backs	Total write-downs
		,	,	761	970	825		
			1,354	58,346	61,600	3,999		
	302		24	308	615	172		83
				3,590	3,590			1,273
			114	4,036	4,410	170		211
			4	77	222	43	24	
			14	661	650	21		
				8	17			
				421	1,180			
(1,893)			209	3,083	2,801	1,598		
1,893			30	2,186	1,999	1,139		
			3	62	265	35	46	
			3	69	370	39	52	
			20	397	470	278	17	
			3	75	103	34		28
			96	1,741	1,980	1,640		3,674
			43	644	1,740	778	60	
				2	5	1		
	53		1					
			12	57	460	349	14	
			83	683	2,090	2,165		
	8							
			58	1,181	2,195	761	32	
			183	4,940	4,960	1,434		15,265
			2	39	69	23		
					2			11
	6,626		36,689	1,140,849	1,353,128	428,604	68,965	95,848
26,886	1,066		17,879	523,596	609,830	234,851	54,027	13,869
(27,020)	5,552		18,810	605,751	730,839	193,403	14,938	79,593
135	8			9,223	10,493			2,386
				2,279	1,965	350		





STATEMENT ON THE FINANCIAL STATEMENTS

STATEMENTS In accordance with Art. 81-ter of CONSOB Regulation no. 11971 of 14 May 1999



STATEMENT ON THE FINANCIAL STATEMENTS IN ACCORDANCE WITH ART. 81-ter, CONSOB REGULATION No. 11971 OF 14 MAY 1999 AND SUBSEQUENT AMENDMENTS AND ADDITIONS

- 1. The undersigned, Matteo Laterza, as Chief Executive Officer and Luca Zaccherini, as Manager in charge of financial reporting of Unipolsai Assicurazioni S.p.A., hereby certify, also taking into account the provisions of Art. 154-bis, paragraphs 3 and 4 of Legislative Decree 58 of 24 February 1998:
 - the adequacy in relation to the characteristics of the company and
 - the effective application,

of the administrative and accounting procedures for the preparation of the **financial statements** for the period 1 January 2023 - 31 December 2023.

- 2. The assessment of the adequacy of the administrative and accounting procedures for preparing the financial statements at 31 December 2023 is based on a process defined by Unipol Gruppo S.p.A., inspired by the COSO Framework (Internal Control Integrated Framework, issued by the Committee of Sponsoring Organisations of the Treadway Commission), internationally recognised as the reference standards for the implementation and evaluation of internal control systems.
- 3. It is also certified that:

3.1. The financial statements at 31 December 2023:

- were prepared in compliance with provisions of the Civil Code and the national accounting principles approved by the OIC (Italian Accounting Standards Setter);
- correspond to the book results and accounting records;
- are suitable to provide a true and fair view of the equity, economic and financial situation of the issuer;
- 3.2. the management report includes a reliable analysis of the performance and of the operating result, and of the situation of the issuer, together with a description of the main risks and uncertainties to which it is exposed.

Bologna, 21 March 2024

The Manager in charge

The Chief Executive Officer
Matteo Laterza

of financial reporting Luca Zaccherini

UnipolSai Assicurazioni S.p.A.



Sede Legale: via Stalingrado, 45 - 40128 Bologna (Italia) - unipolsaiassicurazioni@pec.unipol.it - tel. +39 051 507/111 - fax +39 051 7096584 Capitale sociale i.v. Euro 2.031.456338.00 - Registro delle Imprese di Bologna, C.F. 00818570012 - P. IVA 03740811207 - R.E.A. 511469 Società soggetta all'attività di direzione e coordinamento di Unipol Gruppo S.p.A., iscritta all'Albo Imprese di Assicurazione e riassicurazione Sez. I al n. 1.00006 e facente parte del Gruppo Assicurativo Unipol iscritto all'Albo delle società capogruppo al n. 046 www.unipolsai.com - www.unipolsai.it



BOARD OF STATUTORY AUDITORS' REPORT

Report of the Board of Statutory Auditors to the Shareholders' Meeting of UnipolSai Assicurazioni S.p.A., prepared pursuant to Art. 153 of Legislative Decree no. 58/1998

Dear Shareholders,

In the year ending 31 December 2023, the Board of Statutory Auditors carried out the activities within its competence, also acting as Internal Control and Audit Committee, pursuant to the applicable legal and regulatory provisions⁶, taking into account the Rules of Conduct of the Consiglio Nazionale dei Dottori Commercialisti e degli Esperti Contabili (National Institute of Chartered Accountants), the communications issued by CONSOB at this regard (in particular, communication no. DEM/1025564 of 6 April 2001 as amended), as well as the instructions laid out in the Corporate Governance Code for listed companies ("Corporate Governance Code").

In compliance with Art. 153 of Italian Legislative Decree no. 58 of 24 February 1998 ("**Consolidated Law on Finance**" or "**TUF**"), the Board of Statutory Auditors therefore reports on its supervisory activity.

1. Activities of the Board of Statutory Auditors in the financial year ending 31 December 2023

In 2023, the Board of Statutory Auditors exercised its supervision, holding 19 meetings, which had an average length of approximately one hour and forty minutes.

The Board of Statutory Auditors also took part in:

- the 8 Meetings of the Board of Directors;
- the 15 meetings of the Control and Risk Committee;
- the 13 meetings of the Committee for Transactions with Related Parties ("Related Party Transactions Committee");
- the 3 meetings of the Remuneration Committee,
- the 4 meetings of the Appointments, Governance and Sustainability Committee;
- the 4 induction sessions. For the topics covered in these in-depth analyses, please refer to the Annual Report on corporate governance and ownership structures for 2023 (the **"Governance Report**").

As part of its activities aimed at the mutual exchange of information between the bodies and functions involved in the internal control and risk management system, the Board of Statutory Auditors also met with:

- the Chief Risk Officer and the Heads of Audit, of the Compliance and Anti-Money Laundering Function (jointly, "Control Functions"), and the Head of the Actuarial Function (jointly with the Control Functions, "Key Functions"), the Manager in charge of financial reporting ("Financial Reporting Officer"), as well as the Heads and/or representatives of the company functions each time involved by the supervisory activities of the Control Body;
- the Managers of the UnipolSai Previdenza Open Pension Fund and the Unipol Futuro Presente and UnipolSai Previdenza Futura Individual Pension Plans (the "Open Pension Fund" and the "Individual Pension Plans") established by UnipolSai;
- the Supervisory Board established pursuant to Italian Legislative Decree no. 231 of 8 June 2001 ("Italian Legislative Decree no. 231/2001"), Art. 6, paragraph 1, letter b);
- the representatives of the independent auditors, EY S.p.A. (hereinafter also "EY" or "Independent Auditors"), within the framework of relationships between control body and independent auditors required by laws and regulations in force.

6

In particular, please refer to Regulation no. 38 issued by IVASS on 3 July 2018.

Pursuant to Art. 151 of the Consolidated Law on Finance, the Control Body has also had meetings and/or exchanged information with the Boards of Statutory Auditors of the subsidiaries.

2. Most significant economic, financial and equity transactions. Other noteworthy events

2.1 Activity performed by the Board of Statutory Auditors

Pursuant to the reference laws and regulations in force, the Board of Statutory Auditors describes below the outcomes of its control and audit activity. It therefore acknowledges that it has:

- monitored compliance with laws and by-laws and compliance with the rules of proper administration, particularly with regard to the most significant economic, financial and equity transactions mentioned here;
- obtained information from the Directors also by attending the meetings of the Board of Directors and the Board Committees on the activity carried out and on the most significant economic, financial and equity transactions performed by UnipolSai Assicurazioni S.p.A. ("UnipolSai" or "Company"), including through direct or indirect subsidiaries. Based on the information made available, the Board of Statutory Auditors reasonably believes that the activities and transactions approved and carried out comply with laws, by-laws and rules of proper administration and do not appear to be manifestly imprudent or risky, or in contrast with the resolutions adopted by the Shareholders' Meeting, or able to jeopardise the integrity of the company assets. In addition, transactions involving a potential conflict of interests were approved in compliance with laws, regulations and codes of conduct adopted.

The Board of Statutory Auditors also confirms having:

- received adequate disclosure of the effects on operating performance deriving from the global macroeconomic context, characterised by persistent inflation, albeit down compared to the peak rates of 2022, the gradual stabilisation of commodity prices and the adaptation of supply chains, despite a context of considerable uncertainty and difficulty that has seen the outbreak of new military conflicts;
- acknowledged that, despite the adverse context generated by the combination of geopolitical tensions, high inflation, restrictive monetary policies and exceptionally serious weather events, which made 2023 one of the most complex years for the insurance sector at global level, UnipolSai maintained a high level of capital strength and a Solvency Ratio of 313%.

2.2 Main significant events

With regard to the main events and the most significant economic, financial and equity transactions carried out by the Company in 2023, the Board of Statutory Auditors reports as follows:

UnipolSai - Participation in the Eurovita S.p.A. rescue operation. On 29 June 2023, the Board of Directors of UnipolSai approved the Company's participation in the rescue operation scheme to protect policyholders of Eurovita S.p.A. ("**Eurovita**"). Participating with UnipolSai are Allianz S.p.A., Assicurazioni Generali S.p.A., Intesa Sanpaolo Vita S.p.A. and Poste Vita S.p.A. ("Allianz", "Generali", "Intesa Sanpaolo Vita", "Poste Vita", respectively, jointly referred to as the "Companies"). For that purpose, the Companies established a NewCo, which after receiving authorisation by IVASS to carry out insurance activities was renamed Cronos Vita Assicurazioni S.p.A. ("Cronos Vita"). At 31 December 2023, the share capital of Cronos Vita amounted to €60m and was subscribed in equal shares of 22.5% by UnipolSai, Generali Italia, Intesa Sanpaolo Vita and Poste Vita, with Allianz subscribing the remaining 10%. The total payments made by UnipolSai in favour of Cronos Vita amounted to €49.5m. With effect from 30 October 2023, Eurovita transferred a company complex to Cronos Vita comprising the entire portfolio of Eurovita policies, placed under compulsory administrative liquidation on 27 October 2023. Cronos Vita is managing the run-off of this portfolio for the time strictly necessary (i) for the precise identification of the distinct business units making up the company complex to be assigned to the Companies and (ii) the subsequent transfer of these units to them (or, subject to the approval of the banks involved in the transaction, to their subsidiaries). The contractual deadline established for completing the transfer of the business units to the Companies is 24 months from the effective date of the transfer to Cronos Vita of the business unit, without prejudice to any delays caused by objective technical or authorisation issues. However, it is expected that by the end of 2024 the Companies will define the agreements to identify the complexes to be transferred and the related conditions, so as to be able to start the authorisation process and the detailed technical activities required for migration of the portfolios.

<u>UnipolSai - Integration of SIFÀ - Società Italiana Flotte Aziendali S.p.A. into Unipol*RentalS*.p.A. On 23 March 2023, the Board of Directors of UnipolSai approved an industrial project in the long-term rental business which, inter alia, called for the integration via merger by incorporation of SIFÀ - Società Italiana Flotte Aziendali S.p.A. (a company belonging to the BPER Group) into Unipol*Rental* S.p.A. ("**UnipolRental**"). This project is part of the Beyond Insurance Enrichment strategic guideline, Mobility ecosystem, of the 2022-2024 Business Plan and aims to create an operator of national significance in the long-term rental sector. On finalisation of the merger, effective from 1 July 2023, BPER Banca S.p.A. ("**BPER Banca**") assumed a 19.987% interest in UnipolRental share capital whilst the remaining 80.013% was retained by UnipolSai.</u>

<u>UnipolSai - Acquisition of Società e Salute S.p.A., a company operating in the private healthcare sector under the brand</u> <u>name "Centro Medico Santagostino"</u>. On 3 April 2023, UnipolSai acquired the entire share capital of Società e Salute S.p.A. ("**Società e Salute**"), a company operating in the private healthcare sector under the brand name "Centro Medico Santagostino", from the L-GAM investment fund. The company holds a 100% interest in Santagostino Servizi e Prodotti S.r.l., specialised in the sale of sanitary items such as eyewear and hearing aids. The acquisition was arranged as part of the Beyond Insurance strategic guideline of the 2022-2024 Business Plan. At the end of 2023, Santagostino operated 38 health centres in Italy.

Società e Salute - Merger by incorporation of Centri Medici Dyadea S.r.l. On 21 September 2023, the Boards of Directors of Società e Salute and Centri Medici Dyadea S.r.l. ("**Dyadea**") approved the plan for Dyadea's merger by incorporation into Società e Salute. The merger is part of a broader industrial and strategic project for the reorganisation of the Unipol Group to simplify its corporate structure, centralising all healthcare facilities into a single corporate vehicle in order to standardise processes and business procedures and, also, create economies of scale and industrial synergies. The merger plan was approved by the Shareholders' Meetings of the two companies on 10 October 2023.

<u>UnipolSai - Merger by incorporation of UnipolRe DAC into UnipolSai.</u> The Boards of Directors of UnipolRe DAC ("**UnipolRe**") and UnipolSai, which met on 20 and 23 March 2023 respectively, approved the merger by incorporation of the Irish subsidiary UnipolRe into UnipolSai, to be completed subject to authorisation by the competent Supervisory Authority. The transaction aimed to (i) simplify the organisational structure of the Unipol Group; (ii) strengthen governance by Unipol Group structures; (iii) optimise investment allocation; (iv) pursue cost synergies; and (v) optimise fungibility and capital absorption. The deed of merger, signed on 14 December 2023, was entered in the Register of Companies held by the Bologna Chamber of Commerce on 20 December 2023 and effective from 31 December 2023. The completion of this transaction has no accounting effects on the consolidated financial statements as UnipolRe is a wholly-owned subsidiary of the merging company UnipolSai.

<u>UnipolSai</u> - <u>Sale to UniCredit S.p.A. of the equity investment held in Incontra Assicurazioni S.p.A.</u> - On 30 November 2023, the contract signed on 7 July 2023 relating to the sale to Unicredit S.p.A. by UnipolSai of the equity investment held in Incontra Assicurazioni S.p.A. ("**Incontra**"), equal to 51% of the share capital, became effective. The transaction was envisaged in the 2022-2024 Business Plan, whose projections already took into account the proposed sale. Taking into consideration the net income from the sale, amounting to ϵ_{23} m, and the final result prior to the sale, the contribution of Incontra to the consolidated profit (loss) for 2023 was ϵ_{48} m.

<u>"UniSalute 2.0 Project"</u>. As envisaged in the 2022-2024 Business Plan, at the beginning of 2023 - after a pilot phase - the "UniSalute 2.0 Project" was fully launched and will see UniSalute S.p.A. (**"UniSalute**") as the only product factory for the Health class. Therefore, in 2023 the existing portfolio was gradually replaced with new UniSalute products. The project was also extended to the banking channel: after the pilot phase carried out on the Banco di Sardegna S.p.A. branches (a bank in the BPER Group), on 9 January 2023 the offer of ACUORE health policies under the UniSalute brand was also launched at all branches of BPER Banca and BPSO. UniSalute therefore also takes over from Arca Assicurazioni S.p.A., with the aim of becoming the Group's only healthcare sector carrier across all sales channels.

<u>UnipolReC S.p.A. - Cancellation from the Register of financial intermediaries (Art. 106, Consolidated Law on Banking).</u> On 7 February 2023, acknowledging that - following the sale en bloc without recourse of the entire loan portfolio by UnipolReC S.p.A. ("**UnipolReC**") to AMCO – Asset Management Company S.p.A., pursuant to Art. 58, Italian Legislative Decree no. 385 of 1 September 1993 ("Consolidated Law on Banking" or "**TUB**"), on 14 December 2022 - continuation of the financial intermediation activities pursuant to Art. 106 of the Consolidated Law on Banking no longer satisfies the interests of the Unipol Group, the Board of Directors of UnipolReC resolved, among other things, on the proposal to adopt a new corporate purpose with consequent waiver of exercise of the activity reserved to it pursuant to Art. 106 of the Consolidated Law on Banking. The proposal was approved by the Shareholders' Meeting of UnipolReC subject to Bank of Italy issue of the authorisation required by Bank of Italy Circular no. 288 of 3 April 2015. The company was struck from the Register of Financial Intermediaries on 11 December 2023. <u>Trade union agreement regarding Personnel and access to the Solidarity Fund.</u> In October 2022, UnipolSai and its Italian subsidiary insurance companies signed trade union agreements on voluntary early retirement arrangements for the employees of those companies that meet pension requirements by 2027. Pursuant to these agreements, terminations of employment were spread over the period between 31 December 2022 and 31 December 2023, with a prevailing concentration in three windows according to the time frame in which the relevant pension entitlement accrues. A total of 912 employees terminated their employment contracts by mutual agreement. In addition, in December 2022, a trade union agreement was signed on pre-retirement arrangements for executive personnel who will meet pension requirements due to either the number of years of contributions or age by 31 December 2027. At 31 December 2023, 9 UnipolSai executives and one Gruppo UNA S.p.A. executive had subscribed to the plan.

More information on these transactions and additional events is provided in the Management Report and the Notes to the Financial Statements at 31 December 2023.

2.3 Significant events after the end of the financial year

With regard to the significant events occurred after the end of the financial year, the Board of Statutory Auditors believes the following should be mentioned:

<u>Unipol Group corporate rationalisation project</u>. At the meeting of 15/16 February 2024, the Board of Directors of the Company approved a corporate rationalisation project to be carried out through the merger by incorporation (the "**Transaction**" or "**Merger**") of UnipolSai, as well as Unipol Finance S.r.l., UnipolPart I S.p.A. and Unipol Investment S.p.A., companies wholly owned by Unipol that hold investments in UnipolSai (the "**Intermediate Holding Companies**") into the holding company Unipol Gruppo S.p.A. ("**Unipol**"). The Merger swap ratio, determined by the administrative bodies of Unipol and UnipolSai, is 3 Unipol shares for every 10 UnipolSai shares⁷. As part of the Transaction, Unipol also announced a voluntary public purchase offer (the "**Offer**") on all ordinary UnipolSai shares not held directly or indirectly by Unipol. Unipol will pay each subscriber a consideration of €2.700 per share subscribed to the Offer⁸.

The Transaction will involve the rationalisation of the Unipol Group corporate structure, at the same time simplifying the joint management decision-making processes and Group governance, allowing UnipolSai shareholders not subscribing to the Offer to: (i) remain shareholders of one of the leading Italian insurance companies, listed on regulated markets, which will also act as parent company of the Unipol Group, in line with domestic and international best practices, (ii) hold a share characterised by a degree of liquidity significantly higher than that of the UnipolSai share and (iii) increase their investment in the capital of the Group's bancassurance business partners (BPER and Banca Popolare di Sondrio), with benefits in terms of expected profitability and diversification in relation to revenue sources and to risk factors.

2.4 Dispute proceedings

With regard to disputes involving the Company in 2023, the Board of Statutory Auditors was informed and kept up to date in relation to the ongoing sanction and legal proceedings, described in the Notes to the Financial Statements at 31 December 2023, to which reference is made.

2.5 Related-party and inter-company transactions. Atypical and/or unusual transactions

In compliance with the provisions of the Regulation indicating provisions with regard to transactions with related parties adopted by CONSOB with resolution no. 17221 of 12 March 2010 as subsequently amended ("**Consob Regulation**"), the Company set out a Procedure for transactions with related parties ("**RPT Procedure**"), last updated on 23 June 2022, and an Operating Guide for its application.

7

⁷

The swap ratio was calculated net of the expected Unipol and UnipolSai dividend distributions for 2023.

The consideration is to be understood as *cum dividend*, i.e. inclusive of coupons relating to any dividends paid by UnipolSai.

The Board of Statutory Auditors monitored the transactions with related parties to ensure they met the criteria of substantive and procedural correctness, pursuant to the aforementioned reference provisions and the internal procedure adopted, and that they were in keeping with the Company's interest, focusing in particular on the following transactions, classified as of greater importance pursuant to the Consob Regulation and RPT Procedure:

- merger by incorporation of SIFÀ (BPER Group) into UnipolRental, with the allocation to BPER of a minority interest of 19.987% of the share capital of the company resulting from the merger ("Combined Entity") in exchange for the shares held in SIFÀ. As mentioned in the above section on significant events in 2023, to which reference should be made for more details, the transaction is part of the long-term rental business project which also envisages a commercial cooperation agreement between the Combined Entity and BPER. As part of the transaction, loans were disbursed to the Combined Entity by BPER, Unipol and UnipolSai;
- subsequent disbursement by UnipolSai to the Combined Entity of an interest-bearing unsecured loan of up to a maximum €450m;

as well as transactions of lesser importance, verifying the fairness of the procedure adopted for investigation and decision-making purposes, including its compliance with laws and regulations in force and with internal regulations, by reviewing available documentation and attending meetings of the Related Party Transactions Committee and the Board of Directors.

The Board of Statutory Auditors also supervised the compliance with reference regulations of the Merger, which, given the investment relations in place, qualifies as a "transaction of greater importance with related parties" pursuant to the Consob Regulation and the RPT Procedure. In particular, the Board attended all meetings of the Related Party Transactions Committee and the Board of Directors, verifying the procedural and substantial fairness of the Transaction.

The Board of Statutory Auditors also reviewed the transactions exempt from the application of the aforementioned internal procedure, verifying the correctness of the valuations made at this regard.

The Management Report and the Notes to the Financial Statements of the Company show the income statement and balance sheet effects of the transactions with related parties and provide a description of the most significant relations. Additional information is also provided in the Management Report and the Notes to the Consolidated Financial Statements.

With regard to the provisions issued by IVASS with Regulation no. 30 of 26 October 2016 regarding inter-company transactions and risk concentrations, the Board verified that the Policy adopted by the Company on the matter ("**Inter-company Policy**") complies with these provisions, also taking into account its annual update and the Operating Guide for the application of the aforementioned Policy. The supervisory activity performed by the Control Body has also shown that the transactions with counterparties within the Group were carried out in compliance with the Inter-company Policy and settled at market conditions.

With regard to the overall context of inter-company transactions and/or transactions with related parties put in place during the 2023 financial year, please note that the Board of Statutory Auditors believes that the outsourcing agreements in place between UnipolSai and the Parent Unipol, as well as with other Group companies, comply with the applicable sector regulations.

With regard to relations between UnipolSai and the Group companies, as well as other related parties, the Control Body believes the disclosure provided in the Management Report and in the Notes to the Financial Statements at 31 December 2023 to be adequate.

Lastly, it was verified that no atypical or unusual inter-company transactions and/or transactions with related parties were identified that might cast doubt on the accuracy and completeness of the information, the absence of conflicts of interest and the safeguard of corporate assets.

3. Organisational structure of the Company

The Board of Statutory Auditors has acknowledged that:

UnipolSai is subject to management and coordination by the Parent Unipol, pursuant to Art. 2497 et seq. of the Italian Civil Code;

- pursuant to sector regulations, in compliance with IVASS Regulation no. 38 of 3 July 2018, and taking into account the qualitative and quantitative parameters indicated in the Letter to the market issued by IVASS on 5 July 2018, the Company has adopted the "enhanced" corporate governance model;
- in compliance with the provisions set forth in the Corporate Governance Code, UnipolSai is qualified as a "large company", as its capitalisation exceeded €1bn on the last trading day of each of the last three calendar years, with "concentrated ownership", as Unipol holds the majority of the votes that may be exercised in the Ordinary Shareholders' Meeting.

It also recalled that, as reported in the Governance Report:

- UnipolSai has chosen to adopt a "traditional" management and control system, which provides for the presence of a Board of Directors (which works with the support of Board Committees with proposal, advisory, investigation and support functions) and a Board of Statutory Auditors (with control functions), both appointed by the Shareholders' Meeting;
- the independent audit of the accounts for the 2021-2029 nine-year period was assigned to EY by the Shareholders' Meeting of 17 April 2019,

the Board of Statutory Auditors acknowledged the organisational structure adopted and was informed of the changes that occurred from time to time in the internal structure of UnipolSai and its subsidiaries, monitoring its suitability, for matters within its competence.

In this regard, it is noted that some internal company committees have been set up, mainly consisting of the Heads of UnipolSai's Top Management, with the task of supporting the Chief Executive Officer in the implementation and monitoring of the policies of direction, coordination and operational strategy defined by the Board of Directors and implemented by the Top Management itself.

In view of the above, based on the information acquired, the Board believes the size, structure and positioning of the Company's Key Functions to be appropriate to guarantee the effective operation of the internal control and risk management system as a whole.

The Board of Statutory Auditors also acknowledged the provisions issued by the Company to its subsidiaries, pursuant to Art. 114, paragraph 2 of the Consolidated Law on Finance, to ensure the timeliness of the information needed to fulfil the communication obligations provided by the law and by Regulation (EU) no. 596/2014 of the European Parliament and of the Council of 16 April 2014, also through meetings with the heads of the relevant company functions and the Independent Auditors. No particular issues worth reporting were brought to light by these activities.

The Control Body exchanged information, also through specific meetings, with the Boards of Statutory Auditors of the subsidiaries, pursuant to Art. 151 of the Consolidated Law on Finance, being informed about the checks that were carried out by the same while exercising their supervisory activities. In this regard, no issues worth reporting were brought to light. The Control Body in turn made a similar report to the Board of Statutory Auditors of the parent Unipol.

4. Internal control and risk management system, administrative/accounting system and financial disclosure process

4.1 Internal control and risk management system

The internal control and risk management system is a key element in the overall system of governance. It consists of a set of rules, procedures and organisational structures for the purpose of actual, effective identification, measurement, management and monitoring of the main risks, in order to contribute to the sustainable success of the companies. In particular, this system aims at ensuring:

- the effectiveness and efficiency of corporate processes;
- the identification, assessment, also forward-looking, management and appropriate control of risks, in line with the strategic guidelines and risk appetite of the company, also from a medium/long-term perspective;
- the prevention of the risk that the Company be involved, even unintentionally, in illegal activities, in particular those related to money laundering, usury and terrorist financing;

- the prevention and correct management of the potential conflicts of interest with related parties and/or intra-group counterparties, as identified by the reference legal and regulatory provisions;
- the verification that corporate strategies and policies are implemented;
- safeguarding of company asset values, also in the medium to long term, and proper management of assets held on behalf of customers;
- reliability and integrity of information provided to corporate bodies and the market, with particular reference to accounting and operational information, and of IT procedures;
- adequacy and promptness of the corporate data reporting system;
- compliance of the Company's business activities and transactions executed on behalf of customers with the law, supervisory regulations, corporate governance regulations and the internal measures adopted.

The guidelines of the internal control and risk management system are laid out in the Group Directives on the corporate governance system ("**Directives**"), approved by UnipolSai's Board of Directors, most recently updated on 21 December 2023, which among other things govern the role and responsibilities of the parties involved in this system. The Directives are complemented by the Key Function Policies. The coordination procedures and information flows between the parties involved in the internal control and risk management system are described in the aforementioned Key Function Policies, as well as in the Regulations of the board committees. The Company has also set up internal regulations laying out policies and guidelines as well as specific operating procedures.

The principles of the internal control and risk management system as a whole and its processes are governed by, among others, the following Group policies: "Risk Management Policy", "Sustainability Policy", "Current and Forward-looking Internal Risk and Solvency Assessment Policy", "Operational Risk Management Policy" and "Group-level Risk Concentration Policy". The policies setting the principles and guidelines below are an integral part of the risk management system with regard to: (i) management of specific risk factors (e.g. the "Group Investment Policy" ("Investment Policy") with regard to market risk, and the "Credit Policy" for credit risk), (ii) risk management as part of a specific process, (iii) risk mitigation and (iv) risk measurement model management.

The risk management system provides appropriate understanding of the nature and significance of risks to which the Group and the individual companies, including UnipolSai, are exposed and is an integral part of business management.

The identification, evaluation and monitoring of the risks are carried out on ongoing basis to take into account the changes occurred both in the nature and size of the business and in the market context, and whether new risks arise or the existing ones change and are processes carried out according to procedures that guarantee an integrated approach at Group level.

The Parent Unipol ensures that the risk management policy is implemented consistently and continuously within the entire Group, taking into account the risks of each company in the scope of group supervision and their mutual interdependencies, with reference to the provisions laid out in Articles 210 and 210-*ter*, paragraphs 2 and 3 of the Private Insurance Code ("**CAP**"). The principle of proportionality continues to apply, based on the nature, extent and complexity of the risks inherent in company activities carried out by the various Group companies.

The system also includes a process allowing the internal reporting of violations of national or EU regulatory provisions, which are harmful to the public interest or the integrity of the entity, and of which whistleblowers have become aware in the working context, ensuring confidentiality of the whistleblower's identity and protecting against any retaliatory conduct following the report. It is formalised in the Whistleblowing Procedure approved by the Board of Directors most recently on 28 September 2023.

For more details on the main characteristics of the internal control and risk management system adopted by the Company, please refer to the Governance Report.

In this context, the Board of Statutory Auditors constantly monitored the suitability of the internal control and risk management system and the administrative/accounting system, and the latter's ability to correctly represent operating events. To do so, it has relied on (i) the information collected from the heads of the respective functions, (ii) the review of company documents, (iii) the analysis of the audit plans and the results of the audits carried out by the independent auditing firm and the internal control bodies and functions.

In addition, the activities performed by these company functions were reviewed to verify their suitability and to assess the effective operation of the overall internal control and risk management system. This was done by directly reviewing the activities carried out by the Key Functions and the Financial Reporting Officer and by taking part in the meetings of the Control and Risk Committee. Based on the audits carried out to fulfil its supervisory obligations, the Control Body did not identify issues worth reporting in this regard. The Board also believes that the Key Functions and the Financial Reporting Officer are able to ensure a suitable control of the internal control and risk management system.

As part of its supervision of the internal control and risk management system, the Board of Statutory Auditors has, among other things, paid specific attention to Information Technology aspects, with special reference to the issues concerning cyber-security, reviewing the related risk aspects through meetings with the Chief Information Officer, carried out at the time of the regular meetings of the Control and Risk Committee. Based on the outcomes of the above mentioned analyses, the Board of Statutory Auditors considers the risk related to all aspects of cyber-security to be adequately monitored.

The Board of Statutory Auditors also verified the activities carried out by the Company in the process of compliance with Regulation (EU) no. 2016/679 of 27 April 2016 regarding personal data protection by evaluating the compliance of the organisational controls introduced with the regulation governing personal data protection.

4.2 Administrative/accounting system and financial disclosure process

The Governance Report describes the main characteristics of the control model adopted to support the Financial Reporting Officer in the assessment of the suitability and effective application of the administrative procedures relating to accounting and financial reporting, based on a process inspired by the CoSo Framework, recognised as the reference standard for the implementation and assessment of internal control systems.

The risk management and internal control process in the context of financial disclosures implemented by UnipolSai, defined on the basis of specific guidelines identified in compliance with the above mentioned standard, is articulated over several phases, whose details are reported in the Report on the internal control system relative to accounting and financial disclosures in compliance with the "savings law" (the "**262 Report**"). This Report reflects the characteristics of the control system implemented and the results of the data verification and monitoring activity carried out by the relevant corporate units, on the outcome of which the Chief Executive Officer and the Financial Reporting Officer signed the statements required by Art. 154-*bis* of the Consolidated Law on Finance.

The Board of Statutory Auditors reviewed the contents of the 262 Report and monitored, through meetings with the Financial Reporting Officer and the Independent Auditors, the process of preparation and dissemination of financial information. In particular, no significant shortcomings relating to the internal control system for financial and/or accounting disclosures were highlighted by the additional report ("Additional Report") prepared by EY pursuant to Art. 11 of Regulation (EU) no. 537/2014 of the European Parliament and Council ("Regulation (EU) no. 537/2014").

The Board also monitored, for matters within its competence, compliance with legal provisions concerning the drafting of the Financial Statements and the contents of the Management Report, which are believed to be exhaustive. Taking into account that - pursuant to Art. 14 of Italian Legislative Decree no. 39 of 27 January 2010, as amended by Italian Legislative Decree no. 135 of 17 July 2016 (**"Italian Legislative Decree 39/2010"**) - the Independent Auditors state in their report, among other things, that the Management Report is consistent with the Financial Statements and complies with legal provisions, the Board of Statutory Auditors verified that the report issued by EY has not brought to light findings in this respect.

Also considering that, in implementation of the so-called Transparency Directive⁹, which requires issuers whose securities are listed on regulated markets of the European Union to prepare the annual financial report in a single electronic communication format, with the technical procedures governed by European Commission Delegated Regulation no. 2019/815 of 17 December 2018 (the "**ESEF Regulation**") and in compliance with the latter Regulation, the Separate Financial Statements and the Consolidated Financial Statements of UnipolSai have been prepared and published in XHTML format (Extensible Hypertext Markup Language), also marking up some information elements of the Consolidated Financial Statements with XBRL (Extensible Business Reporting Language) specifications with the aim of further increasing the accessibility, analysis and comparability of the data contained therein. In accordance with the specific provisions of the ESEF Regulation, the Company's Consolidated Financial Statements contain the mark-up of numerical data reported in the statement of financial position, income statement, comprehensive income statement, statement of changes in shareholders' equity and statement of cash flows, as well as the information elements identified in Annex II of the ESEF Regulation if these are reported in the explanatory notes.

The Board of Statutory Auditors verified fulfilment of the aforementioned obligations as part of its duties in relation to compliance with the *pro tempore* regulations in force and, in this context, acknowledged the content of certain information contained in the explanatory notes that, when extracted from the XHTML format in an XBRL instance might not be reproduced in a manner identical to the corresponding information displayed in the consolidated financial statements in XHTML format, due to certain technical limitations recognised by ESMA in its published ESEF Reporting Manual, and which may therefore cause difficulties in the readability of the extracted information. The same circumstance is illustrated by the Independent Auditors in the paragraph concerning the opinion of compliance of the Consolidated Financial Statements with the ESEF Regulation.

4.3 Disclosure of non-financial information

9

With respect to the obligations laid out by Italian Legislative Decree no. 254 of 30 December 2016, on the disclosure of non-financial and diversity information by some large-scale companies and groups, the Board of Statutory Auditors verified that UnipolSai is not subject to this obligation as it falls into one of the cases of exemption and equivalence laid out in Art. 6, paragraph 2, being a subsidiary company included within the Consolidated Non-Financial Statement prepared by the Parent, Unipol.

5. Other activities carried out by the Board of Statutory Auditors

Taking into account the fact that the Company complies with the Corporate Governance Code, the Board of Statutory Auditors has assessed, within the area of its competence, the content of the Governance Report and has no remarks to make in this regard. Referencing the provisions of Art. 123-*bis* of the Consolidated Law on Finance on the opinion of consistency that the independent auditors must provide on certain information included in the aforementioned Governance Report, the Control Body verified that the Independent Auditors' Report accompanying the Financial Statements at 31 December 2023 ("Independent Auditors' Report") issued by EY contained no findings in this regard.

The Board of Statutory Auditors acknowledged that the Administrative Body completed the annual assessment of its functioning, size and composition, also in relation to the board committees (the "**Board Performance Evaluation**"), with support from a leading consultancy company, and the assessment of its adequate collective composition pursuant to Art. 11, Ministerial Decree no. 88 of 2 May 2022 ("**Decree 88/2022**"). It also checked the proper application of the criteria and procedures adopted by the Board of Directors to assess the independence of non-executive directors, in compliance with provisions of the Corporate Governance Code and in accordance with Art. 147-*ter*, paragraph 4 of the Consolidated Law on Finance.

In line with the **Fit&Proper Policy** adopted by the Company and with the recommendations of Conduct Principle Q.1.7. of the Consiglio Nazionale dei Dottori Commercialisti e degli Esperti Contabili (National Institute of Chartered Accountants), the Control Body - relying on the support of the same consultant used by the Board of Directors for its Board Performance Evaluation - in turn carried out the self-assessment on its composition and functioning, examining and sharing its overall results at the meeting of 6 February 2024.

Directive 2004/109/EC, as amended by Directive 2013/50/EU, which harmonises the disclosure obligations to the markets on the part of issuers with real estate assets traded on a European regulated market.

Again in compliance with the Fit&Proper Policy and as envisaged in Art. 11 of Decree 88/2022, the Board of Statutory Auditors also assessed its own adequacy composition which, on the one hand, showed adequate diversification in terms of age and gender, length of time in office and professional experience and, on the other, skills - assessed for each of the Statutory Auditors and then considered collectively - suitable for achieving the objectives referred to in Art. 10 of Decree 88/2022.

The findings pointed to an overall positive picture and full satisfaction with the effectiveness of the work performed by the Board of Statutory Auditors as a whole, as well as the individual contribution provided by each Statutory Auditor.

Lastly, taking into account that on approval of the financial statements at 31 December 2023 the mandate of the Board of Statutory Auditors currently in office will expire, in compliance with Decree 88/2022, the Code of Conduct for Boards of Statutory Auditors of listed companies and the Fit&Proper Policy, the "Advice to Shareholders on the composition of the Board of Statutory Auditors for the three-year period 2024-2026", already published on the Company's website, in which Shareholders are invited to adopt resolutions regarding renewal of the body, for all candidates taking care to preserve the distinctive characteristics represented by expertise in financial markets, internal control and risk management systems and full command of accounting and financial disclosure. Adequate diversification and the complementary nature of profiles within the body are also considered fundamental, with the aim of facilitating dialogue and its efficient functioning, as well as the emergence of multiple approaches and perspectives in analysis of the issues addressed. Given the gradually increasing importance assumed by ESG aspects in the Company's activities, specific skills in the area of sustainable finance are also pivotal in defining the optimal qualitative composition.

The Control Body also confirmed that the independence requirements of its members were met, pursuant to the provisions of Recommendation no. 9 of the Corporate Governance Code and in compliance with Art. 3.2.3 of the Fit&Proper Policy, and acknowledged the checks carried out by the Board of Directors pursuant to Art. 144-*novies* of the Regulation adopted by CONSOB with Resolution no. 11971 of 14 May 1999 ("**Issuers' Regulation**") with regard to meeting the independence requirements of Art. 148, paragraph 3 of the Consolidated Law on Finance by members of the Board of Statutory Auditors.

The Board of Statutory Auditors also verified, also by attending meetings of the Remuneration Committee, the corporate processes that have led to the definition of the remuneration policies adopted; no remarks were made on the alignment of these with the recommendations found in the Corporate Governance Code, as well as on its compliance with the current industry laws and regulations.

In addition, the Board of Statutory Auditors, also by attending meetings of the Control and Risk Committee, carried out other audit activities in line with laws and regulations in force for the insurance sector. In particular, the Board of Statutory Auditors verified:

- the fulfilment of the obligations deriving from anti-money laundering and terrorist financing provisions, pursuant to Italian Legislative Decree no. 231 of 21 November 2007, as amended, as well as current IVASS regulations, also by reviewing the regular information acquired during the meetings with the Head of the Anti-Money Laundering Control Function. No remarks need be made on the organisational unit set up to guarantee the prompt update of the archives and the identification of suspicious transactions;
- the compliance with the rules that govern the coverage of the technical provisions, with special reference, as regards financial instruments, to their full and free ownership and availability and the non-existence of constraints and the compliance with the criteria defined in the investment policy adopted. In this context, the suitability of the administrative and accounting procedures adopted by the Company to manage the process of measurement of the assets covering the technical provisions was regularly reviewed, together with their representation in the specific register, in the statements attached to the Financial Statements and in those subject to quarterly communication to IVASS;
- the compliance with the regulatory provisions on the use of derivative financial instruments and the company policies adopted in this regard, by acquiring information regularly also during meetings with the representatives of the Finance Department and by taking part in the meetings of the Administrative Body;

- the compliance with the provisions on the classification and valuation of the securities portfolio and the compliance with the guidelines adopted by the Company on the allocation of financial instruments to the long-term and short-term segments, in compliance with the pertinent instructions of IVASS, by regularly acquiring information also during meetings with the representatives of the Finance Department;
- compliance with the provisions issued by the competent Supervisory Authorities, and the internal policies adopted in compliance with the same, in relation to financial management, also with regard to pension products (Open Pension Fund and Individual Pension Plans), with particular reference to investment limits;
- the correct keeping and data input of the register of complaints, in compliance with the pertinent instructions of IVASS, by reviewing information regularly acquired also during meetings with representatives of the Audit Department.

The Control Body also verified the adoption of policies and processes to monitor and oversee risks connected with the insurance activity by reviewing information regularly acquired, also during meetings with the Chief Risk Officer.

Furthermore, the Board of Statutory Auditors has verified the compliance with regulatory provisions, also in terms of self-regulation, envisaged in the Policy for managing the dialogue with the generality of Investors (the "**Dialogue Policy**")¹⁰ which identifies general rules, management procedures, the main contents and matters subject to dialogue, identifying the interlocutors, the timings and intervention channels between the Company and Investors, respecting equality of information treatment, also in compliance to the company principles and values expressed in the Charter of Values and the Code of Ethics of the Unipol Group.

The Control Body also checked that, at the closing of the financial year, the Company had eligible own funds to cover capital requirements equal to 3.13 times the Solvency Capital Requirement (SCR) and 6.79 times the Minimum Capital Requirement (MCR). The solvency situation of the Company will be subject to a specific disclosure to the market and to IVASS within the term set by the pro-tempore applicable laws and regulations, pursuant to Regulation (EU) 2015/35 (Delegated Acts). The individual solvency capital requirements are calculated on the basis of the Partial Internal Model, which the Company was authorised by IVASS to use from 31 December 2016. For the purposes of the calculation of own funds, the volatility adjustment provided for in Art. 36-*septies* of the Private Insurance Code is applied.

6. Organisation and Management Model pursuant to Italian Legislative Decree no. 231/2001

The Board of Statutory Auditors acknowledged the inclusion of further cases of offences in the context of Italian Legislative Decree 231/2001, as well as the changes made to those already included in the same, and of the consequent launch by the Company of the preparatory analysis and investigations to the possible adaptation of the Organisation, Management and Control Model, prepared pursuant to Art. 6, paragraph 1, letter a) of the same Decree.

The Board of Statutory Auditors also acquired the necessary information on the organisational and procedural activities carried out in compliance with Italian Legislative Decree 231/2001, through discussion, in the course of regular meetings, with the Supervisory Board in relation to the audit and control activities respectively performed. No facts and/or circumstances worth reporting were brought to light based on the information provided by the Supervisory Board, including that provided in its Annual Report.

¹⁰

The Dialogue Policy is aimed at all "Investors", understood as current and/or potential Shareholders of UnipolSai, other holders of financial instruments of the Company as well as those who have an interest in the relationship of holding shares, other financial instruments and rights deriving from shares in the share capital, on their own behalf or on behalf of third parties, such as institutional investors and asset managers. The Dialogue Policy therefore pursues the objective or regulating communication and participation opportunities in addition to the Shareholders' Meeting, and the other forms of dialogue that fall among the standard processes performed by the competent managers based on specific company procedures, with a view to ensuring transparency of information, improve investor understanding of corporate strategies, the results achieved and every other financial or non-financial aspect of the Company regarding investment choices, even with regard to ESG factors, promoting the stability of the Shareholders' investments and the Sustainable Success of UnipolSai.

7. Independent audit of the accounts

Pursuant to Art. 19 of Italian Legislative Decree 39/2010, the Board of Statutory Auditors, acting as Internal Control and Audit Committee, is tasked with:

- informing the Board of Directors of the audited entity of the outcome of the independent audit and sending the Additional Report to this body pursuant to Art. 11 of Regulation (EU) no. 537/2014, together with any remarks;
- monitoring the financial reporting process and making recommendations or proposals aimed at guaranteeing its integrity;
- controlling the effectiveness of the internal quality control and corporate risk management systems and, if applicable, of the internal audit, as regards the financial reporting of the audited entity, without violating its independence;
- monitoring the independent audit of the separate financial statements and consolidated financial statements, taking also into account the results and conclusions of the quality controls performed by CONSOB pursuant to Art. 26, par. 6, of Regulation (EU) no. 537/2014, where available;
- verifying and monitoring the independence of the independent auditors pursuant to Art. 10, Art. 10-bis, Art. 10-ter, Art. 10-quater and Art. 17 of Italian Legislative Decree 39/2010 and Art. 6 of Regulation (EU) no. 537/2014, in particular as regards the appropriateness of the provision of services other than audit to the audited entity, in compliance with Art. 5 of the same (EU) Regulation.

The Board of Statutory Auditors held regular meetings with representatives of EY, the independent auditors, pursuant to Art. 150, paragraph 3 of the Consolidated Law on Finance and, in relation to the Financial Statements for the year ended 31 December 2023, no significant data or information worth reporting was brought to light.

The Control Body was also informed by the Independent Auditors with regard to the checks carried out by the same on the regular keeping of the company accounts and the proper recognition of operating events in the accounting entries.

The Independent Auditors' Report, prepared according to the guidelines of Art. 10 of Regulation (EU) no. 537/2014, as well as Art. 14 of Italian Legislative Decree 39/2010 and Art. 102 of the Private Insurance Code, does not contain any findings, nor requests for information. In addition, no significant errors were brought to light regarding the Management Report to the Financial Statements at 31 December 2023, nor significant uncertainties relating to facts and circumstances that could give rise to doubts as to the Company's ability to continue to operate as a going concern.

The Board reviewed, acting as Internal Control and Audit Committee, the Additional Report, which has not brought to light issues worth reporting.

Together with the Independent Auditors, the Board has also assessed the proper and consistent use of accounting standards for the purpose of preparing the Consolidated Financial Statements.

Taking into account that - pursuant to Art. 14 of Italian Legislative Decree 39/2010 and Art. 41 of Italian Legislative Decree 127 of 9 April 1991 - the Independent Auditors' Report includes the opinion on the consistency of the Management Report with the Consolidated Financial Statements and on its compliance with legal provisions, the Board of Statutory Auditors - in performing its supervision - exchanged information with EY on the outcomes of the work performed in regard to the Consolidated Financial Statements; no anomalies worth mentioning in this Report were observed.

The Independent Auditors' Report issued by EY on the Consolidated Financial Statements for the year ended 31 December 2023 does not contain findings or requests for information. In addition, no significant errors were brought to light in regard to the Management Report, nor significant uncertainties relating to facts and circumstances that could give rise to doubts as to the Company's ability to continue to operate as a going concern. It also contains the aforementioned paragraph relating to the technical limits characterising the Consolidated Financial Statements in XHTML format.

On the basis of the provisions in Art. 19, paragraph 1, of Italian Legislative Decree no. 39/2010 and of what is indicated in Art. 5, paragraph 4, of Regulation (EU) no. 537/2014, in its role of Internal Control and Audit Committee, the Board has verified and monitored the independence of the Independent Auditors.

In this regard, in early 2023 the Company adopted a specific procedure governing assignment to the Independent Auditors, as well as to its network partners, of services other than statutory audit ("**Non-Audit Services**"), governing the methods of actual application of the prior approval procedure of Non-Audit Services assignments to the "main" auditor (EY) and/or the "secondary" auditor of the Group (PricewaterhouseCoopers S.p.A.) by the competent Board of Statutory Auditors.

During the year, the Control Body examined in advance proposals for the assignment of Non-Audit Services submitted to it, checking the compatibility of such assignments with the bans pursuant to Art. 5 of Regulation (EU) no. 537/2014, and the absence of potential risks to the independence of the independent auditors deriving from the provision of such services in the light of provisions in Italian Legislative Decree no. 39/2010 (Art. 10 et seq.) and in the Issuers' Regulation (Art. 149-*bis* et seq.). Based on the outcomes of the investigations, the legal requirements being met and considering that the assignments in question do not represent a risk to the independence of the Independent Auditors, the Board of Statutory Auditors approved the assignments.

The fees agreed for the Independent Auditor services are reported in detail in the Notes to the Financial Statements, to which reference is made.

Therefore, the Control Body attests that, based on a review of the annual statement of independence provided by EY and a detailed analysis carried out with the support of the relevant corporate units and the Independent Auditors themselves, taking into account the nature of the assignments conferred to the latter and/or to companies in its network, no evidence or situations were observed suggesting that there is any risk for the independence of the same or grounds for incompatibility pursuant to the applicable laws and regulations in force.

8. Opinions issued by the Board of Statutory Auditors during the year

During the year, the Board of Statutory Auditors issued the opinions, observations and/or statements required by the laws and regulations in force as well as by internal procedures.

9. Complaints pursuant to Art. 2408 of the Italian Civil Code. Omissions, censurable events or irregularities identified, if any

During 2023, the Board of Statutory Auditors received a request classified by the whistleblower as a complaint pursuant to Art. 2408 of the Italian Civil Code, concerning the interpretation of certain contractual clauses relating to a fire and special events policy stipulated by the Company with a public body.

The Board of Statutory Auditors - though not recognising objective and subjective prerequisites in the report in question for its classification as a complaint pursuant to Art. 2408 of the Italian Civil Code - in any event carried out the in-depth analyses deemed appropriate on the work of the competent company units, from which no critical issue or reprehensible fact emerged, providing formal feedback to this effect to the whistleblower.

The Board of Statutory Auditors did not receive any reports from third parties.

Furthermore, as part of the supervisory activity performed by the Board of Statutory Auditors and based on the information obtained from the Independent Auditors, no omissions and/or censurable events and/or irregularities were observed or, in any case, significant events worth mentioning in this Report.

10. Obligation to draft the Consolidated Financial Statements and report of the Control Body

The Board of Statutory Auditors - given that UnipolSai, an issuer of financial instruments listed on regulated markets, as well as an insurance company, draws up the Consolidated Financial Statements pursuant to Art. 154-*ter* of the Consolidated Law on Finance and IVASS Regulation no. 7 of 13 July 2007 ("**IVASS Regulation 7/2007**"), as amended - reports that it has verified that the obligation to draft the Consolidated Financial Statements was fulfilled by the Board of Directors on 21 March 2023.

The Consolidated Financial Statements - composed of: statement of financial position; income statement and comprehensive income statement; statement of changes in shareholders' equity; statement of cash flows as well as explanatory notes to the financial statements - conform to the international accounting standards (IAS/IFRS) issued by the IASB and endorsed by the European Union, with the relevant interpretations issued by IFRIC, according to the provisions of Regulation (EU) no. 1606/2002, in force at the reporting date. The layout conforms to the provisions of IVASS Regulation no. 7/2007, Title III, relating to the layout of the Consolidated Financial Statements of insurance and reinsurance companies required to adopt international accounting standards. The information requested by CONSOB Communications DEM/6064293 of 28 July 2006 and DEM/11070007 of 5 August 2011 is also provided.

As previously highlighted, the Consolidated Financial Statements at 31 December 2023 of UnipolSai were prepared and published, in compliance with the ESEF Regulation, in the XHTML (Extensible Hypertext Markup Language) format, also marking up some economic information with XBRL (Extensible Business Reporting Language) specifications.

In its Report on the Consolidated Financial Statements, the Independent Auditors expressed an opinion on their compliance with the aforementioned Regulation, without prejudice to the previous reference to certain technical limits characterising the Consolidated Financial Statements in XHTML format. In turn, the Board of Statutory Auditors has verified the fulfilment of the above mentioned obligations in the context of the tasks assigned to it with regard to compliance with the applicable *pro-tempore* laws.

The Consolidated Financial Statements are drawn up on the assumption that the company will continue as a going concern, in application of the rules of accrual accounting, materiality and truthfulness of accounting information, in order to provide a true and fair view of the equity-financial position, economic result and cash flow, in compliance with the principle of the prevalence of the economic substance of transactions over their legal form.

The amendments to the previous international accounting standards concerned the entry into force, with effect from 1 January 2023, of the accounting standard "IFRS 17 - Insurance contracts", and extension of the application of the accounting standard "IFRS 9 - Financial instruments". The "New accounting standards" section of the Notes to the Consolidated Financial Statements contains extensive disclosure of the changes resulting from application of the new accounting standards in terms of restatement and recalculation of the financial statement balances.

At 31 December 2023, the consolidation scope is constituted by the combination of UnipolSai data with those of 61 direct and indirect subsidiaries (pursuant to IFRS 10). Subsidiaries deemed to be too small to be of relevance are excluded from line-by-line consolidation. Associates and subsidiaries considered immaterial are measured using the equity method (in compliance with IAS 28) or stated at their carrying amount. The Consolidated Financial Statements report changes in the consolidation scope during the year. The Consolidated Financial Statements contain exhaustive and detailed information on the operating performance of the Company and the consolidated companies, on the main business sectors of UnipolSai and its subsidiaries (Life and Non-Life business, other businesses), on asset and financial management, pending disputes, significant events after the end of the financial year and the business outlook.

11. Conclusions and indications of any proposal to be presented to the Shareholders' Meeting

The Board of Statutory Auditors reviewed the Company's Financial Statements, which show the management activity carried out during the financial year and the financial and economic position at 31 December 2023. The Financial Statements have been prepared in compliance with the Italian Civil Code and with the specific provisions for the insurance sector. More specifically, they have been drawn up in compliance with the provisions of Title VIII of the Private Insurance Code, of Italian Legislative Decree 173 of 26 May 1997 and ISVAP Regulation no. 22, of 4 April 2008 ("ISVAP Regulation 22/2008") as amended or integrated, implementing the guidelines issued on the subject by the Supervisory Authority. For all matters not explicitly regulated by sector regulations, please refer to the general rules regarding financial statements provided by the Italian Civil Code and the accounting standards issued by the Italian Accounting Standards Setter.

In this regard, note that during 2023 no significant new accounting regulations entered into force for UnipolSai, nor were any voluntary changes made to accounting standards applied previously.

The measurement criteria were adopted on the basis of going concern assumptions, in application of the rules of accrual, materiality and significance of the accounting data.

The Board acknowledges that the financial statements submitted to you for approval comprise the statement of financial position, the income statement and the notes along with their annexes, prepared according to the layout provided for in ISVAP Regulation 22/2008. They are accompanied by the statement of cash flows prepared in free form. They are also accompanied by the Management Report prepared by the Directors.

The review of the Management Report has shown this is consistent with the financial statements data, as also indicated by the Independent Auditors' Report. The Notes to the Financial Statements illustrate the measurement criteria adopted, which are in line with the activity and transactions performed by the Company, and the other information required by law.

The Board verified that the Financial Statements correspond to the events and information it is aware of and has no remarks to make on the subject.

No significant events occurred after year end that could affect the financial statement results.

Based on the information acquired through its supervision during the financial year, the Board of Statutory Auditors did not become aware of transactions that were not in compliance with proper administration rules, decided and implemented in conflict with laws and/or by-laws, that did not fulfil the interests of the Company, in conflict with the resolutions taken by the Shareholders' Meeting, manifestly imprudent or risky, lacking the necessary information in the case of interests of Directors or able to jeopardise the integrity of the company assets.

In view of the above, acknowledging the content of the Independent Auditors' Report and the statements issued by the Chief Executive Officer and the Financial Reporting Officer, the Board of Statutory Auditors knows of no impediment to approval of the financial statements for the year ended 31 December 2023, as presented by the Board of Directors.

With regard to the proposals for the allocation of profit for the year and the distribution of a dividend of €0.165 per share, as formulated by the Board of Directors at the meeting of 21 March 2024 and outlined in the Report to the Shareholders' Meeting convened for 23 April 2024, the Board of Statutory Auditors acknowledges that UnipolSai:

- closed 2023 with a profit of €624m (consolidated net profit of €766m),
- has a high current and forward-looking capital strength, expressing an individual Solvency Ratio at 31 December 2023 of 313% (calculated using the Partial Internal Model),

and consequently the Board of Statutory Auditors does not consider it necessary to express observations with regard to the proposals for the allocation of profit for the year and the distribution of a dividend of ≤ 0.165 per share, as formulated by the Board of Directors at the meeting of 21 March 2024 and outlined in the Report to the ordinary Shareholders' Meeting convened for 23 April 2024, taking into consideration that the requirements are met for a dividend distribution in the amount proposed.

Lastly, we would like to remind you that the mandate of the Board of Statutory Auditors currently in office will expire at the aforementioned ordinary Shareholders' Meeting, having reached the end of its three-year term.

Bologna, 28 March 2024

On behalf of the Board of Statutory Auditors The Chairman Cesare Conti



INDEPENDENT AUDITOR'S REPORT

8



UnipolSai Assicurazioni S.p.A.

Financial statements as at December 31, 2023

Independent auditor's report pursuant to article 14 of Legislative Decree n. 39, dated 27 January 2010, article 10 of Regulation (EU) n. 537/2014 and article 102 of Legislative Decree n. 209, dated 7 September 2005



EY S.p.A. Via Meravigli, 12 20123 Milano Tel: +39 02 722121 Fax: +39 02 722122037 ey.com

Independent auditor's report pursuant to article 14 of Legislative Decree n. 39, dated 27 January 2010, article 10 of Regulation (EU) n. 537/2014 and article 102 of Legislative Decree n. 209, dated 7 September 2005

(Translation from the original Italian text)

To the Shareholders of

UnipolSai Assicurazioni S.p.A.

Report on the Audit of the Financial Statements

Opinion

We have audited the financial statements of UnipolSai Assicurazioni S.p.A. (the Company), which comprise the statement of financial position as at December 31, 2023, the income statement for the year then ended, and the notes to the financial statements, including material accounting policy information.

In our opinion, the financial statements give a true and fair view of the financial position of the Company as at December 31, 2023, and of its financial performance for the year then ended, in accordance with Italian regulations governing financial statements.

Basis for Opinion

We conducted our audit in accordance with International Standards on Auditing (ISA Italia). Our responsibilities under those standards are further described in the *Auditor's Responsibilities for the Audit of the Financial Statements* section of our report.

We are independent of the Company in accordance with the regulations and standards on ethics and independence applicable to audits of financial statements under Italian Laws. We believe that the audit evidence we have obtained is sufficient and appropriate to provide a basis for our opinion.

Key Audit Matters

Key audit matters are those matters that, in our professional judgment, were of most significance in our audit of the financial statements of the current period. These matters were addressed in the context of our audit of the financial statements as a whole, and in forming our opinion thereon, and we do not provide a separate opinion on these matters.

EY'S p.A. Sede Legale: Via Meravigii, 12.–20123 Milano Sede Secondaria: Via Lombardia, 31.–00187 Roma Iscritta ali B.S.O. el Registro della imprese presso la CCIAA di Milano Monza Brianza Lodi Iscritta ali B.S.O. el Registro della imprese presso la CCIAA di Milano Monza Brianza Lodi Codice Riscale e numero di lorzizone 00434000584 - numero R.E.A. di Milano 66159 - P.IVA 00891231003 Iscritta al Registro Revison Legali al n. 70364 Publicha sulla G.U. Suppl. 13. Vi Seris Sectale del 177/2198

A member firm of Ernst & Young Global Limited



We identified the following key audit matters:

Key Audit Matters	Audit Responses
Valuation of unlisted financial investments	

The Company holds Eur 35.788 million of other financial investments in the financial statements as at 31 December 2023, including investments without an active market. For these instruments, in absence of a liquid and active market, the Company adopts valuation methods which aim to maximize the use of observable parameters and to minimize the use of unobservable parameters. These valuation methods require the use of judgment by management when choosing the assumptions to be applied, such as, for example interest rate curves, historical volatilities, credit spreads and inflation curves. For these reasons, we considered this aspect a key audit matter. The financial statements information relating to unlisted financial investments is reported in the notes to the financial statements in "Part A: Measurement criteria" and in "Part B: Information on the Statement of Financial Position and Income Statement", in particular in subsection "2.3 Other financial investments (Item C.III)" under "Section 2 - Investments (Item C)".

The audit response included several procedures, the most relevant of which are outlined below:

- an understanding of management process regarding determination of the fair value and of the related key controls, as well as the testing of these controls;
- comparison of the methodologies and of the parameters used with market practices;
- independent repricing of a sample of investments, in order to test the reasonableness of fair value at the balance sheet date.

We also involved valuation specialists to assist us in performing our audit procedures. Finally, we assessed the adequacy of the disclosures provided in the notes to the financial statements.

Non-life claims provision estimation

The technical provisions of the non-life segment are recorded at 31 December 2023 for an amount equal to Eur 14.625 million, of which Eur 11.377 million represented by claims provision.

In particular, the valuation of the non-life claims provision is a multi-phase estimation process which involves, firstly the analytical estimation of the presumed cost of all the claims outstanding at the end of the year, and secondly the use of statistical and actuarial methods to determine the ultimate cost of the claims provision. Claims provision also include provisions for late reported claims, estimated on the basis of the experience gained from the previous years. The audit response included several procedures, the most relevant of which are outlined below.

 an understanding of estimation process of claims provision designed and of the related key controls, as well as the testing of these controls; these procedures were carried out with reference to the controls over completeness, accuracy and appropriateness of data related to the insurance portfolio used to calculate the claims provision, also taking into account the activities carried out by the actuarial function of the Company and the related results;



The valuation of the non-life claims provision is a well-structured estimation process that requires the use of complex methodologies and calculation models, characterized by a high level of subjectivity when choosing the assumptions, such as the development of future claims. This is further highlighted in long-tail businesses such as the Land Vehicle TPL segment and General TPL segment, that represent more than 68% of total claims provision.

For these reasons, we considered this aspect a key audit matter.

The financial statement information relating to claims provision is disclosed in the notes to the financial statements in "Part A: Measurement criteria" and in "Part B: Information on the Statement of Financial Position and Income Statement" under "Section 10 – Technical provisions (items C.I – Non-Life business)".

- the examination of the appropriateness of the methodologies and the reasonableness of the assumptions used to estimate the non-life claims provision;
 - comparative analysis through the calculation of appropriate indicators observed historically and their correlation with other significant financial statements indicators, as well as the consistency with other financial statements information, the expected values and the results recorded in previous financial years;
- the check that, for each relevant lines of business, the estimated amount of the nonlife claims provision is reasonable, also through independently reperforming of the actuarial calculation, when applicable, and through development of sensitivity analysis.
 We also involved actuarial specialists to assist us

in performing our audit procedures. Further, we assessed the adequacy of the disclosures provided in the notes to the financial statements.

Responsibilities of Directors and Those Charged with Governance for the Financial Statements

The Directors are responsible for the preparation of the financial statements, that give a true and fair view in accordance with Italian regulations governing financial statements, and, within the terms provided by the law, for such internal control as they determine is necessary to enable the preparation of financial statements that are free from material misstatement, whether due to fraud or error. The Directors are responsible for assessing the Company's ability to continue as a going concern and, when preparing the financial statements, for the appropriateness of the going concern assumption, and for appropriate disclosure thereof. The Directors prepare the financial statements on a going concern basis unless they either intend to liquidate the Company or to cease operations, or have no realistic alternative but to do so.

The statutory audit committee ("Collegio Sindacale") is responsible, within the terms provided by the law, for overseeing the Company's financial reporting process.

Auditor's Responsibilities for the Audit of the Financial Statements

Our objectives are to obtain reasonable assurance about whether the financial statements as a whole are free from material misstatement, whether due to fraud or error, and to issue an auditor's report that includes our opinion. Reasonable assurance is a high level of assurance, but is not a guarantee that an audit conducted in accordance with International Standards on Auditing (ISA Italia) will always detect a material misstatement when it exists. Misstatements can arise from fraud or error and are considered material if, individually or in aggregate, they could reasonably be expected to influence the economic decisions of users taken on the basis of these financial statements.



As part of an audit in accordance with International Standards on Auditing (ISA Italia), we have exercised professional judgment and maintained professional skepticism throughout the audit. In addition:

- we have identified and assessed the risks of material misstatement of the financial statements, whether due to fraud or error, designed and performed audit procedures responsive to those risks, and obtained audit evidence that is sufficient and appropriate to provide a basis for our opinion. The risk of not detecting a material misstatement resulting from fraud is higher than for one resulting from error, as fraud may involve collusion, forgery, intentional omissions, misrepresentations, or the override of internal control;
- we have obtained an understanding of internal control relevant to the audit in order to design audit procedures that are appropriate in the circumstances, but not for the purpose of expressing an opinion on the effectiveness of the Company's internal control;
- we have evaluated the appropriateness of accounting policies used and the reasonableness of accounting estimates and related disclosures made by the Directors;
- we have concluded on the appropriateness of Directors' use of the going concern basis of accounting and, based on the audit evidence obtained, whether a material uncertainty exists related to events or conditions that may cast significant doubt on the Company's ability to continue as a going concern. If we conclude that a material uncertainty exists, we are required to draw attention in our auditor's report to the related disclosures in the financial statements or, if such disclosures are inadequate, to consider this matter in forming our opinion. Our conclusions are based on the audit evidence obtained up to the date of our auditor's report. However, future events or conditions may cause the Company to cease to continue as a going concern;
- we have evaluated the overall presentation, structure and content of the financial statements, including the disclosures, and whether the financial statements represent the underlying transactions and events in a manner that achieves fair presentation.

We have communicated with those charged with governance, identified at an appropriate level as required by ISA Italia, regarding, among other matters, the planned scope and timing of the audit and significant audit findings, including any significant deficiencies in internal control that we identify during our audit.

We have provided those charged with governance with a statement that we have complied with the ethical and independence requirements applicable in Italy, and we have communicated with them all matters that may reasonably be thought to bear on our independence, and where applicable, the actions taken to eliminate relevant risks or the safeguard measures applied.

From the matters communicated with those charged with governance, we have determined those matters that were of most significance in the audit of the financial statements of the current period and are therefore the key audit matters. We have described these matters in our auditor's report.

Additional information pursuant to article 10 of Regulation (EU) n. 537/2014

The shareholders of UnipolSai Assicurazioni S.p.A., in the general meeting held on April 17, 2019, engaged us to perform the audits of the financial statements for each of the years ending December 31, 2021 to December 31, 2029.

We declare that we have not provided prohibited non-audit services, referred to article 5, par. 1, of Regulation (EU) n. 537/2014, and that we have remained independent of the Company in conducting the audit.

We confirm that the opinion on the financial statements included in this report is consistent with the content of the additional report to the audit committee (Collegio Sindacale) in their capacity as audit committee, prepared pursuant to article 11 of the Regulation (EU) n. 537/2014.



Report on compliance with other legal and regulatory requirements

Opinion on the compliance with Delegated Regulation (EU) n. 815/2019

The Directors of UnipolSai Assicurazioni S.p.A. are responsible for applying the provisions of the European Commission Delegated Regulations (EU) n.815/2019 for the regulatory technical standards on the specification of a single electronic reporting format (ESEF – European Single Electronic Format) (the "Delegated Regulation") to the financial statements, to be included in the annual financial report. We have performed the procedures under the auditing standard SA Italia n. 700B, in order to express an opinion on the compliance of the financial statements as at December 31, 2023 with the provisions of the Delegated Regulation.

In our opinion, the financial statements as at December 31, 2023 have been prepared in the XHTML format in compliance with the provisions of the Delegated Regulation.

Opinion pursuant to article 14, paragraph 2, subparagraph e), of Legislative Decree n. 39 dated 27 January 2010 and of article 123-bis, paragraph 4, of Legislative Decree n. 58, dated 24 February 1998

The Directors of UnipolSai Assicurazioni S.p.A. are responsible for the preparation of the Report on Operations and of the Report on Corporate Governance and Ownership Structure of UnipolSai Assicurazioni S.p.A. as at December 31, 2023, including their consistency with the related financial statements and their compliance with the applicable laws and regulations.

We have performed the procedures required under audit standard SA Italia n. 720B, in order to express an opinion on the consistency of the Report on Operations and of specific information included in the Report on Corporate Governance and Ownership Structure as provided for by article 123-bis, paragraph 4, of Legislative Decree n. 58, dated 24 February 1998, with the financial statements of UnipolSai Assicurazioni S.p.A. as at December 31, 2023 and on their compliance with the applicable laws and regulations, and in order to assess whether they contain material misstatements. In our opinion, the Report on Operations and the above mentioned specific information included in the Report on Corporate Governance and Ownership Structure are consistent with the financial statements of UnipolSai Assicurazioni S.p.A. as at December 31, 2023 and comply with the applicable laws and regulations.

With reference to the statement required by art. 14, paragraph 2, subparagraph e), of Legislative Decree n. 39, dated 27 January 2010, based on our knowledge and understanding of the entity and its environment obtained through our audit, we have no matters to report.

Opinion pursuant to the article 102, paragraph 2 of Legislative Decree n. 209, dated 7 September 2005 of the non-life segment

In performing the engagement assigned by UnipolSai Assicurazioni S.p.A., we tested, in accordance with article 102, paragraph 2 of Legislative Decree n. 209, dated 7 September 2005, the accounts related to the non-life technical provisions recorded as liabilities in the financial statements of UnipolSai Assicurazioni S.p.A. as at December 31, 2023. The Directors are responsible for establishing sufficient technical provisions in respect of commitments arising from insurance and reinsurance contracts. Based on the procedures performed in accordance with article 102, paragraph 2 of Legislative Decree n. 209, dated 7 September 2005, ISVAP Regulation n. 22, dated 4 April 2008, and the related application guidance included in the explanatory guidance published on the IVASS website on 31 January 2017, the above-mentioned technical provisions, recorded as liabilities in the financial statements of UnipolSai Assicurazioni S.p.A. as at December 31, 2023, are sufficient in conformity with the applicable laws and regulations and generally accepted actuarial principles and practices, which comply with the application rules as per ISVAP Regulation n. 22, dated 4 April 2008.



Opinion pursuant to the article 102, paragraph 2 of Legislative Decree n. 209, dated 7 September 2005 of the life segment

In performing the engagement assigned by UnipolSai Assicurazioni S.p.A., we tested, in accordance with article 102, paragraph 2 of Legislative Decree n. 209, dated 7 September 2005, the accounts related to the life technical provisions recorded as liabilities in the financial statements of UnipolSai Assicurazioni S.p.A. as at December 31, 2023. The Directors are responsible for establishing sufficient technical provisions in respect of commitments arising from insurance and reinsurance contracts. Based on the procedures performed in accordance with article 102, paragraph 2 of Legislative Decree n. 209, dated 7 September 2005, ISVAP Regulation n. 22, dated 4 April 2008, and the related application guidance included in the explanatory guidance published on the IVASS website on 31 January 2017, the above-mentioned technical provisions, recorded as liabilities in the financial statements of UnipolSai Assicurazioni S.p.A. as at December, 31 2023, are sufficient in conformity with the applicable laws and regulations and generally accepted actuarial principles and practices, which comply with the application rules as per ISVAP Regulation n. 22, dated 4 April 2008.

Milan, 28th March 2024

EY S.p.A. Signed by: Paolo Ancona, Auditor

This independent auditor's report has been translated into the English language solely for the convenience of international readers. Accordingly, only the original text in Italian language is authoritative.

UnipolSai Assicurazioni S.p.A.

Registered Office Via Stalingrado, 45 40128 Bologna (Italy) unipolsaiassicurazioni@pec.unipol.it tel. +39 051 5077111 fax +39 051 7096584

> Share capital € 2,031,456,338.00 fully paid-up Bologna Register of Companies Tax No. 00818570012 VAT No. 03740811207 R.E.A. No. 511469

A company subject to management and coordination by Unipol Gruppo S.p.A., entered in Section I of the Insurance and Reinsurance Companies List at No. 1.00006 and a member of the Unipol Insurance Group, entered in the Register of the parent companies – No. 046

> unipolsai.com unipolsai.it



unipolsai.com unipolsai.it

UnipolSai Assicurazioni S.p.A. Registered Office Via Stalingrado, 45 40128 Bologna (Italy)